Effects of Base-Station Spatial Interdependence on Interference Correlation and Network Performance

Juan Wen, Min Sheng, Senior Member, IEEE, Kaibin

Huang, Senior Member, IEEE, Jiandong Li, Senior Member, IEEE

Abstract

The spatial-and-temporal correlation of interference has been well studied in Poisson networks where the interfering base stations (BSs) are independent of each other. However, there exists spatial interdependence including attraction and repulsion among the BSs in practical wireless networks, affecting the interference distribution and hence the network performance. In view of this, by modeling the network as a Poisson clustered process, we quantify the effects of spatial interdependence among BSs on the interference correlation and analytically prove that BS clustering increases the level of interference correlation. In particular, it is shown that the level increases as the attraction between the BSs increases. Furthermore, we study the effects of spatial interdependence among BSs on network performance with a retransmission scheme via considering heterogeneous cellular networks in which small-cell BSs exhibit a clustered topology in practice. It is shown that the interference correlation degrades the network performance and the degradation increases as the attraction between BSs increases. Finally, a correlation-aware retransmission scheme is proposed to improve the network performance by taking advantage of the interference correlation and avoiding the blind retransmissions.

Index Terms

Base-station spatial interdependence, interference correlation, clustered networks, joint success probability, stochastic geometry.

J. Wen is with the ISN State Key Lab, Xidian University, Xi'an, Shaanxi, China and the Department of Electrical and Electronic Engineering, the University of Hong Kong, Hong Kong (Email: juanwen66@gmail.com).

M. Sheng and J. Li are with the ISN State Key Lab, Xidian University, Xi'an, Shaanxi, China (Email: {msheng, jdli}@mail.xidian.edu.cn).

K. Huang is with the Department of Electrical and Electronic Engineering, the University of Hong Kong, Hong Kong (Email: huangkb@eee.hku.hk).

I. INTRODUCTION

Small-cell BSs (SBSs) in heterogeneous cellular networks (HCNs) are deployed based on the spatial distribution of users to improve quality-of-service. To be specific, the SBSs are clustered at hotspots where data traffic is concentrated and the clustering phenomenon is referred to as the *intra-tier dependence*. On the other hand, to avoid causing strong inter-tier interference, SBSs are allocated sufficiently far away from Macro-cell BSs (MBSs) and the resultant repulsion between the SBSs and MBSs is called *inter-tier dependence*. Such spatial interdependence including intra-and inter-tier dependence in HCNs significantly affects the interference correlation and hence the network performance. Nevertheless, these effects have not been quantified in the literature as the analysis is challenging. For mathematical tractability, the BSs in HCNs are commonly modeled as a multi-tier independent Poisson network where the nodes are mutually independent [1], [2]. Although this model provides tractability and useful design insight, it fails to account for the spatial interdependence in BSs. To overcome this drawback, we instead model HCNs using spatial clustered processes to characterize the effects of BS spatial interdependence on interference correlation and network performance.

A. Related Work

Extensive research has been conducted on analyzing the performance of HCNs using the tool of stochastic geometry based on the most popular model of multi-tier independent Poisson network [3], [4]. In this model, the BSs in each tier are distributed as a Poisson point process (PPP) and tiers are independent and have different densities, transmission powers, and requirements on signal-to-interference-plus-noise ratios (SINRs). Such a model is deployed in [1] to investigate the outage probability and average rate for HCNs under a SINR constraint. Similar approaches have been adopted in extensive work on studying the HCN performance under various network operations and designs including cell association [5], resource management [6], [7], traffic offloading [5], [8], D2D communications [9]–[11], energy efficient transmissions [12] and BS cooperation [13]–[15]. Although the PPP models capture the irregular topologies of HCNs, they overlook a key feature of HCN, namely the BS spatial interdependence.

In the area of stochastic geometry, there exists a rich family of spatial point processes which are suitable candidates for modeling the BS spatial interdependence in HCNs [16], [17]. On one hand, Poisson hole process [18], determinantal point process [19], [20], and Ginibre point process [21] feature repulsion between points that can be deployed to model inter-tier BS

repulsion in HCNs. The limited analytical tractability of these point processes results in complex network performance analysis with little simple insight [18-21]. On the other hand, intra-tier SBS clustering in HCNs can be modeled naturally using various tractable cluster point processes, such as the Poisson cluster processes grouping Matern cluster processes (MCP) and Thomas cluster processes [18], [22], [23]. In addition, a HCN model based on the second-order cluster processes (SOCP) captures both the inter-tier and intra-tier interdependence [24]. While the effects of BS clustering on interference distributions have been extensively studied for different types of networks (see e.g., [18]–[24])", there exist few results on its effects on interference correlation (in both the space and time). It is important to note that the two types of results are different with the former concerning interference measured at a single location in plane but the latter relating interference measured at two separate locations or two separate time instants. This work makes contributions by deriving the latter results.

In wireless networks, spatial-and-temporal interference correlation arises the random spatial distribution of interfering BSs and the channel time-variations [25]. Ganti and Haenggi are among the first to quantify the interference correlation in terms of correlation coefficient [26]. It was discovered that such correlation reduces the diversity gain in retransmission and thereby degrades the network performance [27]–[30]. In particular, the performance gain of *hybrid automatic repeat request* is marginalized due to the correlation [31]. The negative effects of interference correlation may be exacerbated by the BS spatial interdependence. This is an important issue due to the popularity of HCNs but has not yet been investigated in prior work.

B. Contributions and Organization

First, we investigate the effects of interferer's interdependence on the interference correlation. Consider interference powers measure at two separate locations in the presence of an interferer field following one of three possible distributions, namely PPP, MCP and SCOP, where the conventional case of PPP serves as a benchmark. To facilitate the summary of results, let ζ_{P} , ζ_{M} , and ζ_{S} denote the (spatial-and-temporal) interference correlation coefficients corresponding to the PPP, MCP and SCOP, respectively. The mean number of points and the cluster radius in the MCP and SOCP models are represented as $\{c_{M}, R_{M}\}$ and $\{c_{S}, R_{S}\}$, respectively. Our key findings are summarized as follows.

1) We derive the interference-correlation coefficients ζ_M and ζ_S , and show that they are greater than ζ_P , given identical densities. This analytically shows that the interferer clustering

increases the level of interference correlation. Furthermore, ζ_{M} and ζ_{S} are equal if the two corresponding models have the same cluster radii and mean numbers of points per cluster ($c_{M} = c_{S}$ and $R_{M} = R_{S}$).

2) It is shown that the correlation coefficient ζ_{M} (or ζ_{S}) is a monotone-increasing function of c_{M} (or c_{S}) and a monotone-decreasing function of R_{M} (or R_{S}). In addition, ζ_{M} and ζ_{S} converge to ζ_{P} as $\frac{c_{M}}{R_{M}^{2}}$ and $\frac{c_{S}}{R_{S}^{2}}$ varnish.

Next, we analyze the effect of BS interdependence on the network performance. To this end, we consider two scenarios of downlink HCNs with different spatial interdependence between BSs, represented by two models where MBSs are distributed as a PPP for both models while SBSs as a MCP in one model, called the *MCP model*, and as a SOCP in the other, called the *SOCP model*. The MCP model captures only the intra-tier (SBSs) interdependence while the SOCP reflects both the intra- and inter-tier interdependence. Moreover, HARQ is used to enhance transmission reliability.

Based on the network models, we derive the numerically integrable expressions and their bounds for the joint success probabilities, defined as the success probability in multiple successive transmissions, for macro-cell users (MUs) and small-cell users (SUs). It is found that the joint success probability for MUs in the SOCP model is larger than that in the MCP model. This suggests that the inter-tier interdependence enhances the MU performance. In addition, it is found that, interference correlation degrades the network performance and the degradation increases as the attraction between the BSs increases. Further, a correlation-aware retransmission scheme is proposed to improve the network performance via taking good advantage of interference correlation and effectively avoiding the blind retransmissions.

The remainder of the paper is organized as follows. The network models and metrics are described in Section II. The interference correlation and HCN performance are analyzed in Section III and IV, respectively. Numerical results are provided in Section V followed by conclusions in Section VI.

II. NETWORK MODELS AND METRICS

The network models and metrics are introduced in this section. The symbols used therein and their meanings are tabulated in Table I.

Symbol	Meaning
Φ_m, Φ_s	Point process of (MBSs, SBSs)
λ_m, λ_s	Density of (MBSs, SBSs)
P_m, P_s	Transmission power of (MBSs, SBSs)
β_m, β_s	SIR threshold of (MBSs, SBSs)
D_m, D_s	Coverage radius of (MBSs, SBSs)
h	Rayleigh fading gain with unit mean
$g(x), \alpha$	Path-loss function, path-loss exponent
$\Phi_{\rm M}, \Phi_{\rm S}$	Point process of SBSs in the (MCP, SOCP) model
$\lambda_{\rm M},\lambda_{\rm S}$	Density of the (MCP Φ_M , SOCP Φ_S)
Φ_{M^o},λ_{M^o}	Parent process for the MCP model, its density
c_{M}, R_{M}	(Mean number of points, average radius) of each cluster in the MCP model
$\Phi_{S^o}, \lambda_{S^o}$	Parent process for the SOCP model, its density
$c_{S'}, R_{S'}$	(Mean number of points, average radius) of the first-order cluster in the SOCP model
c_{S}, R_{S}	(Mean number of points, average radius) of the second-order cluster in the SOCP model

Table I: Summary of Notations

A. Network Models

Consider a downlink HCN consisting of MBSs and SBSs randomly distributed in the horizontal plane. The processes of MBSs and SBSs are denoted as Φ_m with density λ_m and Φ_s with density λ_s , respectively. In order to characterize the intra-tier and inter-tier BS interdependence, the SBSs are modeled as a cluster process distributed either as the MCP Φ_M with density λ_M or as the SOCP Φ_S with density λ_S , which are defined in Appendix A. The corresponding network models are called the MCP and the SOCP models as illustrated in Fig. 1. In the MCP model, the MBSs are distributed as a PPP independent of the SBS process Φ_M , which accounts for only the intra-tier BS interdependence. In contract, both the intra-tier and inter-tier BS interdependence are captured in the SOCP model where the MBSs form the parent points in the SOCP process Φ_S modeling SBSs. In addition, a baseline network model, called the *PPP model*, is constructed by using the PPP Φ_P to model the SBSs instead of Φ_M or Φ_S .

A typical user is called a typical *macro-cell user* (MU), denoted as U_m , or a typical *small-cell user* (SU), denoted as U_s , depending on whether the serving BS is a MBS, X_m , or a SBS, X_s . Due to the intra- and inter-tier interdependence, it is difficult to calculate the exact serving distance distribution between the typical user and its serving BSs [18]. For tractability, we follow

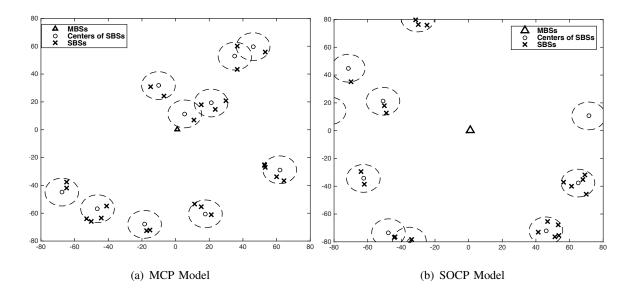


Figure 1: The HCN network model. (a) The MCP model with $\lambda_m = 0.0001$, $\lambda_{M^o} = 0.001$, $c_M = 3$, $R_M = 10$. (b) The SOCP model with $\lambda_m = \lambda_{S^o} = 0.0001$, $c_{S'} = 10$, $R_{S'} = 90$, $c_S = 3$, $R_S = 10$.

[18] in defining the *association region* for a particular MBS (or SBS) as the region in which all the users are associated with the MBS (or SBS) and approximating it as a circular region centered at the serving MBS (or SBS) with radius D_m (or D_s). The MUs and SUs are uniformly distributed in the corresponding association regions and thus the probability density function (PDF) of the serving distance is given as

$$f(r) = \begin{cases} \frac{2r}{D^2}, & r \le D, \\ 0, & \text{otherwise}, \end{cases}$$
(1)

where $D = D_m$ for the typical MU and $D = D_s$ for the typical SU. Though it is based on approximation, the above model does provide a sufficiently accurate description of the stochastic distribution of the distance between a user and its serving BS. The expressions of D_m and D_s for MCP and SOCP models are given in Appendix B.

The commonly used backlogged assumption is made in this paper, i.e., all BSs in the network are active. Note that in practice BS transmissions may be bursty [32], [33] and studying the interference correlation given bursty traffic is an interesting direction for future investigation but outside the scope of this paper. The channel model is described as follows. MBSs and SBSs transmit at fixed power P_m and P_s , respectively. The power received at a user at $U \in \mathbb{R}^2$ in time slot t due to transmission by a BS located at $X \in \mathbb{R}^2$, is given by $Ph_{X,U}(t)g(X-U)^{-\alpha}$, where g(X), for tractability, is the commonly used singular path-loss function $g(X) = |X|^{-\alpha}$, |X| denotes the Euclidean distance from X to the origin, α is the path-loss exponent, P is P_m (or P_s) for MBSs (or SBSs), and $h_{X,U}(t)$ denotes the Rayleigh fading process with unit mean. For tractability, the channel fading is assumed to be temporally and spatially independent, corresponding to the environment with rich scattering and sufficiently high mobility. In practice, channel correlation in time and space may exist but modeling it makes the analysis intractable, which is thus omitted for simplicity. As a result, the interference correlation in the current model arise mostly from the correlation of BS locations. Based on the channel model, the expressions for interference power at a typical user can be obtained as follows. We assume that all BSs transmit in the same frequency band. Consequently, there exists four types of interference: 1) from MBSs to a typical MU with power $I_{mm} = \sum_{X \in \Phi_m \setminus X_m} P_m h_{X,U_m}(t)g(X - U_m)$, 2) from MBSs to a typical SU with power $I_{ms} = \sum_{X \in \Phi_m} P_m h_{X,U_s}(t)g(X - U_s)$, 3) from SBSs to a typical MU with power $I_{sm} = \sum_{X \in \Phi_s} P_s h_{X,U_m}(t)g(X - U_m)$, 4) from SBSs to a typical SU with power $I_{ss} = \sum_{X \in \Phi_s \setminus X_s} P_s h_{X,U_s}(t)g(X - U_s)$. HCNs are usually interference limited and thus noise is assumed to be negligible.

Time is slotted and transmission of a data packet span a single slot. The transmission of a packet is said to be successful if the received SIR at the typical user exceeds a fixed SIR threshold, denoted as β_m for MUs and β_s for SUs. Type-I HARQ is adopted to enhance the transmission reliability. Specifically, if a transmission fails, the BS will retransmit the same packet to its user until the transmission succeeds or the maximum number of transmissions N_{max} is reached.

B. Metrics

The first part of the paper focuses on the effects of BS interdependence (clustering) on interference correlation. It is difficult to derive the correlation coefficient for the aggregate interference from both SBSs (a MCP or SOCP) and MBSs (a PPP), which can also obscure the insight into the clustering effects of the former. Thus, for tractability and to gain simple insight, our analysis focuses on deriving the correlation coefficient for the general scenario of a single interferer field distributed as either the MCP Φ_M or the SOCP Φ_S . Based on its definition, the coefficient is independent of the transmission power of interferers that is thus assumed to be unit without loss of generality. However, in the second part of the paper focusing on network-performance analysis, different transmission powers for SBSs and MBSs are considered. Let I(U, t) denote the interference power measured at the location $U \in \mathbb{R}^2$ in slot t. Then $I(U,t) = \sum_{X \in \Phi} h_X(t)g(X-U)$ where unit-transmission power is assumed without loss of generality. Due to singularity of the function g(X) at the origin, the first and second moments I(U,t) do not exist, which, however, are needed in quantifying the interference correlation. To overcome this difficulty, we follow the technique in [25], [26] by defining $g_{\epsilon}(X) = \frac{1}{\epsilon + |X|^{-\alpha}}$ with $\epsilon > 0$ such that $g(X) = \lim_{\epsilon \to 0} g_{\epsilon}(X)$. Let $I_{\epsilon}(U,t)$ denote I(U,t) but with g(X) replaced by $g_{\epsilon}(X)$. Based on the above notations, the *interference correlation coefficient* that quantifies the interference correlation is denoted as ζ and defined as the normalized covariance of interference power [25], [26]:

$$\zeta(U_1, U_2, t_1, t_2) = \lim_{\epsilon \to 0} \frac{\mathbb{E}[I_{\epsilon}(U_1, t_1), I_{\epsilon}(U_2, t_2)] - \mathbb{E}[I_{\epsilon}(U_1, t_1)]\mathbb{E}[I_{\epsilon}(U_2, t_2)]}{\sqrt{\mathsf{var}(I_{\epsilon}(U_1, t_1))} \cdot \sqrt{\mathsf{var}(I_{\epsilon}(U_2, t_2))}},$$
(2)

where $(U_1, t_1) \neq (U_2, t_2)$. Note that the interference power in the current scenario is only an approximation of that in the HCN due the omission of interference from MBSs and the Palm distribution (namely the conditioning on the given location of the typical user) for tractability.

The second part of the paper focuses on network performance analysis. Given the Type-I HARQ transmission scheme, a suitable performance metric (see e.g., [27]), called *joint success probability* is adopted. It is denoted as $\mathcal{P}^{(n)}$ and defined as the probability that the typical user successfully receives the packets from its serving BS at X within n successive transmissions. Mathematically,

$$\mathcal{P}^{(n)} = \mathbb{P}\left(\mathrm{SIR}(X, t_1) > \beta, \mathrm{SIR}(X, t_2) > \beta, \cdots, \mathrm{SIR}(X, t_n) > \beta\right),\tag{3}$$

where $SIR(X, t_n)$ denotes the SIR received at the typical user in slot n and β is a fixed threshold. Note that the metric can be translated into the *delay-limited throughput* (see e.g., [31]) or *transmission capacity* measuring network spatial throughput (see e.g., [4]).

III. ANALYSIS OF THE INTERFERENCE-CORRELATION COEFFICIENT

In this section, we analyze the interference-correlation coefficient for the scenario where the interferers are distributed as a cluster point process, namely either MCP or SOCP. It is shown that interferer clustering enhances the interference correlation.

To this end, the first and second moments of interference power are derived as shown in the following two lemmas.

Lemma 1. The expectations of the interference power $I_{\epsilon}(U,t)$, called *mean interference*, for both the MCP and SOCP models have an identical expression given as

$$\mathbb{E}[I_{\epsilon}(U,t)] = \mathbb{E}[h]\lambda \int_{\mathbb{R}^2} g_{\epsilon}(X) \mathrm{d}X,\tag{4}$$

where $\lambda = \lambda_{M}$ for the MCP model and $\lambda = \lambda_{S}$ for the SOCP model.

Proof: See Appendix C.

Remark 1 (Comparison with the PPP Model). It is interesting to note that the expression in (4) also holds for the mean interference for the PPP model where λ is then the density of the PPP [26]. In other words, the mean interference is invariant to point clustering.

For ease of notation, define two functions as below, which are used for stating the results in Lemma 3 in the sequel:

$$F(c,R) = \frac{c}{\pi^2 R^4} \int_{\mathbb{R}^2} \int_{\mathbb{R}^2} g(X)g(Y)A_R(|X-Y|) \mathrm{d}X\mathrm{d}Y,$$
(5)

$$A_R(r) = \begin{cases} 2R^2 \arccos\left(\frac{r}{2R}\right) - r\sqrt{R^2 - \frac{r^2}{4}}, & 0 \le r \le 2R, \\ 0, & \text{otherwise,} \end{cases}$$
(6)

where (λ, c, R) is equal to (λ_M, c_M, R_M) and (λ_S, c_S, R_S) for the MCP and SOCP models, respectively. Although the function F(c, R) can not be written in the closed-form expression, it can be numerically calculated with standard numeric software, such as Matlab. Further, the following lemma provides the approximation of F(c, R) for large R in closed-form.

Lemma 2. For large R, F(c, R) is given as

$$F(c,R) = \frac{4c\pi^3}{\alpha^2 R^2} \epsilon^{4-2\alpha/\alpha} (\csc(2\pi/\alpha))^2 + o(1/R^2)$$
(7)

Proof: See Appendix D

Lemma 2 provides a simpler method to approximately calculate the interference correlation coefficient in Theorem 1 for large R. Further, the numerical results show that the approximation of F(c, R) evaluates the interference correlation coefficient well, even in the case of small R.

Lemma 3. The mean product between the interference power $I_{\epsilon}(U_1, t_1)$ and $I_{\epsilon}(U_2, t_2)$ for both the MCP and SOCP models is given by

$$\mathbb{E}[I_{\epsilon}(U_1,t_1),I_{\epsilon}(U_2,t_2)] = \mathbb{E}[h]^2 \lambda \left[\int_{\mathbb{R}^2} g_{\epsilon}(X-U_1)g_{\epsilon}(X-U_2)dX + \lambda \left(\int_{\mathbb{R}^2} g_{\epsilon}(X)dX \right)^2 + F(c,R) \right], \quad (8)$$

and the second moment of interference power is given as

$$\mathbb{E}[I_{\epsilon}^{2}(U,t)] = \mathbb{E}[h^{2}]\lambda \int_{\mathbb{R}^{2}} g_{\epsilon}^{2}(X) \mathrm{d}X + \mathbb{E}[h]^{2}\lambda \left[\lambda \left(\int_{\mathbb{R}^{2}} g_{\epsilon}(X) \mathrm{d}X\right)^{2} + F(c,R)\right],\tag{9}$$

where the function $F(\cdot, \cdot)$ is given in (5).

Proof: See Appendix E.

Remark 2 (Comparison with the PPP Model). Consider the PPP model, the interference mean product and second moment are given as [26]:

$$\mathbb{E}[I_{\epsilon}(U_1, t_1), I_{\epsilon}(U_2, t_2)] = \mathbb{E}[h]^2 \lambda \left[\int_{\mathbb{R}^2} g_{\epsilon}(X - U_1) g_{\epsilon}(X - U_2) \mathrm{d}X + \lambda \left(\int_{\mathbb{R}^2} g_{\epsilon}(X) \mathrm{d}X \right)^2 \right], \quad (10)$$

$$\mathbb{E}[I_{\epsilon}^{2}(U,t)] = \mathbb{E}[h^{2}]\lambda \int_{\mathbb{R}^{2}} g_{\epsilon}^{2}(X) \mathrm{d}X + \mathbb{E}[h]^{2}\lambda \left[\lambda \left(\int_{\mathbb{R}^{2}} g_{\epsilon}(X) \mathrm{d}X\right)^{2}\right].$$
(11)

Comparing these results with those in Lemma 3, both the interference mean product and second moment for the MCP and SOCP models are greater than their counterparts for the PPP model. This shows that the interferer clustering changes the interference distribution and thereby enhances the interference correlation as shown shortly.

Using Lemma 1 and Lemma 3, the interference correlation coefficient is derived by substituting (4), (8) and (9) into (2), yielding the following theorem.

Theorem 1. The spatial-and-temporal interference correlation coefficient for the MCP model, namely ζ_M , and that for the SOCP model, namely ζ_S , can be both written as:

$$\zeta(U_1, U_2, t_1, t_2) = \lim_{\epsilon \to 0} \frac{\int_{\mathbb{R}^2} g_\epsilon(X) g_\epsilon(X - U_1 + U_2) dX + F(c, R)}{\frac{\mathbb{E}[h^2]}{\mathbb{E}[h]^2} \int_{\mathbb{R}^2} g_\epsilon^2(X) dX + F(c, R)},$$
(12)

where (c, R) is equal to (c_M, R_M) and (c_S, R_S) for the MCP and SOCP models, respectively.

Theorem 1 shows that the interference-correlation coefficients for the MCP and SOCP models are identical if their parameters match, namely $(c_M, R_M) = (c_S, R_S)$. Note that these coefficients depend only on the first and second moments of the interference distributions but the networkperformance metric, namely the joint success probability, depends on the higher moments. For this reason, despite the mentioned equivalence in interference correlation, the joint success probabilities for the two models differ as shown in the next section.

 \square

Remark 3 (Comparison with the PPP Model). The interference correlation coefficient in the PPP model is given as [26]

$$\zeta_{\mathsf{P}}(U_1, U_2, t_1, t_2) = \lim_{\epsilon \to 0} \frac{\int_{\mathbb{R}^2} g_\epsilon(X) g_\epsilon(X - U_1 + U_2) \mathrm{d}X}{\frac{\mathbb{E}[h^2]}{\mathbb{E}[h]^2} \int_{\mathbb{R}^2} g_\epsilon^2(X) \mathrm{d}X}.$$
(13)

Comparing (ζ_M, ζ_S) in Theorem 1 with ζ_P , one can observe that the effect of interference clustering on the interference-correlation coefficient is characterized by the function F(c, R) given in (5), which depends on the mean number of points and the radius of each cluster. The mathematical comparison between the interference-correlation coefficients is provided in the following proposition.

Proposition 1. The interference-correlation coefficients for the MCP and SOCP models are greater than that for the PPP model: $\zeta_{M} \geq \zeta_{P}$ and $\zeta_{S} \geq \zeta_{P}$, where the equalities hold when the cluster parameters satisfy F(c, R) = 0.

Proof: See Appendix F.

Proposition 1 shows that BS clustering increases the level of interference temporal correlation. Based on the relation derived in prior work [34], this can result in growing *local delay*, defined the expected number of time slots required for the successful transmission of a packet. Next, the relations between the level of interference correlation and the cluster parameters are specified in the following proposition.

Proposition 2. The interference correlation coefficients ζ_{M} and ζ_{S} are monotone increasing functions of c_{M} and c_{S} , respectively, and monotone decreasing functions of R_{M} and R_{S} , respectively. Furthermore, $\zeta_{M} \rightarrow \zeta_{P}$ as $\frac{c_{M}}{R_{M}^{2}} \rightarrow 0$ and $\zeta_{S} \rightarrow \zeta_{P}$ as $\frac{c_{S}}{R_{S}^{2}} \rightarrow 0$.

Proof: See Appendix G.

Consider the MCP model without loss of generality. Both reducing $R_{\rm M}$ for a fixed $c_{\rm M}$ and increasing $c_{\rm M}$ for a fixed $R_{\rm M}$ increase the interferer density in each cluster and thus the level of clustering, leading to the results in Proposition 2. As $\frac{c_{\rm M}}{R_{\rm M}^2} \rightarrow 0$ and $\frac{c_{\rm S}}{R_{\rm S}^2} \rightarrow 0$, Proposition 2 suggests that the effects of interferer clustering on interference correlation can be neglected since the interference-correlation coefficients for the cluster interferer processes converge to that of the PPP without clustering.

IV. PERFORMANCE OF HCNs WITH CLUSTERED SMALL CELLS

In this section, to investigate the effects of spatial BS interdependence on network performance, we analyze the joint success probabilities for HCNs with clustered SBSs.

A. Joint Success Probability

First, the *conditional* joint success probability is derived in Lemma 4, which is conditioned on the fixed distance between the typical user and the serving BS. To this end, some useful functions are defined as follows. Let $G_{\Phi}[v(X)] \triangleq \mathbb{E} \left(\prod_{X \in \Phi} v(X)\right)$ denotes the *probability generating functional* (PGF) of a general point process Φ where the operator \mathbb{E} is the expectation with respect to the Palm measure of Φ and v with $0 \le v \le 1$ is a bounded measurable function. Let $\mathbb{E}^{!}_{X_{o}}$ denote the expectation operator with respect to the reduced Palm measure of Φ , which is the conditional expectation over $\Phi \setminus \{X_0\}$ given a point $X_o \in \Phi$ being fixed [23]. Using this definition, the conditional PGF of the point process Φ is defined as $G_{\Phi^{!}}(X) \triangleq \mathbb{E}^{!}_{X_{o}} \left(\prod_{X \in \Phi} v(X)\right)$. Based on the above notations and definitions, the conditional joint success probabilities are obtained as shown in the following lemma.

Lemma 4. Consider a HCN allowing retransmissions over n slots. Given the propagation distance r_m for the typical MU and r_s for the typical SU, the conditional joint success probabilities for the MU and SU, denoted as $\mathcal{P}_m^{(n)}(r_m)$ and $\mathcal{P}_s^{(n)}(r_s)$, respectively, are given as:

$$\mathcal{P}_m^{(n)}(r_m) = G_{\Phi_m^!} \left[\left(1 + \frac{\beta_m \widetilde{g}(X, r_m)}{r_m^{-\alpha}} \right)^{-n} \right] G_{\Phi_s} \left[\left(1 + \frac{\beta_m P_s |X|^{-\alpha}}{P_m r_m^{-\alpha}} \right)^{-n} \right], \tag{14}$$

$$\mathcal{P}_{s}^{(n)}(r_{s}) = G_{\Phi_{m}}\left[\left(1 + \frac{\beta_{s}P_{m}|X|^{-\alpha}}{P_{s}r_{s}^{-\alpha}}\right)^{-n}\right]G_{\Phi_{s}^{!}}\left[\left(1 + \frac{\beta_{s}\widetilde{g}(X,r_{s})}{r_{s}^{-\alpha}}\right)^{-n}\right],\tag{15}$$

where the MBS process Φ_m is the PPP Φ_P and the SBS process $\Phi_s = \Phi_M$ in the MCP model and $\Phi_s = \Phi_S$ in the SOCP model, $\tilde{g}(X, r) = |X|^{-\alpha} \mathbb{1}(|X| > r)$.

Proof: See Appendix H.

The expressions for the PGFs and conditional PGFs in Lemma 4 for specific point processes can be found in e.g., [23], [24], [35], and are provided in the following lemma.

Lemma 5. The PGFs and the conditional PGFs for a PPP, MCP and SOCP are given as follows:(PPP) [35]

$$G_{\Phi_{\mathsf{P}}}(v) = G_{\Phi_{\mathsf{P}}^{!}}(v) = \exp\left[-\lambda \int_{\mathbb{R}^{2}} \left(1 - v(X)\right) \mathrm{d}X\right]; \tag{16}$$

• (MCP) [23]

$$G_{\Phi_{\mathsf{M}}}(v) = \exp\left(-\lambda_{\mathsf{M}^o} \int_{\mathbb{R}^2} \left[1 - M\left(\int_{\mathbb{R}^2} v(X+Y) f_{\mathsf{M}}(Y) \mathrm{d}Y\right)\right] \mathrm{d}X\right),\tag{17}$$

$$G_{\Phi_{\mathsf{M}}^{!}}(v) = G_{\Phi_{MCP}}(v) \int_{\mathbb{R}^{2}} M\left(\int_{\mathbb{R}^{2}} v(X+Y) f_{\mathsf{M}}(X) \mathrm{d}X\right) f_{\mathsf{M}}(Y) \mathrm{d}Y,\tag{18}$$

where $M(x) = \exp(-c_{M}(1-x));$

• (SOCP) [24]

$$G_{\Phi_{\mathsf{S}}}(v) = \exp\left[-\lambda_{\mathsf{S}^o} \int_{\mathbb{R}^2} \left\{1 - M_1 \left[\int_{\mathbb{R}^2} M_2 (\int_{\mathbb{R}^2} v(X+Y+Z) f_{\mathsf{S}}(Z) \mathrm{d}Z) f_{\mathsf{S}'}(Y) \mathrm{d}Y\right]\right\} \mathrm{d}X\right],\tag{19}$$

$$G_{\Phi_{S}^{!}}(v) = G_{\Phi_{S}}(v)M_{1}\left[\int_{\mathbb{R}^{2}} M_{2}(\int_{\mathbb{R}^{2}} v(X+Y+Z)f_{S}(Z)dZ)f_{S'}(Y)dY\right]$$

$$\cdot \int_{\mathbb{R}^{2}} M_{2}(\int_{\mathbb{R}^{2}} v(X+Y+Z)f_{S}(Z)dZ)f_{S}(Y)dY.$$
 (20)
where $M_{1}(x) = \exp\left(-c_{S'}(1-x)\right)$ and $M_{2}(x) = \exp\left(-c_{S}(1-x)\right)$,

Last, the joint success probabilities are obtained as the expectations of the conditional probabilities in Lemma 4 with respect to the distribution of the propagation distance of the typical MU/SU. Since the user is uniformly distributed in the coverage area assumed as a disk with radius D, the PDF of the distance is given in (1), where $D = D_m$ if the typical user is a MU or otherwise $D = D_s$. Combining (1) and Lemma 4 leads to the following main result.

Theorem 2. For a HCN allowing retransmissions over n slots, the joint success probabilities for the MU and SU, denoted as $\mathcal{P}_m^{(n)}$ and $\mathcal{P}_s^{(n)}$, respectively, are given as:

$$\mathcal{P}_{m}^{(n)} = \frac{2}{D_{m}^{2}} \int_{0}^{D_{m}} \mathcal{P}_{m}^{(n)}(r) r \mathrm{d}r, \qquad (21)$$

$$\mathcal{P}_{s}^{(n)} = \frac{2}{D_{s}^{2}} \int_{0}^{D_{s}} \mathcal{P}_{s}^{(n)}(r) r \mathrm{d}r,$$
(22)

where $\mathcal{P}_m^{(n)}(r)$ and $\mathcal{P}_s^{(n)}(r)$ are provided in Lemma 4.

Then the specific expressions for the joint success probability corresponding to the MCP and SOCP models can be derived by substituting the results in Lemma 5 into those in Theorem 2. The results have complex expressions with multiple integrals. This reflects the theoretical challenge in characterizing the effects of SBS clustering in practice on the HCN performance. Nevertheless, the results obtained in this section can be leveraged in the next section to yield simple insight.

Remark 4. The joint success probability in the MCP (or the SOCP) model is a monotonedecreasing function of $c_{\rm M}$ (or $c_{\rm S}$). The reason is that increasing the mean number of points per cluster, $c_{\rm M}$ (or $c_{\rm S}$), increases the interference power from the SBSs to MUs but does not change the signal strength. Note that the propagation distance of a data link depends on the coverage radiuses of MBSs which are independent of $c_{\rm M}$ (or $c_{\rm S}$) (see the system model).

Joint success probability provides a basic component for further calculating different practical network performance metrics, such as delay-limited throughput (see [31, Eq. (4)]) and local delay (see [27, Eq. (26)])). Specifically, the metrics are linear functions of joint success probability and the calculation procedure is straightforward and omitted for brevity.

B. Bounds on Joint Success Probabilities

Although the expressions for the joint success probabilities are derived in the preceding subsection, the results have complex expressions. In this sub-section, the probabilities are bounded by their PPP counterparts. The results yield useful insight into the effects on SBS clustering on the network performance.

The method of bounding the joint success probabilities relies on bounds on the PGFs for the MCP and SOCP. Throughout this section, the PGFs are considered as functions of the density, λ , of the corresponding point process Φ while the original argument ν is identical for different point processes (see the PGF definitions in the preceding sub-section). Then the PGF and conditional PGF for the MCP can be bounded by their PPP counterparts as shown in [23]:

$$G_{\Phi_{\mathsf{P}}}\left(\lambda_{\mathsf{M}}\right) \leq G_{\Phi_{\mathsf{M}}}\left(\lambda_{\mathsf{M}}\right) \leq G_{\Phi_{\mathsf{P}}}\left(\frac{\lambda_{\mathsf{M}}}{1+c_{\mathsf{M}}}\right),\tag{23}$$

$$G_{\Phi_{\mathsf{P}}^{!}}\left(\lambda_{\mathsf{M}} + \frac{c_{\mathsf{M}}}{\pi R_{\mathsf{M}}^{2}}\right) \leq G_{\Phi_{\mathsf{M}}^{!}}\left(\lambda_{\mathsf{M}}\right) \leq G_{\Phi_{\mathsf{P}}^{!}}\left(\frac{\lambda_{\mathsf{M}}}{1 + c_{\mathsf{M}}}\right),\tag{24}$$

where the PGF and conditional PGF of the PPP Φ_{P} with density λ are identical and given as

$$G_{\Phi_{\mathsf{P}}}(\lambda) = G_{\Phi_{\mathsf{P}}}(\lambda) = \exp\left(-\lambda \int_{\mathbb{R}^2} \left(1 - v(x)\right) \mathrm{d}x\right).$$
(25)

These results for the MCP are extended to the SOCP as shown in the following lemma.

Lemma 6. The PGF and the conditional PGF for the SOCP Φ_S can be bounded as

$$G_{\Phi_{\mathsf{P}}}(\lambda_{\mathsf{S}}) \le G_{\Phi_{\mathsf{S}}}(\lambda_{\mathsf{S}}) \le G_{\Phi_{\mathsf{P}}}\left(\frac{\lambda_{\mathsf{S}}}{(1+c_{\mathsf{S}'})(1+c_{\mathsf{S}})}\right),\tag{26}$$

$$G_{\Phi_{\mathsf{P}}^{!}}\left(\lambda_{\mathsf{S}} + c_{\mathsf{S}'}c_{\mathsf{S}}\gamma + \frac{c_{\mathsf{S}}}{\pi R_{\mathsf{S}}^{2}}\right) \le G_{\Phi_{\mathsf{S}}^{!}}(\lambda_{\mathsf{S}}) \le G_{\Phi_{\mathsf{P}}^{!}}\left(\frac{\lambda_{\mathsf{S}}}{(1 + c_{\mathsf{S}'})(1 + c_{\mathsf{S}})}\right)$$
(27)

where the constant γ is defined as

$$\gamma = \min\left\{\frac{1 - \exp\left(\frac{-R_{S'}^2}{2\sigma^2}\right)}{\pi R_{S'}^2 + 2\pi\sigma^2 \left(\exp\left(\frac{-R_{S'}^2}{2\sigma^2}\right) - 1\right)}, \frac{1}{\pi R_S^2}\right\},\$$

Proof: See Appendix I.

Next, consider the baseline PPP model. Let $\mathcal{P}_{mP}^{(n)}(\lambda_s)$ and $\mathcal{P}_{sP}^{(n)}(\lambda_s)$ denote the joint success probabilities for the typical MU and SU, respectively, which are functions of the SBS density λ_s . Using Lemma 4, the probabilities conditioned on a propagation distance r for the corresponding typical users can be derived as shown in the following lemma.

Lemma 7. Consider a HCN allowing retransmissions over n slots and having SBSs distributed as PPP. Given the propagation distance r between a typical user and the serving BS, the conditional joint success probabilities for the MU and SU are given as:

$$\mathcal{P}_{m\mathsf{P}}^{(n)}(\lambda_s, r) = \exp\left[-\lambda_m Q_n(\beta_m) r^2\right] \exp\left[-\lambda_s \left(\frac{\beta_m P_s}{P_m}\right)^{\delta} U_n r^2\right],\tag{28}$$

$$\mathcal{P}_{s\mathsf{P}}^{(n)}(\lambda_s, r) = \exp\left[-\lambda_m \left(\frac{\beta_s P_m}{P_s}\right)^{\delta} U_n r^2\right] \exp\left[-\lambda_s Q_n(\beta_s) r^2\right],\tag{29}$$

where the function $Q_n(\beta)$ of a SIR threshold β is given as

$$Q_n(\beta) = \pi \delta \sum_{m=1}^n \binom{n}{m} \frac{(-1)^{m+1} \beta^m}{m-\delta} {}_2F_1(m,m-\delta;m-\delta+1;-\beta),$$
(30)

with $\delta = 2/\alpha$ and the constant

$$U_n = \frac{\pi^2 \delta}{\sin(\pi \delta)} \frac{\Gamma(n+\delta)}{\Gamma(n)\Gamma(1+\delta)}.$$
(31)

By taking expectation with respect to the distance distribution in (1), the joint success probabilities for the PPP model follow from Lemma 7 as shown below.

Lemma 8. Consider a HCN allowing retransmissions over n slots and having SBSs distributed as a PPP. The conditional joint success probabilities for the MUs and SUs are given as:

$$\mathcal{P}_{m\mathsf{P}}^{(n)}(\lambda_s) = D_m^{-2} \left[\lambda_m Q_n(\beta_m) + \lambda_s \left(\frac{\beta_m P_s}{P_m} \right)^{\delta} U_n \right]^{-1},$$
(32)

$$\mathcal{P}_{s\mathsf{P}}^{(n)}(\lambda_s) = D_s^{-2} \left[\lambda_m \left(\frac{\beta_s P_m}{P_s} \right)^{\delta} U_n + \lambda_s Q_n(\beta_s) \right]^{-1}.$$
(33)

Proof: See Appendix J.

Last, using Lemmas 6 to 8, the main results of this sub-section are derived and presented in the following theorem.

Theorem 3. Consider a HCN allowing retransmissions over n slots. The joint success probabilities for the MPC and SOCP models can be bounded by their counterparts for the PPP model as follows:

• For the MCP model,

$$\mathcal{P}_{m\mathsf{P}}^{(n)}(\lambda_{\mathsf{M}}) \le \mathcal{P}_{m\mathsf{M}}^{(n)} \le \mathcal{P}_{m\mathsf{P}}^{(n)}\left(\frac{\lambda_{\mathsf{M}}}{1+c_{\mathsf{M}}}\right).$$
(34)

$$\mathcal{P}_{s\mathsf{P}}^{(n)}(\lambda_{\mathsf{M}} + \frac{c_{\mathsf{M}}}{\pi R_{\mathsf{M}}^2}) \le \mathcal{P}_{s\mathsf{M}}^{(n)} \le \mathcal{P}_{s\mathsf{P}}^{(n)}\left(\frac{\lambda_{\mathsf{M}}}{1 + c_{\mathsf{M}}}\right).$$
(35)

• For the SOCP model,

$$\mathcal{P}_{m\mathsf{P}}^{(n)}(\lambda_{\mathsf{S}}) \le \mathcal{P}_{m\mathsf{M}}^{(n)}(\lambda_{\mathsf{S}}) \le \mathcal{P}_{m\mathsf{S}}^{(n)} \le \mathcal{P}_{m\mathsf{P}}^{(n)}(\frac{\lambda_{\mathsf{S}}}{(1+c_{\mathsf{S}'})(1+c_{\mathsf{S}})}), \qquad (36)$$

$$\mathcal{P}_{s\mathsf{P}}^{(n)}(\lambda_{\mathsf{S}} + c_{\mathsf{S}'}c_{\mathsf{S}}\gamma + \frac{c_{\mathsf{S}}}{\pi R_{\mathsf{S}}^2}) \le \mathcal{P}_{s\mathsf{S}}^{(n)} \le \mathcal{P}_{s\mathsf{P}}^{(n)}(\frac{\lambda_{\mathsf{S}}}{(1 + c_{\mathsf{S}'})(1 + c_{\mathsf{S}})}),\tag{37}$$

where $\mathcal{P}_{m\mathsf{P}}^{(n)}(\lambda)$ and $\mathcal{P}_{s\mathsf{P}}^{(n)}(\lambda)$ for the PPP model are given in Lemma 8.

Proof: See Appendix K.

Theorem 3 shows that the joint success probability for the typical MU is increasing in the order of the PPP, MCP and SCOP models. This suggests that increasing the level of BS interdependence improves the MU's performance.

Remark 5. Theorem 3 mathematically shows that the joint success probability in the MCP model and SOCP model converge to that in the PPP model when the mean number points in each cluster, i.e., c_M , $c_{S'}$, c_S , approximates to 0. This is because, the upper bound and lower bound converge to the joint success probability in the PPP model under the above condition.

It is inferred that, comparing with the case of independent interference, the interference correlation degrades the performance of HCNs with retransmission, and the degradation increases as the attraction between BSs increases. This is because, interference correlation reduces the diversity gain in retransmission (see [27]–[30]) and the interference correlation increases as the attraction between BSs increases (see Proposition 2). Therefore, correlation-aware retransmission scheme is needed to improve the network performance. Based on the observations obtained in this paper, we propose a correlation-aware retransmission scheme as follows.

Remark 6 (Correlation-aware Retransmission Scheme). For each cluster, if most nodes transmit successfully (i.e., success probability is larger than a given threshold) in the current time slot, all nodes in the cluster will transmit in the next time slot to take advantage of the interference (success) correlation. In contrast, if most nodes fail (i.e., success probability is lower than a given threshold), only the successful nodes transmit in the next time slot and the unsuccessful nodes keep silence for a randomly chosen time slots to reduce the interference correlation and avoid the blind retransmission. In particular, if all the transmissions fail in the current time slot, the nodes will be randomly chosen to transmit or not in the next time slot.

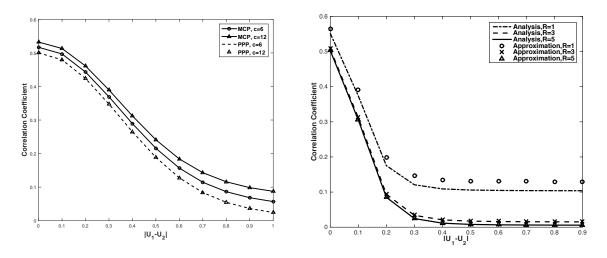
The proposed correlation-aware retransmission scheme takes good advantage of interference correlation when the success probability is high. This is because high success probability and interference correlation means there is a high probability that the transmission will succeed in the next time slot. Furthermore, the proposed scheme effectively avoid the blind retransmission when the success probability is low. The simulation results in the sequel show that the proposed scheme significantly improve the success probability in HCNs.

V. NUMERICAL RESULTS

A. Interference Correlation

In this subsection, the interference-correlation coefficients are evaluated for the PPP, MCP and SOCP models to illustrate their relation and the effects of system parameters. For fair comparison, the parameters are set as follows: $\lambda_{P} = \lambda_{M} = \lambda_{S}$, $c_{M} = c_{S}$, and $R_{M} = R_{S}$. Under the above settings, the interference-correlation coefficients for the MCP model are the same with those for the SOCP model according to Theorem 1. Thus, the results for the SOCP model are omitted.

In Fig. 2, interference-correlation coefficients under different mean number of points in each cluster, c, and the cluster radius, R, are plotted in (a) and (b), respectively. The curves for the MCP model and the PPP model are computed numerically using Theorem 1 and Remark 3, respectively. The approximation of interference correlation coefficient in Fig. 2 (b) is calculated via substituting (7) into (12). According to system model, different c indicates different interferer densities since $\lambda_{\rm P} = \lambda_{\rm M} = \lambda_{\rm M^o} c_{\rm M}$. First of all, It is observed that the interference-correlation coefficients for the MCP model are greater than those for the PPP model. This suggests that BS clustering enlarges the interference correlation, which matches the conclusion in Proposition 1. Furthermore, it is found that the curves of correlation coefficients for the PPP model under



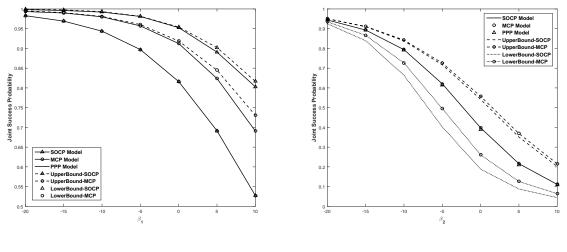
(a) Correlation coefficients for different c, $\epsilon = 0.01$, $R_{\rm M} = 5$. (b) Correlation coefficients for different R, $\epsilon = 0.001$, $c_{\rm M} = 3$.

Figure 2: Interference-correlation coefficient versus the distance $|U_1 - U_2|$. Here, $\alpha = 4$, $P_s = 43$ dBm, $\lambda_{M^o} = 0.1$.

different densities coincide with each other since ζ_{P} is independent of BS density according to (13). In addition, also shown in the figures is that increasing c or decreasing R enlarges the interference correlations for the MCP model due to the increase in the attraction between the interfering BSs. Furthermore, Fig. 2 (b) shows that the approximation of F(c, R), i.e., Lemma 2, evaluates the interference correlation coefficient well, even for the case of small R.

B. Joint Success Probability

Fig. 3 shows the joint success probabilities and their corresponding bounds for MUs and SUs versus SIR threshold. The curves for the joint success probability for MUs and SUs are calculated by Theorem 2 and the corresponding bounds by Theorem 3. First of all, from Fig. 3(a), it is found that the curves of the lower bound of the joint success probability for MUs in the MCP model and SOCP model coincide with the joint success probability for the PPP model with the identical SBS density, which is verified by Theorem 3. Next, it is also observed that the joint success probability for MUs increases in the order of the PPP, MCP, and SOCP models. The reason is that, there is a high probability for SBSs to be allocated at the edge of MBSs in SOCP model leading to a low inter-tier interference. Hence, in order to improve MU performance, it is suggested to deploy the SBSs in the annular region of MBSs. Last, Fig. 3(b) shows that there is little difference in the joint success probabilities for SUs in these three



(a) Joint success probability for MUs

(b) Joint success probability for SUs

Figure 3: Joint success probability versus SIR threshold. Here, $\alpha = 4$, $\lambda_0 = \lambda_m = 7.96 \times 10^{-6} \text{ m}^{-2}$, $\lambda_p = 1.2 \times 10^{-4} \text{m}^{-2}$, $P_m = 39 \text{ dBm}$, $P_s = 13 \text{ dBm}$, $c_1 = 15$, $\sigma = 50$, $c = c_2 = 3$

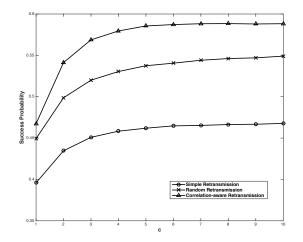


Figure 4: Success probability for different retransmission schemes. Here, $\alpha = 4$, $\lambda_0 = \lambda_m = 7.96 \times 10^{-6} \text{ m}^{-2}$, $\lambda_p = 1.2 \times 10^{-4} \text{m}^{-2}$, $P_m = 39 \text{ dBm}$, $P_s = 13 \text{ dBm}$, $\beta_1 = -2 \text{dB}$, $\beta_2 = -3 \text{dB}$.

models. This is because, given the serving BS, the dominant interfering BSs comes from the same cluster, which is distributed as a PPP in the MCP and SOCP model.

C. Correlation-aware Retransmission Scheme

Fig. 4 compares the performance of HCNs under correlation-aware retransmission scheme proposed in this paper (Remark 6) with the simple and random retransmission schemes. For simple retransmission scheme, all BSs (re)transmit packets at all time slots. For random retransmission scheme [30], all BSs (re)transmit packets with a given probability p. First of all, it is shown that the random retransmission scheme enhances the success probability since it introduces the randomness in transmission and thus reduces the interference correlation [30]. Next, correlation-aware retransmission scheme is observed to achieve higher success probability than the simple and random retransmission schemes since it takes advantage of the interference correlation when the success probability is high and avoid the blind retransmissions otherwise. Further, we observe that the gain increases with the growing c (i.e. mean number of nodes in each cluster). This shows that effectively managing the effects of BS spatial interdependence on interference correlation significantly improve the network performance.

VI. CONCLUSIONS

In this paper, we have studied the effects of BS spatial interdependence on interference correlation and the performance of HCNs with HARQ. While it is known that BS clustering degrades network performance, few results exist on quantifying the effects of the phenomenon on interference correlation and closely related network performance with retransmissions. Our work makes contributions by analyzing such effects, revealing in a simple form how a growing level of clustering increases the interference-correlation coefficient. Specifically, it is shown that the interference-correlation coefficient is a monotone-increasing function of the mean number of nodes for each cluster and monotone-decreasing function of the cluster radius. Furthermore, we have presented a correlation-aware transmission scheme to illustrate how to take advantage of interference correlation and avoid the blind retransmissions for improving network performance.

The used methodology and achieved results in this paper provide the way to quantify the effects of BS spatial interdependence on interference correlation and network performance. This work relies on cluster processes in stochastic geometry and some simplified assumptions to get the tradeoff between the mathematical tractability and practical network deployment. To derive more elaborate insight in practical networks with spatial dependence, further investigations in practical settings are necessary by considering other network deployment, using realistic channel model with correlation, and taking account of finite mobility of users in HCNs. Furthermore, studying the effects of BS interdependence on spatial interference correlation and the network performance under multi-hop transmissions is also an interesting topic.

APPENDIX

A. Cluster Point Processes

Two types of cluster point process, namely MCP and SOCP, are used for constructing the network model in Section II. They are defined as follows.

Let a MCP be denoted as Φ_M with density λ_M . The process consists of a parent point process and a daughter point process forming clusters centered at different parent points. The parent point process is a PPP, denoted as Φ_{M^o} , with the density λ_{M^o} . For a cluster, the daughter points are uniformly distributed in a disk region with the radius R_M and centered at the corresponding parent point. The distance from a typical daughter point to the corresponding parent point has the following probability density function (PDF):

$$f_{\mathsf{M}}(r) = \begin{cases} \frac{1}{\pi R_{\mathsf{M}}^2}, & r \le R_{\mathsf{M}}, \\ 0, & \text{otherwise.} \end{cases}$$
(38)

The number of daughter points in each cluster is a Poisson-distributed random variable with mean c_{M} . Thus, the density of the MCP is $\lambda_{\mathsf{M}} = \lambda_{\mathsf{M}^o} c_{\mathsf{M}}$. Let $\mathcal{N}(X)$ denote a cluster centered at a parent point $X \in \Phi_{\mathsf{M}^o}$. Then the MCP is given as $\Phi_{\mathsf{M}} = \bigcup_{X \in \Phi_{\mathsf{M}^o}} \mathcal{N}(X)$. The distribution of the MCP is illustrated in Fig. 1(a).

Next, let a SOCP be denoted as Φ_S with density λ_S . The process consists of a parent point process, a first-order cluster process, and a daughter point process. The parent point process is a PPP, denoted as Φ_{S^o} , with the density λ_{S^o} . For the first-order cluster, the points are isotropically scattered in a disk region with the radius $R_{S'}$ and centered at the corresponding parent point. The distance from a typical first-order cluster point to the corresponding parent point has the following reverse Gaussian distribution [24]:

$$f_{\mathbf{S}'}(r) = \begin{cases} \frac{\left(1 - \exp\left(\frac{-r^2}{2\sigma^2}\right)\right)}{\pi R_{\mathbf{S}'}^2 + 2\pi\sigma^2 \left(\exp\left(\frac{-R_{\mathbf{S}'}^2}{2\sigma^2}\right) - 1\right)}, & r \le R_{\mathbf{S}'}\\ 0, & \text{otherwise}, \end{cases}$$
(39)

where σ denotes the standard deviation of reverse Gaussian distribution. Furthermore, for the second-order cluster, the daughter points are uniformly distributed in a disk region with the

radius R_S and centered at the corresponding first-order cluster point. The distance from a typical daughter point to the corresponding center (first-order cluster point) has the following PDF:

$$f_{\mathsf{S}}(r) = \begin{cases} \frac{1}{\pi R_{\mathsf{S}}^2}, & r \le R_{\mathsf{S}} \\ 0, & \text{otherwise.} \end{cases}$$
(40)

The number of points in each first-order cluster and second-order cluster are Poisson-distributed random variable with mean $c_{S'}$ and c_S , respectively. Thus, the density of the SOCP is $\lambda_S = \lambda_{S^o}c_{S'}c_S$. Let $\mathcal{N}(X^{[Y]})$ denote a cluster centered at a first-order cluster point $X^{[Y]} \in \Phi_{S'}$ with the parent point $Y \in \Phi_{S^o}$. Then the SOCP is given as $\Phi_s = \bigcup_{X^{[Y]} \in \Phi_{S'}} \bigcup_{Y \in \Phi_{S^o}} \mathcal{N}(X^{[Y]})$. The distribution of the SOCP is illustrated in Fig. 1(b).

B. Radius of the association area for MBSs and SBSs

Consider the MCP model, the average coverage area of each cluster of SBSs or each MBS is $(\lambda_m + \lambda_{M^o})^{-1}$ where λ_m and λ_{M^o} are the densities of the MBSs and the parent process of the SBSs, respectively. Hence the corresponding coverage radius is $D_{mM} = \left[\sqrt{\pi(\lambda_m + \lambda_{M^o})}\right]^{-1}$. Since there are c_M SBSs in each cluster on average, the average coverage area of each SBS is $[c(\lambda_m + \lambda_{M^o})]^{-1}$ and hence the corresponding coverage radius is $D_{sM} = D_{mM}/\sqrt{c_M}$. Next, consider the SOCP model. The average coverage area of each MBS or each cluster of first-order points is $(\lambda_m + c_{S'}\lambda_{S^o})^{-1}$. This results in the average coverage radius being $D_{mS} = \left[\sqrt{\pi(\lambda_m + c_{S'}\lambda_{S^o})}\right]^{-1}$. Since the average number of first-order points in each cluster is $c_{S'}$, the average coverage area of each SBS is $[c_{S'}(\lambda_m + c_{S'}\lambda_{S^o})]$. Furthermore, there are c_S SBSs in each cluster on average area of each SBS is $[c_{Sc} c_{S'}(\lambda_m + c_{S'}\lambda_{S^o})]$ and its coverage radius is $D_{sS} = D_{mS}/\sqrt{c_{S'}c_S}$.

C. Proof of Lemma 1

Here, we only show the main steps for the mean interference in the MCP model and omit those for the SOCP model since they follow the similar steps.

The interference power measured at the location U in time slot t is given as

$$I_{\epsilon}(U,t) = \sum_{X \in \Phi_{\mathsf{M}}} h_{XU}(t) g_{\epsilon}(X-U) = \sum_{Z \in \Phi_{\mathsf{M}^o}} \sum_{X \in \Phi_{\mathsf{M}}^{[Z]}} h_{XU}(t) g_{\epsilon}(X-U),$$

where $\Phi_{\mathsf{M}}^{[Z]}$ denotes the cluster associated with parent point $Z \in \Phi_{\mathsf{M}^o}$.

The mean interference is given by

$$\mathbb{E}[I_{\epsilon}(U,t)] = \mathbb{E}\left[\sum_{Z \in \Phi_{\mathsf{M}^{o}}} \sum_{X \in \Phi_{\mathsf{M}}^{[Z]}} h_{XU}(t)g_{\epsilon}(X-U)\right] \stackrel{(a)}{=} \mathbb{E}[h]\lambda_{\mathsf{M}^{o}} \int_{\mathbb{R}^{2}} \mathbb{E}\left[\sum_{X \in \Phi_{\mathsf{M}}^{[Z]}} g_{\epsilon}(X-U)\right] dZ$$

$$\stackrel{(b)}{=} \mathbb{E}[h]\lambda_{\mathsf{M}^{o}}c_{\mathsf{M}} \int_{\mathbb{R}^{2}} \int_{\mathbb{R}^{2}} g_{\epsilon}(X-U-Z)f_{\mathsf{M}}(X)dXdZ = P_{s}\mathbb{E}[h]\lambda_{\mathsf{M}^{o}}c_{\mathsf{M}} \int_{\mathbb{R}^{2}} g_{\epsilon}(X-U) \int_{\mathbb{R}^{2}} f_{\mathsf{M}}(X+Z)dZdX$$

$$\stackrel{(c)}{=} \mathbb{E}[h]\lambda_{\mathsf{M}^{o}}c_{\mathsf{M}} \int_{\mathbb{R}^{2}} g_{\epsilon}(X)dX, \qquad (41)$$

where (a) and (b) come from Campbell-Mecke Theorem, (c) follows from $\int_{\mathbb{R}^2} f_{\mathsf{M}}(X) \mathrm{d}X = 1$.

D. Proof of Lemma 2

Given R is large, F(c, R) can be approximated as

$$F(c,R) = \frac{c}{\pi^2 R^4} \int_{\mathbb{R}^2} \int_{\mathbb{R}^2} g_{\epsilon}(X) g_{\epsilon}(Y) A_R(|X-Y|) dX dY$$

$$\stackrel{(a)}{=} \frac{c}{\pi R^2} \int_{\mathbb{R}^2} \int_{\mathbb{R}^2} g_{\epsilon}(X) g_{\epsilon}(Y) dX dY + o(1/R^2)$$

$$= \frac{c}{\pi R^2} \left[\int_{\mathbb{R}^2} g_{\epsilon}(X) dX \right]^2 + o(1/R^2) = \frac{c}{\pi R^2} \left[\int_0^{2\pi} \int_0^\infty \frac{r}{r^{\alpha} + \epsilon} dr \right]^2 + o(1/R^2)$$

$$\stackrel{(b)}{=} \frac{4c\pi^3}{\alpha^2 R^2} \epsilon^{4-2\alpha/\alpha} (\csc(2\pi/\alpha))^2 + o(1/R^2)$$
(42)

where (a) comes from the fact that $A_R(|X - Y|) \approx \pi R^2$, for large R and (b) uses the formula $\int_0^\infty \frac{r}{r^{\alpha} + \epsilon} dr = \alpha^{-1} \epsilon^{2-\alpha/\alpha} \pi \csc(2\pi/\alpha)$ given in [36, Eqn. 3.241.4]

E. Proof of Lemma 3

1) MCP model:

$$\mathbb{E}[I_{\epsilon}(U_{1},t_{1}),I_{\epsilon}(U_{2},t_{2})] = \mathbb{E}\left[\sum_{X\in\Phi_{\mathsf{M}}}h_{XU_{1}}(t_{1})g_{\epsilon}(X-U_{1})\sum_{Y\in\Phi_{\mathsf{M}}}h_{YU_{2}}(t_{2})g_{\epsilon}(Y-U_{2})\right]$$
$$= \underbrace{\mathbb{E}\left[\sum_{X\in\Phi_{\mathsf{M}}}h_{XU_{1}}(t_{1})h_{XU_{2}}(t_{2})g_{\epsilon}(X-U_{1})g_{\epsilon}(X-U_{2})\right]}_{\xi_{1}} + \underbrace{\mathbb{E}\left[\sum_{x,y\in\Phi_{\mathsf{M}}}^{X\neq Y}h_{XU_{1}}(t_{1})h_{YU_{2}}(t_{2})g_{\epsilon}(X-U_{1})g_{\epsilon}(Y-U_{2})\right]}_{\xi_{2}}$$
(43)

Next, we calculate ξ_1 and ξ_2 , respectively.

$$\xi_1 = \mathbb{E}[h]^2 \mathbb{E}\left[\sum_{Z \in \Phi_{\mathsf{M}^o}} \sum_{X \in \Phi_{\mathsf{M}}^{[Z]}} g_{\epsilon}(X - U_1) g_{\epsilon}(X - U_2)\right]^{(a)} = \mathbb{E}[h]^2 \lambda_{\mathsf{M}^o} c_{\mathsf{M}} \int_{\mathbb{R}^2} g_{\epsilon}(X - U_1) g_{\epsilon}(X - U_2) \mathrm{d}X,$$
(44)

where (a) comes from Campbell-Mecke Theorem and the fact that $\int_{\mathbb{R}^2} f_{\mathsf{M}}(X) dX = 1$.

$$\xi_{2} = \mathbb{E}[h]^{2} \mathbb{E}\left[\sum_{X,Y\in\Phi_{s}}^{X\neq Y} g_{\epsilon}(X-U_{1})g_{\epsilon}(Y-U_{2})\right] \stackrel{(a)}{=} \mathbb{E}[h]^{2} \int_{\mathbb{R}^{2}} \int_{\mathbb{R}^{2}} g_{\epsilon}(X)g_{\epsilon}(Y)\rho_{\mathsf{M}}^{(2)}(X,Y)\mathrm{d}X\mathrm{d}Y$$
$$\stackrel{(b)}{=} \mathbb{E}[h]^{2} \left(\lambda_{\mathsf{M}^{o}}c_{\mathsf{M}}\right)^{2} \int_{\mathbb{R}^{2}} \int_{\mathbb{R}^{2}} g_{\epsilon}(X)g_{\epsilon}(Y)\mathrm{d}X\mathrm{d}Y + \mathbb{E}[h]^{2}\lambda_{\mathsf{M}^{o}}c_{\mathsf{M}}F(c_{\mathsf{M}},R_{\mathsf{M}}), \tag{45}$$

where (a) follows from that X can be substituted by $X - U_1$ and Y can be substituted by $Y - U_2$ in the integrals, (b) comes from the second moment density of a MCP given by [35, p. 128], $F(\cdot, \cdot)$ is given in (5). Substituting (44) and (45) into (43), we get the mean product of $I_{\epsilon}(U_1, t_1)$ and $I_{\epsilon}(U_2, t_2)$ in Lemma 3.

Based on the results of $\mathbb{E}[I_{\epsilon}(U_1, t_1), I_{\epsilon}(U_2, t_2)]$, the second moment of interference is given by

$$\mathbb{E}[I_{\epsilon}^{2}(U,t)] = \mathbb{E}\left[\sum_{X \in \Phi_{\mathsf{M}}} h_{XU}(t)g_{\epsilon}(X-U)\sum_{Y \in \Phi_{\mathsf{M}}} h_{YU}(t)g_{\epsilon}(Y-U)\right]$$

$$= \mathbb{E}\left[\sum_{X \in \Phi_{\mathsf{M}}} h_{XU}^{2}(t)g_{\epsilon}^{2}(X-U)\right] + \mathbb{E}\left[\sum_{X,Y \in \Phi_{\mathsf{M}}}^{X \neq Y} h_{XU}(t)h_{YU}(t)g_{\epsilon}(X-U)g_{\epsilon}(Y-U)\right]$$

$$= \mathbb{E}[h^{2}]\lambda_{\mathsf{M}^{o}}c_{\mathsf{M}}\int_{\mathbb{R}^{2}} g_{\epsilon}^{2}(X)dX + \mathbb{E}[h]^{2}\lambda_{\mathsf{M}^{o}}c_{\mathsf{M}}\left[\lambda_{\mathsf{M}^{o}}c_{\mathsf{M}}\int_{\mathbb{R}^{2}} \int_{\mathbb{R}^{2}} g_{\epsilon}(X)g_{\epsilon}(Y)dXdY + F(c_{\mathsf{M}}, R_{\mathsf{M}})\right] \quad (46)$$

2) SOCP model:

Following the similar steps, we derive the $\mathbb{E}[I_{\epsilon}(U_1, t_1), I_{\epsilon}(U_2, t_2)]$ and $\mathbb{E}[I_{\epsilon}^2(U, t)]$ in the SOCP model as:

$$\mathbb{E}[I_{\epsilon}(U_1,t_1),I_{\epsilon}(U_2,t_2)] = \mathbb{E}[h]^2 \lambda_{\mathsf{S}} \int_{\mathbb{R}^2} g_{\epsilon}(X-U_1)g_{\epsilon}(X-U_2) \mathrm{d}X + \mathbb{E}[h]^2 \int_{\mathbb{R}^2} \int_{\mathbb{R}^2} g_{\epsilon}(X)g_{\epsilon}(Y)\rho_{\mathsf{S}}^{(2)}(X,Y) \mathrm{d}X \mathrm{d}Y$$

$$\tag{47}$$

$$\mathbb{E}[I_{\epsilon}^{2}(U,t)] = \mathbb{E}[h]^{2}\lambda_{\mathsf{S}} \int_{\mathbb{R}^{2}} g_{\epsilon}^{2}(X) \mathrm{d}X + \mathbb{E}[h]^{2} \int_{\mathbb{R}^{2}} \int_{\mathbb{R}^{2}} g_{\epsilon}(X) g_{\epsilon}(Y) \rho_{\mathsf{S}}^{(2)}(X,Y) \mathrm{d}X \mathrm{d}Y$$
(48)

where $\rho_{\rm S}^{(2)}$ denotes the second moment density of the SOCP.

The key of calculating (47) and (48) is to derive $\rho_{S}^{(2)}$. According to [35, pp127], the second moment density of SOCP is expressed as

$$\rho_{\mathsf{S}}^{(2)}(X,Y) = \lambda_{\mathsf{S}}^{2} + \underbrace{\mathbb{E}\left[\sum_{Z_{0} \in \Phi_{\mathsf{S}^{o}}} \sum_{Z_{1} \in \Phi_{\mathsf{S}^{o}}^{[Z_{0}]}} \rho(X,Y \mid Z_{0},Z_{1})\right]}_{\rho_{\mathsf{S}}'},\tag{49}$$

where $\rho(X, Y \mid Z_0, Z_1)$ denotes the conditional second moment density given the parent point $Z_0 \in \Phi_{S^o}$ and the first cluster point $Z_1 \in \Phi_{S'}^{[z_0]}$.

Next, we calculate ρ'_{S} to derive $\rho^{(2)}_{S}(X,Y)$.

$$\rho_{\mathsf{S}}^{\prime} \stackrel{(a)}{=} \mathbb{E} \left[\sum_{Z_{0} \in \Phi_{\mathsf{S}^{o}}} \sum_{Z_{1} \in \Phi_{\mathsf{S}^{\prime}}^{|Z_{0}|}} c_{\mathsf{S}} f_{\mathsf{S}}(X - Z_{1} - Z_{0}) c_{\mathsf{S}} f_{\mathsf{S}}(Y - Z_{1} - Z_{0}) \right] \\
\stackrel{(b)}{=} \lambda_{\mathsf{S}^{o}} c_{\mathsf{S}^{\prime}} c_{\mathsf{S}}^{2} \int_{\mathbb{R}^{2}} \int_{\mathbb{R}^{2}} f_{\mathsf{S}^{\prime}}(Z_{1}) f_{\mathsf{S}}(X - Z_{1} - Z_{0}) f_{\mathsf{S}}(Y - Z_{1} - Z_{0}) dZ_{0} dZ_{1} \\
\stackrel{(c)}{=} \lambda_{\mathsf{S}^{o}} c_{\mathsf{S}^{\prime}} c_{\mathsf{S}}^{2} (f_{\mathsf{S}} \star f_{\mathsf{S}}) (X - Y) \int_{\mathbb{R}^{2}} f_{\mathsf{S}^{\prime}}(Z_{1}) dZ_{1} \\
\stackrel{(d)}{=} \lambda_{\mathsf{S}^{o}} c_{\mathsf{S}^{\prime}} c_{\mathsf{S}}^{2} (f_{\mathsf{S}} \star f_{\mathsf{S}}) (X - Y) \\
\stackrel{(e)}{=} \lambda_{\mathsf{S}^{o}} c_{\mathsf{S}^{\prime}} c_{\mathsf{S}}^{2} \cdot \frac{A_{R_{\mathsf{S}}}(|X - Y|)}{\pi^{2} R_{\mathsf{S}}^{4}},$$
(50)

where (a) follows from the independence of the points in the same cluster, (b) comes from Campbell-Mecke Theorem, (c) comes from the definition of convolution \star , (d) follows from the fact that $\int_{\mathbb{R}^2} f_{S'}(Z_1) dZ_1 = 1$, (e) comes from the calculation of $(f_S \star f_S) (X - Y)$ which is given in [35] and $A_{R_S}(r) = 2R_S^2 \arccos\left(\frac{r}{2R_S}\right) - r\sqrt{R_S^2 - \frac{r^2}{4}}$, $0 \le r \le 2R_S$.

Last, the mean product (or the second moment) of the interference power are derived by substituting (49) and (50) into (47) (or (48)).

F. Proof of Proposition 1

To notational simplicity, let $\theta = \int_{\mathbb{R}^2} g(X)g(X - ||U_1 - U_2||) dX > 0$, and $\theta' = \frac{\mathbb{E}[h^2]}{\mathbb{E}[h]^2} \int_{\mathbb{R}^2} g^2(X) dX > 0$. Hence, ζ_{P} is expressed as $\zeta_{\mathsf{P}} = \frac{\theta}{\theta'}$, and both ζ_{M} and ζ_{S} can be written as $\zeta = \frac{\theta + F(c,R)}{\theta' + F(c,R)}$, where $(c, R) = (c_{\mathsf{M}}, R_{\mathsf{M}})$ for ζ_{M} and $(c, R) = (c_{\mathsf{S}}, R_{\mathsf{S}})$ for ζ_{S} .

Next, we show that $\zeta \geq \zeta_{\mathsf{P}}$.

$$\zeta - \zeta_{\mathsf{P}} = \frac{\theta + F(c, R)}{\theta' + F(c, R)} - \frac{\theta}{\theta'} = \frac{(\theta' - \theta)F(c, R)}{\theta'(\theta' + F(c, R))} \stackrel{(a)}{\ge} 0,$$
(51)

where (a) comes from the fact that $F(c, R) \ge 0$ and $\theta' - \theta > 0$ since $0 < \zeta_{\mathsf{P}} = \frac{\theta}{\theta'} < 1$ [26]. The equality of (51) holds when F(c, R) = 0.

G. Proof of Proposition 2

Proposition 2 is proved by the following two steps. First, we show that ζ is a monotoneincreasing function of $F(\cdot, \cdot)$. To this end, we take the derivative of ζ with respect to $F(\cdot, \cdot)$ and get that $\zeta' = \frac{\theta'-\theta}{(\theta'+\theta)^2} > 0$. Therefore, ζ increases with the increase in $F(\cdot, \cdot)$. Next, the function F(c, R) is proved to be a monotone-increasing function of c and monotonedecreasing function of R. Recall that $F(c, R) = \frac{c}{\pi^2 R^4} \int_{\mathbb{R}^2} \int_{\mathbb{R}^2} g(X)g(Y)A_R(|X - Y|)dXdY$, where $A_R(r) = 2R^2 \arccos\left(\frac{r}{2R}\right) - r\sqrt{R^2 - \frac{r^2}{4}}, \ 0 \le r \le 2R$, and 0 for r > 2R. From the expression of F, we get that $F(c, R) \propto c$ and F(c, R) changes on the order of $k(\frac{1}{R}) \cdot \frac{1}{R^2}$, where $k(\frac{1}{R}) \in (0, \pi)$.

In particular, $F(c, R) \to 0$, if $\frac{c}{\pi^2 R^2} \to 0$. According to Proposition 1, $\zeta \to \zeta_P$, if $\frac{c}{\pi^2 R^2} \to 0$.

H. Proof of Lemma 4

According to the definition of the joint success probability, we have

$$\begin{aligned} \mathcal{P}_{m}^{(n)}(r_{m}) \\ &= \mathbb{P}\left(\frac{P_{m}h_{X_{m}}(t_{1})r_{m}^{-\alpha}}{I_{mm}(t_{1})+I_{sm}(t_{1})} > \beta_{m}, \cdots, \frac{P_{m}h_{X_{m}}(t_{n})r_{m}^{-\alpha}}{I_{mm}(t_{n})+I_{sm}(t_{n})} > \beta_{m}\right) \\ &= \mathbb{P}\left(h_{X_{m}}(t_{1}) > \frac{\beta_{m}(I_{mm}(t_{1})+I_{sm}(t_{1}))}{P_{m}r_{m}^{-\alpha}}, \cdots, h_{X_{m}}(t_{n}) > \frac{\beta_{m}(I_{mm}(t_{n})+I_{sm}(t_{n}))}{P_{m}r_{m}^{-\alpha}}\right) \\ &\stackrel{(a)}{=} \mathbb{E}\left(\exp\left[\frac{-\beta_{m}(I_{mm}(t_{1})+I_{sm}(t_{1}))}{P_{m}r_{m}^{-\alpha}}\right] \times \cdots \times \exp\left[\frac{-\beta_{m}(I_{mm}(t_{n})+I_{sm}(t_{n}))}{P_{m}r_{m}^{-\alpha}}\right]\right) \\ &\stackrel{(b)}{=} \mathbb{E}_{\Phi_{m}\Phi_{s}}\left\{\prod_{X\in\Phi_{m}X\neq X_{m}} \mathbb{E}_{h}\left[\exp\left(\frac{-\beta_{m}\widetilde{g}(X,r_{m})}{r_{m}^{-\alpha}}\sum_{i=1}^{n}h_{X}(t_{i})\right)\right]\prod_{Y\in\Phi_{s}} \mathbb{E}_{h}\left[\exp\left(\frac{-\beta_{m}P_{s}|Y|^{-\alpha}}{P_{m}r_{m}^{-\alpha}}\sum_{i=1}^{n}h_{Y}(t_{i})\right)\right]\right\} \\ &\stackrel{(c)}{=} \mathbb{E}_{\Phi_{m}}\left\{\prod_{X\in\Phi_{m},X\neq X_{m}} \mathbb{E}_{h}\left[\exp\left(\frac{-\beta_{m}\widetilde{g}(X,r_{m})}{r_{m}^{-\alpha}}\sum_{i=1}^{n}h_{Y}(t_{i})\right)\right]\right\} \\ &\times \mathbb{E}_{\Phi_{s}}\left\{\prod_{Y\in\Phi_{s}} \mathbb{E}_{h}\left[\exp\left(\frac{-\beta_{m}P_{s}|Y|^{-\alpha}}{P_{m}r_{m}^{-\alpha}}\sum_{i=1}^{n}h_{Y}(t_{i})\right)\right]\right\} \\ &\stackrel{(d)}{=} \mathbb{E}_{\Phi_{m}}\left[\prod_{X\in\Phi_{m},X\neq X_{m}}\left(1+\frac{\beta_{m}\widetilde{g}(X,r_{m})}{r_{m}^{-\alpha}}\right)^{-n}\right] \times \mathbb{E}_{\Phi_{s}}\left[\prod_{Y\in\Phi_{s}}\left(1+\frac{\beta_{m}P_{s}|Y|^{-\alpha}}{P_{m}r_{m}^{-\alpha}}\right)^{-n}\right] \\ &\stackrel{(e)}{=} G_{\Phi_{m}^{i}}\left[\left(1+\frac{\beta_{m}\widetilde{g}(X,r_{m})}{r_{m}^{-\alpha}}\right)^{-n}\right]G_{\Phi_{s}}\left[\left(1+\frac{\beta_{m}P_{s}|Y|^{-\alpha}}{P_{m}r_{m}^{-\alpha}}\right)^{-n}\right], \tag{52}$$

where (a) comes from the independence of Rayleigh fading channels, (b) follows from the expression of I_{mm} and I_{sm} and $\tilde{g}(X, r_m) = |X|^{-\alpha} \mathbb{1}(|X| > r_m)$, (c) comes from the fact that $\mathbb{E}_{\Phi_m,\Phi_s}[A(\Phi_m)B(\Phi_s)] = \mathbb{E}_{\Phi_m} \{\mathbb{E}_{\Phi_s}[A(\Phi_m)B(\Phi_s)]\} = \mathbb{E}_{\Phi_m} [A(\Phi_m)] \mathbb{E}_{\Phi_s}[B(\Phi_s)], (d)$ follows from the independence of Rayleigh fading channels, (e) comes from the definition of the PGF of point processes.

Similarly, we get the joint success probability for the typical SU as shown in Lemma 1.

I. Proof of Lemma 6

1) The lower bound of $G_{\Phi_{\mathsf{S}}}(\lambda_{\mathsf{S}})$:

According to (19), the PGF of SOCP is expressed as

$$\begin{aligned} G_{\Phi_{\mathsf{S}}}(\lambda_{\mathsf{S}}) &= \exp\left\{-\lambda_{\mathsf{S}^o} \int_{\mathbb{R}^2} \left[1 - M_1\left(\underbrace{\int_{\mathbb{R}^2} M_2(\int_{\mathbb{R}^2} v(X+Y+Z)f_{\mathsf{S}}(Z)\mathrm{d}Z)f_{\mathsf{S}'}(Y)\mathrm{d}Y}_{T_0}\right)\right]\mathrm{d}X\right\} \\ &= \exp\left\{-\lambda_{\mathsf{S}^o} \int_{\mathbb{R}^2} \left[1 - \exp\left(-c_{\mathsf{S}'}\left(1-T_0\right)\right)\right]\mathrm{d}X\right\} \\ &\stackrel{(a)}{\geq} \exp\left[-\lambda_{\mathsf{S}^o} \int_{\mathbb{R}^2} c_{\mathsf{S}'}\left(1-T_0\right)\mathrm{d}X\right] \\ &\stackrel{(b)}{=} \exp\left\{-\lambda_{\mathsf{S}^o} c_{\mathsf{S}'} \int_{\mathbb{R}^2} \left[1 - M_2(\int_{\mathbb{R}^2} v(J+Z)f_{\mathsf{S}}(Z)\mathrm{d}Z)\right] \cdot \int_{\mathbb{R}^2} f_{\mathsf{S}'}(J-X)\mathrm{d}x \cdot \mathrm{d}J\right\} \\ &\stackrel{(c)}{=} G_{\Phi_{\mathsf{M}}}(\lambda_{\mathsf{S}}), \end{aligned}$$
(53)

where (a) follows from the fact that $1 - \exp(-\theta x) \le \theta x$, $\theta \ge 0$, (b) comes from the change of variables J = X + Y and interchanging integrals, (c) follows from the fact that $\int_{\mathbb{R}^2} f_{S'}(J - X) dX = 1$ and the expression of the PGF of MCP.

According to (23), we have

$$G_{\Phi_{\mathsf{S}}}(\lambda_{\mathsf{S}}) \ge G_{\Phi_{\mathsf{M}}}(\lambda_{\mathsf{S}}) \ge G_{\Phi_{\mathsf{P}}}(\lambda_{\mathsf{S}}).$$
(54)

2) The upper bound of $G_{\Phi_{S}}(\lambda_{S})$:

$$G_{\Phi_{\mathsf{S}}}(\lambda_{\mathsf{S}}) = \exp\left\{-\lambda_{\mathsf{S}^o} \int_{\mathbb{R}^2} \left[1 - \exp\left(-c_{\mathsf{S}'}\left(1 - T_0\right)\right)\right] \mathrm{d}X\right\}$$

$$\stackrel{(a)}{\leq} \exp\left[-\lambda_{\mathsf{S}^o} \int_{\mathbb{R}^2} \frac{c_{\mathsf{S}'}\left(1 - T_0\right)}{1 + c_{\mathsf{S}'}\left(1 - T_0\right)} \mathrm{d}X\right]$$

$$\stackrel{(b)}{\leq} \exp\left\{\frac{-\lambda_{\mathsf{S}^o}c_{\mathsf{S}'}}{1 + c_{\mathsf{S}'}} \int_{\mathbb{R}^2} \left(1 - T_0\right) \mathrm{d}X\right\}$$

$$\stackrel{(c)}{=} \exp\left\{\frac{-\lambda_{\mathsf{S}^o}c_{\mathsf{S}'}}{1 + c_{\mathsf{S}'}} \int_{\mathbb{R}^2} \int_{\mathbb{R}^2} \left[1 - \exp(-c_{\mathsf{S}}T')\right] f_{\mathsf{S}'}(Y) \mathrm{d}Y \mathrm{d}X\right\}$$

$$\stackrel{(d)}{\leq} \exp\left\{\frac{-\lambda_{\mathsf{S}^o}c_{\mathsf{S}'}c_{\mathsf{S}}}{\left(1 + c_{\mathsf{S}'}\right)\left(1 + c_{\mathsf{S}}\right)} \int_{\mathbb{R}^2} \int_{\mathbb{R}^2} \int_{\mathbb{R}^2} \left(1 - v(X + Y + Z)\right) f_{\mathsf{S}}(Z) \mathrm{d}Z \cdot f_{\mathsf{S}'}(Y) \mathrm{d}Y \mathrm{d}X\right\}$$

$$\stackrel{(e)}{=} \exp\left[\frac{-\lambda_{\mathsf{S}^o}c_{\mathsf{S}'}c_{\mathsf{S}}}{\left(1 + c_{\mathsf{S}'}\right)\left(1 + c_{\mathsf{S}}\right)} \int_{\mathbb{R}^2} \left(1 - v(X)\right) \mathrm{d}X\right]$$

$$= G_{\Phi_{\mathsf{P}}}\left(\frac{\lambda_{\mathsf{S}}}{\left(1 + c_{\mathsf{S}'}\right)\left(1 + c_{\mathsf{S}}\right)}\right), \qquad (55)$$

where (a) comes from the fact that $\exp(-\theta x) \leq (1+\theta x)^{-1}$, (b) follows from the fact that $T_0 = \int_{\mathbb{R}^2} M_2(\int_{\mathbb{R}^2} v(X+Y+Z)f_{\mathsf{S}}(Z)\mathrm{d}Z)f_{\mathsf{S}'}(Y)\mathrm{d}Y \geq 0$ (because $M_2(\int_{\mathbb{R}^2} v(X+Y+Z)f_{\mathsf{S}}(Z)\mathrm{d}Z) > 0$ and $f_{\mathsf{S}'}(Y) \geq 0$), (c) comes from $T' = \int_{\mathbb{R}^2} (1-v(X+Y+Z))f_{\mathsf{S}}(Z)\mathrm{d}Z$, (d) follows from the fact that $\exp(-\theta x) \leq (1+\theta x)^{-1}$ and $0 \leq \theta \leq 1$, (e) comes from the change of variables, interchanging integrals, and the fact that $\int_{\mathbb{R}^2} f_{\mathsf{S}}(X)\mathrm{d}X = \int_{\mathbb{R}^2} f_{\mathsf{S}'}(X)\mathrm{d}X = 1$.

3) The lower bound of $G_{\Phi_{\mathsf{S}}^!}(\lambda_{\mathsf{S}})$:

According to (20), the conditional PGF of the SOCP is

$$G_{\Phi_{\mathsf{S}}^{!}}(\lambda_{\mathsf{S}}) = G_{\Phi_{\mathsf{S}}}(\lambda_{\mathsf{S}}) \underbrace{M_{1}\left[\int_{\mathbb{R}^{2}} M_{2}(\int_{\mathbb{R}^{2}} v(X+Y+Z)f_{\mathsf{S}}(Z)\mathrm{d}Z)f_{\mathsf{S}'}(Y)\mathrm{d}Y\right]}_{T_{1}}$$

$$\cdot \underbrace{\int_{\mathbb{R}^{2}} M_{2}(\int_{\mathbb{R}^{2}} v(X+Y+Z)f_{\mathsf{S}}(Z)\mathrm{d}Z)f_{\mathsf{S}}(Y)\mathrm{d}Y}_{T_{2}}.$$
(56)

Thus, the lower bound of $G_{\Phi_{S}^{!}}(\lambda_{S})$ is derived by bounding the following three terms, called $G_{\Phi_{S}}(\lambda_{S})$, T_{1} , and T_{2} .

First, the lower bound of $G_{\Phi_{S}}(\lambda_{S})$ is given in (54).

Next, the lower bound of T_1 is calculated as follows:

$$T_{1} = \exp\left\{-c_{\mathsf{S}'} \int_{\mathbb{R}^{2}} \left[1 - \exp\left(-c_{\mathsf{S}} \int_{\mathbb{R}^{2}} \left(1 - v(X + Y + Z)\right) f_{\mathsf{S}}(Z) \mathrm{d}Z\right)\right] f_{\mathsf{S}'}(Y) \mathrm{d}Y\right\}$$

$$\stackrel{(a)}{\geq} \exp\left\{-c_{\mathsf{S}'} c_{\mathsf{S}} \int_{\mathbb{R}^{2}} (1 - v(J)) f_{\mathsf{S}}(J - Y - X) f_{\mathsf{S}'}(Y) \mathrm{d}Y \mathrm{d}J\right\}$$

$$\stackrel{(b)}{=} \exp\left[-c_{\mathsf{S}'} c_{\mathsf{S}} \int_{\mathbb{R}^{2}} (1 - v(J)) f_{\mathsf{S}} \star f_{\mathsf{S}'}(J - X) \mathrm{d}J\right]$$

$$\stackrel{(c)}{\geq} \exp\left[-c_{\mathsf{S}'} c_{\mathsf{S}} \widehat{f_{\mathsf{S}}} \star \widehat{f_{\mathsf{S}'}} \int_{\mathbb{R}^{2}} (1 - v(J)) \mathrm{d}J\right],$$
(57)

where (a) comes from the fact that $1 - \exp(-\theta x) \le \theta x$, $\theta \ge 0$ and the change of variables J = X + Y + Z, (b) follows from the definition of convolution $f_{\mathsf{S}} \star f_{\mathsf{S}'}$, (c) comes from $\widehat{f_{\mathsf{S}} \star f_{\mathsf{S}'}} = \sup_{X \in \mathbb{R}^2} (f_{\mathsf{S}} \star f_{\mathsf{S}'})(X)$.

Based on Young's inequality in [37]
$$(\|f \star g\|_r \le \|f\|_p \|g\|_q, \text{ where } 1/p + 1/q = 1/r + 1), \text{ we have}$$

 $\widehat{f_{\mathsf{S}} \star f_{\mathsf{S}'}} \le \min\{\|f_{\mathsf{S}'}\|_\infty \|f_{\mathsf{S}}\|_1, \|f_{\mathsf{S}'}\|_1 \|f_{\mathsf{S}}\|_\infty\} = \min\left\{\frac{1 - \exp\left(\frac{-R_{\mathsf{S}'}^2}{2\sigma^2}\right)}{\pi R_{\mathsf{S}'}^2 + 2\pi\sigma^2\left(\exp\left(\frac{-R_{\mathsf{S}'}^2}{2\sigma^2}\right) - 1\right)}, \frac{1}{\pi R_{\mathsf{S}}^2}\right\}.$

Hence, we have

$$T_1 \ge \exp\left[-c_{\mathbf{S}'}c_{\mathbf{S}}\gamma \int_{\mathbb{R}^2} (1-v(J))\mathrm{d}J\right].$$
(58)

Next, the lower bound of T_2 is given as:

$$T_{2} = \int_{\mathbb{R}^{2}} \exp\left[-c_{S} \int_{\mathbb{R}^{2}} (1 - v(X + Y + Z)) f_{S}(Z) dZ\right] f_{S}(Y) dY$$

$$\stackrel{(a)}{\geq} \exp\left[-c_{S} \int_{\mathbb{R}^{2}} \int_{\mathbb{R}^{2}} (1 - v(X + Y + Z)) f_{S}(Z) dZ f_{S}(Y) dY\right]$$

$$\stackrel{(b)}{=} \exp\left[-c_{S} \int_{\mathbb{R}^{2}} (1 - v(J)) f_{S} \star f_{S}(J - X) dJ\right]$$

$$\stackrel{(c)}{\geq} \exp\left[-c_{S} \widehat{f_{S} \star f_{S}} \int_{\mathbb{R}^{2}} (1 - v(J)) dJ\right]$$

$$\stackrel{(D)}{\geq} \exp\left[\frac{-c_{S}}{\pi R_{S}^{2}} \int_{\mathbb{R}^{2}} (1 - v(J)) dJ\right], \qquad (59)$$

where (a) comes from the fact that $f(x) = \exp(-x)$ is convex and $\mathbb{E}[f(x)] \ge f(\mathbb{E}(x))$, (b) follows from the change of variables J = X + Y + Z and the definition of convolution $f_{\mathsf{S}} \star f_{\mathsf{S}}$, (c) comes from $\widehat{f_{\mathsf{S}} \star f_{\mathsf{S}}} = \sup_{X \in \mathbb{R}^2} (f_{\mathsf{S}} \star f_{\mathsf{S}})(X)$, (d) comes from the Young's inequality $\widehat{f_{\mathsf{S}} \star f_{\mathsf{S}}} \le \|f_{\mathsf{S}}\|_{\infty} \|f_{\mathsf{S}}\|_{1} = \frac{1}{\pi R_{\mathsf{S}}^2}$.

Combining (56), (54), (57), and (59), the lower bound of $G_{\Phi_{S}^{!}}$ is given as follows:

$$G_{\Phi_{\mathsf{S}}^{!}}(\lambda_{\mathsf{S}}) = G_{\Phi_{\mathsf{S}}}(\lambda_{\mathsf{S}}) \cdot T_{1} \cdot T_{2}$$

$$\geq \exp\left[-\lambda_{\mathsf{S}} \int_{\mathbb{R}^{2}} (1-v(J)) \mathrm{d}J\right] \exp\left[-c_{\mathsf{S}'}c_{\mathsf{S}}\gamma \int_{\mathbb{R}^{2}} (1-v(J)) \mathrm{d}J\right] \exp\left[\frac{-c_{\mathsf{S}}}{\pi R_{\mathsf{S}}^{2}} \int_{\mathbb{R}^{2}} (1-v(J)) \mathrm{d}J\right]$$

$$= \exp\left[-\left(\lambda_{\mathsf{S}} + c_{\mathsf{S}'}c_{\mathsf{S}}\gamma + \frac{c_{\mathsf{S}}}{\pi R_{\mathsf{S}}^{2}}\right) \int_{\mathbb{R}^{2}} (1-v(J)) \mathrm{d}J\right] = G_{\Phi_{\mathsf{P}}^{!}}\left(\lambda_{\mathsf{S}} + c_{\mathsf{S}'}c_{\mathsf{S}}\gamma + \frac{c_{\mathsf{S}}}{\pi R_{\mathsf{S}}^{2}}\right).$$
(60)

4) The upper bound of $G_{\Phi_{\mathsf{S}}^!}(\lambda_{\mathsf{S}})$:

$$G_{\Phi_{\mathsf{S}}^{!}}(\lambda_{\mathsf{S}}) = G_{\Phi_{\mathsf{S}}}(\lambda_{\mathsf{S}}) \cdot T_{1} \cdot T_{2} \stackrel{(a)}{\leq} G_{\Phi_{\mathsf{S}}}(\lambda_{\mathsf{S}}) \stackrel{(b)}{\leq} G_{\Phi_{\mathsf{P}}^{!}}\left(\frac{\lambda_{\mathsf{S}}}{(1+c_{\mathsf{S}'})(1+c_{\mathsf{S}})}\right).$$
(61)

where (a) comes from $0 \le T_1 \le 1$ and $0 \le T_2 \le 1$ and (b) follows form Lemma 6.

J. Proof of Lemma 8

According to (14), $\mathcal{P}_{m\mathsf{P}}^{(n)}(\lambda,r)$ is given as:

$$\mathcal{P}_{m\mathsf{P}}^{(n)}(\lambda_s, r_m) = \left[\prod_{X \in \Phi_m} \left(1 + \frac{\beta_m \widetilde{g}(X, r_m)}{r_m^{-\alpha}}\right)^{-n}\right] \mathbb{E}\left[\prod_{X \in \Phi_\mathsf{P}} \left(1 + \frac{\beta_m P_s |X|^{-\alpha}}{P_m r_m^{-\alpha}}\right)^{-n}\right]$$

$$\stackrel{(b)}{=} \exp\left\{-2\pi\lambda_m \int_r^{\infty} \left[1 - \left(1 + \frac{\beta_m r^{-\alpha}}{r_m^{-\alpha}}\right)^{-n}\right] r dr\right\} \exp\left\{-2\pi\lambda_s \int_0^{\infty} \left[1 - \left(1 + \frac{\beta_m P_s r^{-\alpha}}{P_m r_m^{-\alpha}}\right)^{-n}\right] r dr\right\}$$

$$\stackrel{(c)}{=} \exp\left[-\lambda_m Q_n(\beta_m) r_m^2\right] \exp\left[-\lambda_s \left(\frac{\beta_m P_s}{P_m}\right)^{\delta} U_n r_m^2\right].$$
(62)

where (a) comes from (14), (b) follows from (16) and converting from Cartesian to polar coordinates, (c) comes from (22) in [38] with K = 1 and Theorem 1 in [27] with $\theta = \frac{\beta_m P_s}{P_m}$ and p = 1, the function $Q_n(\beta_m)$ and constant U_n are defined in (30) and (31), respectively.

Following the similar steps, $\mathcal{P}_{s\mathsf{P}}^{(n)}(\lambda, r)$ is derived as shown in Lemma 8.

K. Proof of Theorem 3

Based on the expressions of the conditional joint success probability (Lemma 4) and the bounds of PGF and the conditional PGF for MCP and SOCP (from (23) to (27)), the bounds of the conditional joint success probabilities for the MCP model and SOCP model are bounded by their counterparts for the PPP model as follows:

$$\mathcal{P}_{m\mathsf{P}}^{(n)}(\lambda_{\mathsf{M}}, r_m) \le \mathcal{P}_{m\mathsf{M}}^{(n)}(r_m) \le \mathcal{P}_{m\mathsf{P}}^{(n)}(\frac{\lambda_{\mathsf{M}}}{1 + c_{\mathsf{M}}}, r_m)$$
(63)

$$\mathcal{P}_{s\mathsf{P}}^{(n)}(\lambda_{\mathsf{M}} + \frac{c_{\mathsf{M}}}{\pi R_{\mathsf{M}}^2}, r_s) \le \mathcal{P}_{s\mathsf{M}}^{(n)}(r_s) \le \mathcal{P}_{s\mathsf{P}}^{(n)}(\frac{\lambda_{\mathsf{M}}}{1 + c_{\mathsf{M}}}, r_s)$$
(64)

$$\mathcal{P}_{m\mathsf{P}}^{(n)}(\lambda_{\mathsf{S}}, r_m) \le \mathcal{P}_{m\mathsf{M}}^{(n)}(\lambda_{\mathsf{S}}, r_m) \le \mathcal{P}_{m\mathsf{S}}^{(n)}(r_m) \le \mathcal{P}_{m\mathsf{P}}^{(n)}(\frac{\lambda_{\mathsf{S}}}{(1+c_{\mathsf{S}'})(1+c_{\mathsf{S}})}, r_m)$$
(65)

$$\mathcal{P}_{s\mathsf{P}}^{(n)}(\lambda_{\mathsf{S}} + c_{\mathsf{S}'}c_{\mathsf{S}} + \frac{c_{\mathsf{S}}}{\pi R_{\mathsf{S}}^2}, r_s) \le \mathcal{P}_{s\mathsf{S}}^{(n)}(r_s) \le \mathcal{P}_{s\mathsf{P}}^{(n)}(\frac{\lambda_{\mathsf{S}}}{(1 + c_{\mathsf{S}'})(1 + c_{\mathsf{S}})}, r_s),\tag{66}$$

where $\mathcal{P}_{m\mathsf{P}}^{(n)}(\lambda, r)$ and $\mathcal{P}_{s\mathsf{P}}^{(n)}(\lambda, r)$ denote the conditional joint success probability (given the serving distance r) for the typical MU and SU in the PPP model.

By taking expectation with respect to the distance distribution in (1), the bounds of the joint success probabilities are derived as shown in Theorem 3.

REFERENCES

- H. Dhillon, R. Ganti, F. Baccelli, and J. Andrews, "Modeling and analysis of K-tier downlink heterogeneous cellular networks," *IEEE J. Sel. Areas Commun.*, vol. 30, no. 3, pp. 550–560, Apr. 2012.
- [2] Y. Lin, W. Bao, W. Yu, and B. Liang, "Optimizing user association and spectrum allocation in HetNets: A utility perspective," *IEEE J. Sel. Areas Commun.*, vol. 33, no. 6, pp. 1025–1039, Jun. 2015.

- [3] H. ElSawy, E. Hossain, and M. Haenggi, "Stochastic geometry for modeling, analysis, and design of multi-tier and cognitive cellular wireless networks: A survey," *IEEE Comm. Surveys and Tutorials*, vol. 15, no. 3, pp. 996–1019, Jun. 2013.
- [4] M. Haenggi, J. Andrews, F. Baccelli, O. Dousse, and M. Franceschetti, "Stochastic geometry and random graphs for the analysis and design of wireless networks," *IEEE J. Sel. Areas Commun.*, vol. 27, no. 7, pp. 1029–1046, Sep. 2009.
- [5] H.-S. Jo, Y. J. Sang, P. Xia, and J. Andrews, "Heterogeneous cellular networks with flexible cell association: A comprehensive downlink SINR analysis," *IEEE Trans. Wireless Commun.*, vol. 11, no. 10, pp. 3484–3495, Oct. 2012.
- [6] W. Bao and B. Liang, "Structured spectrum allocation and user association in heterogeneous cellular networks," in *Proc. IEEE INFOCOM*, Toronto, ON, CA, Arp. 2014, pp. 1069–1077.
- [7] T. Novlan, R. Ganti, A. Ghosh, and J. Andrews, "Analytical evaluation of fractional frequency reuse for ofdma cellular networks," *IEEE Trans. Wireless Commun.*, vol. 10, no. 12, pp. 4294–4305, Dec. 2011.
- [8] P. S. Yu, J. Lee, T. Q. S. Quek, and Y. W. P. Hong, "Traffic offloading in heterogeneous networks with energy harvesting personal cells-network throughput and energy efficiency," *IEEE Trans. Wireless Commun.*, vol. 15, no. 2, pp. 1146–1161, Feb 2016.
- [9] H. Sun, M. Wildemeersch, M. Sheng, and T. Q. S. Quek, "D2D enhanced heterogeneous cellular networks with dynamic TDD," *IEEE Trans. Wireless Commun.*, vol. 14, no. 8, pp. 4204–4218, Aug. 2015.
- [10] H. H. Yang, J. Lee, and T. Q. S. Quek, "Heterogeneous cellular network with energy harvesting-based D2D communication," *IEEE Trans. Wireless Commun.*, vol. 15, no. 2, pp. 1406–1419, Feb. 2016.
- [11] K. Huang, V. K. N. Lau, and Y. Chen, "Spectrum sharing between cellular and mobile ad hoc networks: transmissioncapacity trade-off," *IEEE J. Sel. Areas Commun.*, vol. 27, no. 7, pp. 1256–1267, Sep. 2009.
- [12] Y. S. Soh, T. Q. S. Quek, M. Kountouris, and H. Shin, "Energy efficient heterogeneous cellular networks," *IEEE J. Sel. Areas Commun.*, vol. 31, no. 5, pp. 840–850, May 2013.
- [13] G. Nigam, P. Minero, and M. Haenggi, "Spatiotemporal cooperation in heterogeneous cellular networks," *IEEE J. Sel. Areas Commun.*, vol. 33, no. 6, pp. 1253–1265, Jun. 2015.
- [14] X. Zhang and M. Haenggi, "A stochastic geometry analysis of inter-cell interference coordination and intra-cell diversity," *IEEE Trans. Wireless Commun.*, vol. 13, no. 12, pp. 6655–6669, Dec. 2014.
- [15] K. Huang and J. G. Andrews, "An analytical framework for multicell cooperation via stochastic geometry and large deviations," *IEEE Trans. Inf. Theory*, vol. 59, no. 4, pp. 2501–2516, Apr. 2013.
- [16] H. Wei, N. Deng, W. Zhou, and M. Haenggi, "Approximate SIR analysis in general heterogeneous cellular networks," *IEEE Trans. Commun.*, vol. 64, no. 3, pp. 1259–1273, Mar. 2016.
- [17] J. Wen, M. Sheng, K. Huang, and J. Li, "Analysis of interference correlation in non-poisson networks," in *IEEE GLOBECOM*, 2016. [Online]. Available: https://arxiv.org/pdf/1604.04166v1.pdf
- [18] N. Deng, W. Zhou, and M. Haenggi, "Heterogeneous cellular network models with dependence," *IEEE J. Sel. Areas Commun.*, vol. 33, no. 10, pp. 2167–2181, Oct. 2015.
- [19] Y. Li, F. Baccelli, H. Dhillon, and J. Andrews, "Statistical modeling and probabilistic analysis of cellular networks with determinantal point processes," *IEEE Trans. Commun.*, vol. 63, no. 9, pp. 3405–3422, Sep. 2015.
- [20] R. Ganti, F. Baccelli, and J. Andrews, "Series expansion for interference in wireless networks," *IEEE Trans. Inf. Theory*, vol. 58, no. 4, pp. 2194–2205, Apr. 2012.
- [21] N. Deng, W. Zhou, and M. Haenggi, "The Ginibre point process as a model for wireless networks with repulsion," *IEEE Trans. Wireless Commun.*, vol. 14, no. 1, pp. 107–121, Jan. 2015.
- [22] J. Young, M. Hasna, and A. Ghrayeb, "Modeling heterogeneous cellular networks interference using poisson cluster processes," *IEEE J. Sel. Areas Commun.*, vol. 33, no. 10, pp. 2182–2195, Oct. 2015.

- [23] R. Ganti and M. Haenggi, "Interference and outage in clustered wireless ad hoc networks," *IEEE Trans. Inf. Theory*, vol. 55, no. 9, pp. 4067–4086, Sep. 2009.
- [24] S. Asif and K. Kwak, "Downlink coverage and rate analysis of two-tier networks," *IEEE Wireless Comms. Lett.*, vol. 4, no. 2, pp. 133–136, Apr. 2015.
- [25] U. Schilcher, C. Bettstetter, and G. Brandner, "Temporal correlation of interference in wireless networks with Rayleigh block fading," *IEEE Trans. Mobile Comp.*, vol. 11, no. 12, pp. 2109–2120, Dec. 2012.
- [26] R. Ganti and M. Haenggi, "Spatial and temporal correlation of the interference in ALOHA ad hoc networks," *IEEE Commun. Lett.*, vol. 13, no. 9, pp. 631–633, Sep. 2009.
- [27] M. Haenggi and R. Smarandache, "Diversity polynomials for the analysis of temporal correlations in wireless networks," *IEEE Trans. Wireless Commun.*, vol. 12, no. 11, pp. 5940–5951, Nov. 2013.
- [28] M. Haenggi, "Diversity loss due to interference correlation," *IEEE Commun. Lett.*, vol. 16, no. 10, pp. 1600–1603, Oct. 2012.
- [29] Z. Gong and M. Haenggi, "Interference and outage in mobile random networks: Expectation, distribution, and correlation," *IEEE Trans. Mobile Comp.*, vol. 13, no. 2, pp. 337–349, Feb. 2014.
- [30] Y. Zhong, W. Zhang, and M. Haenggi, "Managing interference correlation through random medium access," *IEEE Trans. Wireless Commun.*, vol. 13, no. 2, pp. 928–941, Feb. 2014.
- [31] H. Ding, S. Ma, C. Xing, Z. Fei, Y. Zhou, and C. Chen, "Analysis of hybrid ARQ in ad hoc networks with correlated interference and feedback errors," *IEEE Trans. Wireless Commun.*, vol. 12, no. 8, pp. 3942–3955, Aug. 2013.
- [32] Y. Zhong, T. Q. S. Quek, and X. Ge, "Heterogeneous Cellular Networks with Spatio-Temporal Traffic: Delay Analysis and Scheduling," arXiv preprint arXiv:1611.08067, 2016.
- [33] Y. Zhong, M. Haenggi, T. Q. S. Quek, and W. Zhang, "On the stability of static poisson networks under random access," *IEEE Transactions on Communications*, vol. 64, no. 7, pp. 2985–2998, July 2016.
- [34] M. Haenggi, "The local delay in poisson networks," IEEE Trans. Inf. Theory, vol. 59, no. 3, pp. 1788–1802, Mar. 2013.
- [35] —, Stochastic Geometry for Wireless Networks. Cambridge University Press, 2012.
- [36] I. S. Gradshteyn and I. M. Ryzhik, Table of Integrals, Series, and Products, 7th ed. Academic Press, 2007.
- [37] G. B. Folland, Real Analysis, Modern Techniques and Their Applications, 2nd ed. New Yourk: Wiley, 1999.
- [38] J. Wen, M. Sheng, B. Liang, X. Wang, Y. Zhang, and J. Li, "Correlations of interference and link successes in heterogeneous cellular networks," in *IEEE GLOBECOM*, San Diego, CA, Dec. 2015, pp. 1–6.