GENOME REPORT



De Novo Assembly of the Northern Cardinal (*Cardinalis cardinalis*) Genome Reveals Candidate Regulatory Regions for Sexually Dichromatic Red Plumage Coloration

Simon Yung Wa Sin,*^{,†,1} Lily Lu,* and Scott V. Edwards*

*Department of Organismic and Evolutionary Biology, Museum of Comparative Zoology, Harvard University, 26 Oxford Street, Cambridge, MA 02138 and [†]School of Biological Sciences, The University of Hong Kong, Pok Fu Lam Road, Hong Kong

ORCID IDs: 0000-0003-2484-2897 (S.Y.W.S.); 0000-0003-2535-6217 (S.V.E.)

ABSTRACT Northern cardinals (Cardinalis cardinalis) are common, mid-sized passerines widely distributed in North America. As an iconic species with strong sexual dichromatism, it has been the focus of extensive ecological and evolutionary research, yet genomic studies investigating the evolution of genotype-phenotype association of plumage coloration and dichromatism are lacking. Here we present a new, highly-contiguous assembly for C. cardinalis. We generated a 1.1 Gb assembly comprised of 4,762 scaffolds, with a scaffold N50 of 3.6 Mb, a contig N50 of 114.4 kb and a longest scaffold of 19.7 Mb. We identified 93.5% complete and single-copy orthologs from an Aves dataset using BUSCO, demonstrating high completeness of the genome assembly. We annotated the genomic region comprising the CYP2J19 gene, which plays a pivotal role in the red coloration in birds. Comparative analyses demonstrated non-exonic regions unique to the CYP2J19 gene in passerines and a long insertion upstream of the gene in C. cardinalis. Transcription factor binding motifs discovered in the unique insertion region in C. cardinalis suggest potential androgen-regulated mechanisms underlying sexual dichromatism. Pairwise Sequential Markovian Coalescent (PSMC) analysis of the genome reveals fluctuations in historic effective population size between 100,000-250,000 in the last 2 millions years, with declines concordant with the beginning of the Pleistocene epoch and Last Glacial Period. This draft genome of C. cardinalis provides an important resource for future studies of ecological, evolutionary, and functional genomics in cardinals and other birds.

The northern cardinal (*Cardinalis cardinalis*) is a mid-sized (~42-48 g) passerine broadly distributed in eastern and central North America, with a range encompassing northern Central America to southeastern Canada (Smith *et al.* 2011). It has high genetic (Smith *et al.* 2011) and phenotypic (Halkin and Linville 2020) diversity and is currently divided into 18 subspecies (Paynter and Storer 1970). To explain the pattern of high genetic diversity and subspecies divergence in this species, the ecology and phylogeography should be considered together with accurate inference of demographic history, which is facilitated by the availability of whole-genome data. Cardinals have also been studied extensively on research areas such as song and communication (*e.g.*, Jawor and MacDougall-Shackleton 2008; Anderson and Conner 1985; Yamaguchi 1998), sexual selection (*e.g.*, Jawor *et al.* 2003), physiology (*e.g.*, DeVries and Jawor 2013; Wright and Fokidis 2016), and plumage coloration (*e.g.*, Linville and Breitwisch 1997; Linville *et al.* 1998; McGraw *et al.* 2003).

KEYWORDS

AllPaths-LG *Cis*-regulatory elements *CYP2J19* gene Ketocarotenoid pigments Transcription factors

Copyright © 2020 Sin et al.

doi: https://doi.org/10.1534/g3.120.401373

Manuscript received May 12, 2020; accepted for publication August 9, 2020; published Early Online August 13, 2020.

This is an open-access article distributed under the terms of the Creative Commons Attribution 4.0 International License (http://creativecommons.org/ licenses/by/4.0/), which permits unrestricted use, distribution, and reproduction in any medium, provided the original work is properly cited.

Supplemental material available at figshare: https://doi.org/10.25387/g3.12798521. ¹Corresponding author: School of Biological Sciences, Kadoorie Biological Sciences Building, The University of Hong Kong, Pok Fu Lam Road, Hong Kong. E-mail: yungwa.sin@gmail.com

C. cardinalis is an iconic species in the Cardinalidae family and has strong sexual dichromatism, with adult males possessing bright red plumage and adult females tan (Figure 1). Many other species in Cardinalidae are also sexually dichromatic with the male being partly red or completely red like C. cardinalis and the female drab in color. Examples are other species in Cardinalis, all species in Piranga including the scarlet tanager (P. olivacea) and summer tanager (P. rubra), and some species in Habia, Granatellus and Caryothraustes. The red plumage coloration of many bird species plays important roles in social and sexual signaling, and research on this trait has deepened our understanding of sexual selection. With the advance of genomic technologies in the last several years, the genetic basis and evolution of plumage coloration in birds is under intense investigation (Lopes et al. 2016; Mundy et al. 2016; Funk and Taylor 2019; Kim et al. 2019; Toomey et al. 2018; Twyman et al. 2018a; Twyman et al. 2016; Twyman et al. 2018b; Gazda et al. 2020b; Aguillon et al. 2020). The red color of feathers is generated by the deposition of ingested carotenoids, modified endogenously. A ketolase is involved in an oxidative reaction to convert dietary yellow carotenoids into red ketocarotenoids (Friedman et al. 2014). Recently the gene encoding the carotenoid ketolase has been shown to be a cytochrome P450 enzyme, CYP2J19 (Lopes et al. 2016; Mundy et al. 2016). The identification of CYP2J19 as the gene responsible for red coloration in hybrid canary (Serinus canaria) plumage (Lopes et al. 2016) and zebra finch (Taeniopygia guttata) bill and legs (Mundy et al. 2016) suggests its general role in red pigmentation of multiple tissues across birds. C. cardinalis is an excellent candidate to further our understanding of the regulation and development of red plumage coloration in birds. In particular, little attention has been paid to noncoding, regulatory signatures in the region surrounding CYP2J19, and genomic resources for cardinals would greatly facilitate such work.

Despite extensive ecological and evolutionary research on C. cardinalis, we lack a highly contiguous genome of this species and other species in the family Cardinalidae. A genome assembly of C. cardinalis will facilitate studies of genotype-phenotype association of sexually dichromatic plumage color in this species, and facilitate comparative genomic analysis in birds generally. Here we generate a new *de novo* genome assembly from a male collected in Texas, USA, accompanied a voucher specimen in the ornithology collection of the Museum of Comparative Zoology, Harvard University, MA, USA. We also performed comparative genomic analyses of the CYP2J19 region to identify potential noncoding regulatory regions and demographic analysis to examine the fluctuation in historic effective population size. Given the lack of genomic resources currently available for the Cardinalidae, this C. cardinalis draft genome and our new findings will facilitate future genomic studies of cardinals and other passerines.

METHODS & MATERIALS

Sample collection and DNA extraction

We collected a male *C. cardinalis* on the DNA Works Ranch, Afton, Dickens County, Texas, United States (33.76286°, -100.8168°) on January 19, 2016 (MCZ Ornithology cat. no.: 364215). We collected muscle, heart, and liver and flash froze the tissues in liquid nitrogen immediately in the field. Upon returning from the field, tissues were stored at -196° in the cryopreservation facility of the Museum of Comparative Zoology until DNA extraction. We isolated genomic DNA using the DNeasy Blood



Figure 1 A pair of northern cardinals, a common, sexually dichromatic passerine bird. The adult male (left) has bright red plumage whereas the adult female (right) is primarily tan in color. Photo © Clarence Stewart.

and Tissue Kit (Qiagen, Hilden, Germany) following the manufacturer's protocol. We confirmed the sex of the individual using published PCR primers targeting *CHD1* genes with different sizes of intron on the W and Z chromosomes (2550F & 2718R; Fridolfsson and Ellegren 1999) and measured DNA concentration with a Qubit dsDNA HS Assay Kit (Invitrogen, Carlsbad, USA).

Library preparation and sequencing

We performed whole-genome library preparation and sequencing following Grayson et al. (2017). In brief, a DNA fragment library of 220 bp insert size was prepared using the PrepX ILM 32i DNA Library Kit (Takara), and mate-pair libraries of 3 kb insert size were prepared using the Nextera Mate Pair Sample Preparation Kit (cat. No. FC-132-1001, Illumina). We performed DNA shearing for the fragment and mate-pair library preparations using Covaris S220. We used the 0.75% agarose cassette in the Pippin Prep (Sage Science) for size selection of the mate-pair library (target size 3 kb, "Tight" mode). We then assessed fragment and mate-pair library qualities using the High Sensitivity D1000 ScreenTape for the Tapestation (Agilent) and High Sensitivity DNA Kit for the Bioanalyzer (Agilent), respectively, and quantified the libraries with qPCR (KAPA library quantification kit) prior to sequencing. We sequenced the fragment and mate-pair libraries on an Illumina HiSeq 2500 instrument (High Output 250 kit, PE 125 bp reads) at the Bauer Core facility at Harvard University for 0.78 and 0.72 lane, respectively.

De novo genome assembly and assessment

We assessed the quality of the sequencing data using FastQC and removed adapters using Trimmomatic (Bolger *et al.* 2014). We assembled the genome using AllPaths-LG v52488 (Gnerre *et al.* 2011), which allowed us to estimate the genome size from k-mer frequencies and assess the contiguity of the *de novo* genome. We provided the standard deviation as 10% of the library insert size for the genome assembly setting. We estimated the completeness of the assembled genome with BUSCO v2.0 (Simão *et al.* 2015) and used the aves_odb9 dataset to search for 4915 universal single-copy orthologs in birds.

Table 1 De novo assembly metrics for northern cardinal genome

Metric	Value		
Estimated genome size	1.10 Gb		
%GC content	42.1		
Total depth of coverage	59x		
Total contig length (bp)	1,019,501,986		
Total scaffold length (bp, gapped)	1,044,184,327		
Number of contigs	32,783		
Contig N50	114.4 kb		
Number of scaffolds	4,762		
Scaffold N50 (with gaps)	3.6 Mb		
Largest scaffold	19.7 Mb		

Analysis of the CYP2J19 genomic region

We annotated the genomic region that comprises the CYP2J19 gene using blastn with the CYP2J19, CYP2J40, HOOK1 and NFIA genes from S. canaria and T. guttata (gene location: chromosome 8, NC_045007.1 (3177374..3202478)) as queries. Conserved nonexonic elements (CNEEs) were obtained from a published UCSC Genome Browser track hub containing a progressiveCactus alignment of 42 bird and reptile species and CNEE annotations (viewed in the UCSC genome browser at https://ifx.rc.fas.harvard.edu/ pub/ratiteHub8/hub.txt; Sackton et al. 2019). We identified CYP2J19 genes from 30 bird species (Twyman et al. 2018a) by querying their genome assemblies from the NCBI database using BLAST. The alignment was compiled using MUSCLE (Edgar 2004) and viewed with Geneious (Kearse et al. 2012). We also aligned the genomic regions up- and downstream of CYP2J19 in 10 passerines to identify any potential conserved regulatory regions present in species with red carotenoid coloration.

We used the MEME Suite (Bailey *et al.* 2009; Bailey *et al.* 2015) to discover potential regulatory DNA motifs in the region upstream of the *CYP2J19* gene that we found to be unique to *C. cardinalis* and to predict transcription factors (TFs) binding to those motifs. We used MEME (Bailey and Elkan 1994) to identify the top five most statistically significant motifs and their corresponding positions in the region. We used Tomtom (Gupta *et al.* 2007) to compare the identified motifs against databases (*e.g.*, JASPAR) of known motifs and identify potential TFs specific to those motifs, we used GOMo (Buske *et al.* 2010) to scan all promoters in *Gallus gallus* using the identified motifs to determine if any motifs are significantly associated with genes linked to any Genome Ontology (GO) terms.

Inference of demographic history

To investigate historical demographic changes in the northern cardinal we used the Pairwise Sequential Markovian Coalescent (PSMC) model (Li and Durbin 2011) based on the diploid whole-genome sequence to reconstruct the population history. We generated consensus sequences for all autosomes using SAMtools' (v1.5; Li *et al.* 2009) *mpileup* command and the *vcf2fq* command from vcfutils.pl. We applied filters for base quality and mapping quality below 30. The settings for the PSMC atomic time intervals were "4+30*2+4+6+10". 100 bootstraps were used to compute the variance in estimates of N_e . To convert inferred population sizes and times to numbers of individuals and years, respectively, we used the estimate of mutation rate of 3.44e-09 per site per generation from the medium ground finch (*Geospiza fortis*, Thraupidae, a closely related passerine clade) (Nadachowska-Brzyska *et al.* 2015). We

Table 2 Output from BUSCO analyses to assess genome completeness by searching for single-copy orthologs from aves dataset

	Aves	%
Complete BUSCOs	4642	94.4
Complete and single-copy BUSCOs	4596	93.5
Complete and duplicated BUSCOs	46	0.9
Fragmented BUSCOs	167	3.4
Missing BUSCOs	106	2.2
Total BUSCO groups searched	4915	

estimated the generation time of the northern cardinal as age of sexual maturity multiplied by a factor of two (Nadachowska-Brzyska *et al.* 2015), yielding a generation time of 2 years.

Data availability

Data from the final genome assembly is available from NCBI (Bio-Project number: PRJNA642398; BioSample number: SAMN15394674; Accession number: JACDOX00000000). Supplemental material available at figshare: https://doi.org/10.25387/g3.12798521.

RESULTS AND DISCUSSION

Genome assembly and evaluation

We generated 703,754,970 total reads from two different sequencing libraries: 335,713,090 reads from the fragment library and 368,041,880 reads from the mate-pair library. The genome size estimated by AllPaths-LG from k-mers was 1.1 Gb (Table 1). The estimated sequence coverage was ~59x. The assembly consisted of 32,783 contigs placed in 4,762 scaffolds. The largest scaffold was 19.7 Mb. The contig N50 was 114.4 kb and the scaffold N50 was 3.6 Mb (Table 1). The number of contigs per Mb was 31.4 and the number of scaffolds per Mb was 4.6. The average GC content of the assembly was 42.1%. BUSCO scores (Simão et al. 2015) suggest high completeness of the genome, with 93.5% of single-copy orthologs for birds identified (Table 2). The genome contiguity is among the best genomes (Fig. S1) presented in Jarvis et al. (2014) and Grayson et al. (2017), and is better than the C. cardinalis genome assembled in Feng et al. (in press) in terms of both contig N50 and scaffold N50.

Candidate non-coding regulatory regions of CYP2J19

The CYP2J19 gene was identified on scaffold 100 of the C. cardinalis genome, flanked by CYP2J40 and NFIA genes (Figure 2), an arrangement consistent with other species (e.g., Lopes et al. 2016; Mundy et al. 2016). The length of the CYP2J19 gene in C. cardinalis is 8982 bp, comprising 9 exons. We identified 7 CNEEs in the CYP2J19 gene, 24 CNEEs within ~6 kb upstream and 1 CNEE within ~6 kb downstream of the gene. Of those 32 CNEEs, 4 CNEEs in CYP2J19 and 7 CNEEs upstream of the gene are at least 50 bp in length.

Two intronic insertions, as well as one non-coding region upstream and one downstream of the gene were found to be present only in passerine species (Figure 3). In addition, we identified unique insertions of large genomic regions in the two species with red carotenoid coloration out of 10 passerine species in our alignment, *i.e.*, *C. cardinalis* and *T. guttata* (Figure 4). A unique 5920 bp insertion is present 339 bp upstream of the *CYP2J19* gene in *C. cardinalis* (Figure 4a). There is a 11322 bp insertion downstream of *CYP2J19* in *T. guttata* comprising the

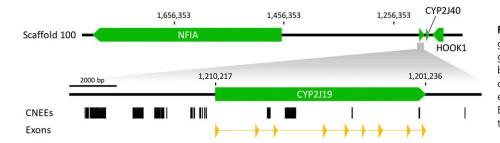


Figure 2 Annotation of the *CYP2J19* region in scaffold 100 of the northern cardinal genome. The *CYP2J19* gene is flanked by the *NFIA* and *CYP2J40* genes as in other passerines. Conserved non-exonic elements (CNEEs) are shown in black boxes. Exons of the *CYP2J19* gene are in yellow triangles.

CYP2J19B gene (Figure 4b; Mundy *et al.* 2016) that is not present in *C. cardinalis.* The most similar sequence to the *C. cardinalis* upstream insertion identified via BLAST (~84% identity, 25% query cover) is a sequence annotated as "RNA-directed DNA polymerase from mobile element jockey-like" in the American crow (*Corvus brachyrhynchos*) genome assembly (Zhang *et al.* 2014), suggesting that the insertion may contain a non-long terminal repeat (non-LTR) retrotransposon (Ivanov *et al.* 1991). An endogenous retroviral insertion located upstream of the aromatase gene is proposed to be the mechanism of gene activation that lead to the henny feathers phenotype in chickens (Matsumine *et al.* 1991). The possibility that the upstream retrovirus may promote *CYP2J19* gene activation is worth further investigation.

We discovered a total of 25 motifs clustered in a \sim 1.7 kb region in the unique insertion sequence of *C. cardinalis* (Figure 5a). Fourteen TFs are predicted for the 5 identified motif types (Fig. S2, Table 3). No significant GO term appears to be associated with motifs 1–3 and 5, whereas significant GO terms associated with motif 3 predict molecular functions of GTP binding and hexose transmembrane transporter activity. Three predicted TFs (*i.e.*, Sp1, SREBF, and RREB1; Table 3) are associated with androgen regulation of gene expression.

Cis-regulatory elements play a crucial role in the development of sexually dimorphic traits by the integration of sex- and regionspecific transcription factors (Williams and Carroll 2009). This regulatory control is proposed to be a general mechanism of sexually dimorphic gene expression and trait development (Williams and Carroll 2009; Meiklejohn et al. 2014). In birds, sexual dimorphism is strongly affected by steroid sex hormones (Kimball 2006). Sex hormones such as androgen may indirectly influence the expression of androgen-regulated genes, through binding to transcription factors that interact with regulatory elements such as enhancer and cause sex-biased gene expression, which leads to sex-specific phenotypes (Coyne et al. 2008; Mank 2009). Whereas male plumage appears to be testosterone-dependent in passerines (Kimball 2006), the molecular mechanisms controlling sex-biased gene expression and development of sexually dimorphic traits in birds is largely unknown (Kraaijeveld 2019; Gazda et al. 2020a). In this study, we identified potential TFs that may regulate the expression of the red plumage color gene CYP2J19. Many CYP450s




Figure 3 Multiple sequence alignment of the *CYP2J19* gene in birds, with red highlighted areas showing regions present in passerines but not other birds. Exons of the *CYP2J19* gene are depicted as yellow triangles. The dark red highlighted region upstream of the *CYP2J19* gene in the northern cardinal is highly disagreed with the consensus and different from other passerines (see figure 4). Passerine species included are northern cardinal (*Cardinalis cardinalis*), common canary (*Serinus canaria*), zebra finch (*Taeniopygia guttata*), American crow (*Corvus brachyrhynchos*), hooded crow (*Corvus cornix*), great tit (*Parus major*), ground tit (*Pseudopodoces humilis*), medium ground finch (*Geospiza fortis*), white-throated sparrow (*Zonotrichia albicollis*), common starling (*Sturnus vulgaris*), golden-collared manakin (*Manacus vitellinus*), and rifleman (*Acanthisitta chloris*). Non-passerine species included are golden eagle (*Aquila chrysaetos*), white-tailed eagle (*Haliaeetus albicilla*), red-legged sereima (*Cariama cristata*), Anna's hummingbird (*Calypte anna*), crested ibis (*Nipponia nippon*), little egret (*Egretta garzetta*), great cormorant (*Phalacrocorax carbo*), northern fulmar (*Fulmarus glacialis*), red-throated loon (*Gavia stellata*), gray-crowned crane (*Balearica regulorum*), ruff (*Calidris pugnax*), killdeer (*Charadrius vociferus*), red-crested turaco (*Tauraco erythrolophus*), MacQueen's bustard (*Chlamydotis macqueenii*), Pigeon (*Columba livia*), common cuckoo (*Cuculus canorus*), chicken (*Gallus gallus*), and mallard (*Anas platyrhynchos*).

Α			CYP2J19 exon 1
~	1000 bp		
Identity			and and a second se
Northern cardinal			
Common canary			
Zebra finch			
American crow			
Great tit			
Ground tit			
Medium ground finch			
Common starling			
Golden-collared manaki			
Rifleman			
В	CYP2J19 exon 9		2000 bp
Identity			territoria and the second s
Northern cardinal		BULL DE BULL I	
Common canary			
Zebra finch			
American crow			
Great tit			
Ground tit		- 140 - 40 - 100 -	
Medium ground finch			
Common starling			
Rifleman			
Mileman			

Figure 4 Multiple sequence alignment of (a) upstream and (b) downstream regions of the *CYP2J19* gene in passerines. A large insertion upstream of *CYP2J19* unique to the northern cardinal is highlighted in red. The insertion of a large region downstream of *CYP2J19* highlighted in orange in the zebra finch indicates the *CYP2J19B* gene in the *CYP2J2-like* cluster in this species. The names of species possessing red carotenoid coloration (*i.e.*, northern cardinal and zebra finch) are in red. Exons of the *CYP2J19* gene are depicted as yellow triangles. Refer to Fig. 3 for species names.

are differentially expressed between the sexes (Rinn and Snyder 2005). Some of our TFs predicted to interact with the insertion unique to *C. cardinalis* are androgen-regulated, including Sp1, which is involved in the androgen activation of the vas deferens protein promoter in mice (Darne *et al.* 1997) and sterol regulatory elementbinding factor (SREBF, aka SREBP), which is involved in androgen-regulated activation mechanisms of target genes (Heemers *et al.* 2006). Another predicted TF, the zinc finger protein Ras-responsive element binding protein (RREB1), is a co-regulator of androgen receptor (AR) and plays a role in androgenic signaling by affecting AR-dependent transcription (Mukhopadhyay *et al.* 2007). The interaction between androgens, the implicated TFs and their corresponding binding motifs may underlie the development of sexually dimorphic red plumage color in *C. cardinalis*. In addition, the TF nuclear factor erythroid-derived 2-like 2 (Nfe2l2, also known as nuclear factor erythroid 2-related factor 2, Nrf2) is predicted to bind to all but motif 2 (Figure 5). The activity of Nrf2 is influenced by changes in oxidative stress, and it regulates the expression of numerous antioxidant proteins (Schultz *et al.* 2014). Because the production of red ketacarotenoids via *CYP2J19* is sensitive to oxidative state (Lopes *et al.* 2016), this oxidation-dependent TF suggests a possible link between production of red pigments and the oxidative stress faced by the organism, which may reflect an association between red carotenoid coloration and individual quality (Hill and Johnson 2012).

The above non-exonic regions in and outside of the *CYP2J19* gene are candidates of regulatory elements responsible for modulating red carotenoid-based coloration in passerines and *C. cardinalis*. Noncoding regulatory regions may be subject to less pleiotropic constraint than protein-coding genes (Carroll *et al.* 2008), and many CNEEs act

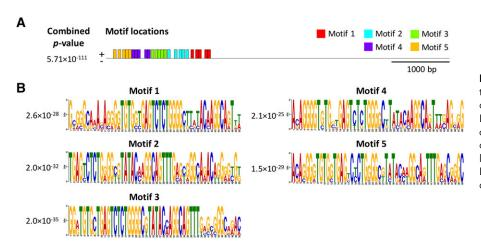


Figure 5 Identification of potential DNA motifs in the unique 5920 bp insertion upstream of the *CYP2J19* gene in *C. cardinalis.* (a) Locations of 25 motifs identified and their distribution in the insertion sequence. Sites on the positive (+) strand are shown above the line. Scale is shown below the sequence. (b) Logos of five motifs with statistically significant e-values provided next to the logos.

	Table 3	Transcription	factors	(TFs)	predicted	for	the 5	motifs
--	---------	---------------	---------	-------	-----------	-----	-------	--------

Motif no.	TF name ^a	<i>p</i> -value
1	KLF13	6.32×10 ⁻⁰⁴
	Nfe2l2	2.15×10 ⁻⁰³
	SP1	3.62×10 ⁻⁰³
	SREBF1	4.81×10 ⁻⁰³
	Ascl2 secondary	5.18×10 ⁻⁰³
2	SOX8 DBD5	3.99×10 ⁻⁰³
3	Nfe2l2	3.72×10 ⁻⁰⁴
	MAF NFE2	2.78×10 ⁻⁰³
	Bach1 Mafk	3.14×10 ⁻⁰³
	Zfp128 primary	3.40×10 ⁻⁰³
	E2F7	5.52×10 ⁻⁰³
4	Nfe2l2	1.05×10 ⁻⁰³
	RREB1	2.86×10 ⁻⁰³
	SP1	4.73×10 ⁻⁰³
	Bach1 Mafk	4.91×10 ⁻⁰³
5	SP1	2.04×10 ⁻⁰³
	Ascl2 secondary	2.06×10 ⁻⁰³
	SREBF1	2.18×10 ⁻⁰³
	EBF1	3.42×10 ⁻⁰³
	Nfe2l2	3.95×10 ⁻⁰³
	KLF16	4.83×10 ⁻⁰³
	SP3	4.83×10 ⁻⁰³
	RREB1	4.96×10 ⁻⁰³

 $^a{\rm Bold}$ names indicates TFs predicted for more than one motif.

as enhancers with regulatory functions (Seki *et al.* 2017; Sackton *et al.* 2019). In particular, the large non-exonic region rich with TF-binding motifs upstream of the *C. cardinalis CYP2J19* gene may play a role in the strong sexual dichromatism and striking bright red male color in this species. It is also possible that this insertion is present in other Cardinalidae species and play a role in the sexual dichromatism commonly found in this family. The mechanism of plumage color development and sexual dichromatism, and the regulatory role of those genomic regions identified in this study are fruitful areas for future research.

Furthermore, bilateral gynandromorph *C. cardinalis* has been reported, which exhibited bright red color of a male on one side of the body and dull appearance of a female on another side (Peer and Motz 2014). Gynandromorphs were male:female chimeras in chicken (Zhao *et al.* 2010) and zebra finch (Agate *et al.* 2003), and were likely to arise under the same mechanism in *C. cardinalis* and other birds (Peer and Motz 2014; Brenner *et al.* 2019). The gynandromorphic

phenotype was due to different responses of somatic cells with male or female origin to the same profile of circulating hormones (Zhao et al. 2010; Agate et al. 2003), and it indicates how avian somatic cells with different sex chromosomes could exhibit sex differences in gene expression in the absence of hormonal differences (Wijchers and Festenstein 2011). This inherent sex identity in avian somatic cells suggests epigenetic marks generated during early ontogeny to be the major factor underlying sexually dimorphic gene expression (Wijchers and Festenstein 2011; Rice et al. 2016). Epigenetic regulation is therefore likely to contribute to sensitivity of cells to sex hormones and hence sexual dichromatism in C. cardinalis. Facilitated by the C. cardinalis genome from this study, future studies on epigenetic regulations such as DNA methylation and chromatin accessibility, especially on the candidate regulatory regions of the CYP2J19 gene, will shed light on the developmental mechanism of sexual dichromatism in this and other avian species.

Demographic history of C. cardinalis

The PSMC analysis (Figure 6) suggested a demographic history of C. cardinalis characterized by a fluctuation in the historic effective population size between 100,000-250,000 around ~2,000,000 years ago (ya). The population was at \sim 160,000 at the beginning of Pleistocene epoch at 2,580,000 ya, then decreased to 110,000 in \sim 800,000 ya, and increased to \sim 230,000 at the beginning of the Last Glacial Period around 115,000 ya. The population started to decline again after the beginning of the Last Glacial Period (LGP). The decrease in effective population size observed at the beginning of Pleistocene might be due to the divergence of C. cardinalis into different subspecies (Provost et al. 2018). The population decline after the start of the LGP is consistent with the ecological niche model that indicates a dramatic range reduction for C. cardinalis during the LGP (Smith et al. 2011). The C. cardinalis genome and this PSMC analysis will help facilitate more detailed analysis of demographic history and population genomics using whole-genome data from different populations and subspecies.

CONCLUSION

We used small-fragment and mate-pair libraries Illumina sequencing data to generate a draft genome assembly of the northern cardinal, *C. cardinalis*. Comparative analyses revealed conserved non-exonic regions unique to the *CYP2J19* gene in passerines and in *C. cardinalis*, which may play a role in the regulation of red carotenoid-based plumage coloration. The motifs discovered in the lineage-specific

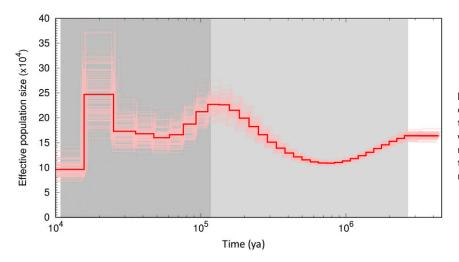


Figure 6 Demographic history of the northern cardinal inferred using PSMC. Bold red line is the median effective population size estimate, whereas thin lines are 100 individual bootstrap replicates. The light and dark gray areas indicate the Pleistocene epoch and Last Glacial Period, respectively.

upstream region of *CYP2J19* in *C. cardinalis* suggest potential *cis*regulatory mechanisms underlying sexual dichromatism. The assembled *C. cardinalis* genome is therefore useful for studying genotype-phenotype associations and sexual dichromatism in this species. The PSMC analysis based on this genome reveals fluctuations in historic effective population size concordant with geographical events and subspecies divergence. As one of the first genome sequenced in Cardinalidae, and the highest in quality thus far, it will also be an important resource for the comparative study of plumage color evolution in passerines and birds in general.

ACKNOWLEDGMENTS

We would like to thank Jonathan Schmitt and Katherine Eldridge for collecting and preparing the specimen and tissues. We thank Clarence Stewart for sharing the northern cardinal photo. This research was supported by the Putnam Expedition Grants through Museum of Comparative Zoology, Harvard University. We also thank two anonymous reviewers for their helpful comments. The computing resources for this study were provided by the Odyssey cluster supported by the FAS Division of Science, Research Computing Group at Harvard University. The USFWS Federal Permit number is MB155188-1 and the State of Texas Permit number is SPR-0410-066.

LITERATURE CITED

- Agate, R. J., W. Grisham, J. Wade, S. Mann, J. Wingfield *et al.*, 2003 Neural, not gonadal, origin of brain sex differences in a gynandromorphic finch. Proc. Natl. Acad. Sci. USA 100: 4873–4878. https://doi.org/10.1073/ pnas.0636925100
- Aguillon, S. M., J. Walsh, and I. J. Lovette, 2020 Extensive hybridization reveals multiple coloration genes underlying a complex plumage phenotype. bioRxiv. (Preprint posted July 10, 2020)https://doi.org/10.1101/ 2020.07.10.197715
- Anderson, M., and R. Conner, 1985 Northern cardinal song in three forest habitats in eastern Texas. Wilson Bull. 97: 436–449.
- Bailey, T., M. Boden, F. Buske, M. Frith, C. Grant *et al.*, 2009 MEME SUITE: tools for motif discovery and searching. Nucleic Acids Res 37: W202-W208. https://doi.org/10.1093/nar/gkp335
- Bailey, T., and C. Elkan, 1994 Fitting a mixture model by expectation maximization to discover motifs in biopolymers. Proceedings of the Second International Conference on Intelligent Systems for Molecular Biology, AAAI Press, Menlo Park, California:28–36.
- Bailey, T., J. Johnson, C. Grant, and W. Noble, 2015 The MEME suite. Nucleic Acids Res. 43: W39–W49. https://doi.org/10.1093/nar/gkv416
- Bolger, A., M. Lohse, and B. Usadel, 2014 Trimmomatic: a flexible trimmer for Illumina sequence data. Bioinformatics 30: 2114–2120. https://doi.org/ 10.1093/bioinformatics/btu170
- Brenner, S. J., O. A. DaRugna, and S. R. McWilliams, 2019 Observations of certain breeding behaviors in a bilateral gynandromorph Eastern Towhee (*Pipilo erythrophthalmus*). Wilson J. Ornithol. 131: 625–628. https:// doi.org/10.1676/18-179
- Buske, F., M. Bodén, D. Bauer, and T. Bailey, 2010 Assigning roles to DNA regulatory motifs using comparative genomics. Bioinformatics 26: 860–866. https://doi.org/10.1093/bioinformatics/btq049
- Carroll, S., B. Prud'homme, and N. Gompel, 2008 Regulating evolution. Sci. Am. 298: 60–67. https://doi.org/10.1038/scientificamerican0508-60
- Coyne, J., E. Kay, and S. Pruett-Jones, 2008 The genetic basis of sexual dimorphism in birds. Evolution 62: 214–219.
- Darne, C., L. Morel, F. Claessens, M. Manin, S. Fabre *et al.*, 1997 Ubiquitous transcription factors NF1 and Sp1 are involved in the androgen activation of the mouse vas deferens protein promoter. Mol. Cell. Endocrinol. 132: 13–23. https://doi.org/10.1016/S0303-7207(97)00116-0
- DeVries, M., and J. Jawor, 2013 Natural variation in circulating testosterone does not predict nestling provisioning rates in the northern cardinal,

Cardinalis cardinalis. Anim. Behav. 85: 957-965. https://doi.org/10.1016/ j.anbehav.2013.02.019

- Edgar, R., 2004 MUSCLE: multiple sequence alignment with high accuracy and high throughput. Nucleic Acids Res. 32: 1792–1797. https://doi.org/ 10.1093/nar/gkh340
- Feng, S., J. Stiller, Y. Deng, J. Armstrong, Q. Fang *et al.*, in press Dense sampling of bird diversity increases power of comparative genomics. Nature.
- Fridolfsson, A. K., and H. Ellegren, 1999 A simple and universal method for molecular sexing of non-ratite birds. J. Avian Biol. 30: 116–121. https:// doi.org/10.2307/3677252
- Friedman, N., K. McGraw, and K. Omland, 2014 Evolution of carotenoid pigmentation in caciques and meadowlarks (Icteridae): repeated gains of red plumage coloration by carotenoid C4-oxygenation. Evolution 68: 791–801. https://doi.org/10.1111/evo.12304
- Funk, E., and S. Taylor, 2019 High-throughput sequencing is revealing genetic associations with avian plumage color. Auk 136: ukz048. https:// doi.org/10.1093/auk/ukz048
- Gazda, M. A., P. M. Araújo, R. J. Lopes, M. B. Toomey, P. Andrade *et al.*, 2020a A genetic mechanism for sexual dichromatism in birds. Science 368: 1270–1274. https://doi.org/10.1126/science.aba0803
- Gazda, M. A., M. B. Toomey, P. M. Araújo, R. J. Lopes, S. Afonso et al., 2020b Genetic basis of de novo appearance of carotenoid ornamentation in bare parts of canaries. Mol. Biol. Evol. 37: 1317–1328. https://doi.org/ 10.1093/molbev/msaa006
- Gnerre, S., I. MacCallum, D. Przybylski, F. Ribeiro, J. Burton et al., 2011 Highquality draft assemblies of mammalian genomes from massively parallel sequence data. Proc. Natl. Acad. Sci. USA 108: 1513–1518. https://doi.org/ 10.1073/pnas.1017351108
- Grayson, P., S. Y. W. Sin, T. B. Sackton, and S. V. Edwards, 2017 Comparative genomics as a foundation for evo-devo studies in birds, Humana Press, New York, NY. https://doi.org/10.1007/978-1-4939-7216-6_2
- Gupta, S., J. Stamatoyannopoulos, T. Bailey, and W. Noble, 2007 Quantifying similarity between motifs. Genome Biol. 8: R24. https://doi.org/10.1186/ gb-2007-8-2-r24
- Halkin, S. L., and S. U. Linville, 2020 Northern Cardinal (*Cardinalis cardinalis*), version 1.0, *Birds of the World*, edited by Poole, A. F., and F. B. Gill. Cornell Lab of Ornithology, Ithaca, NY. https://doi.org/10.2173/bow.norcar.01
- Heemers, H., G. Verhoeven, and J. Swinnen, 2006 Androgen activation of the sterol regulatory element-binding protein pathway: Current insights. Mol. Endocrinol. 20: 2265–2277. https://doi.org/10.1210/me.2005-0479
- Hill, G., and J. Johnson, 2012 The vitamin A-redox hypothesis: a biochemical basis for honest signaling via carotenoid pigmentation. Am. Nat. 180: E127–E150. https://doi.org/10.1086/667861
- Ivanov, V., A. Melnikov, A. Siunov, I. Fodor, and Y. Ilyin, 1991 Authentic reverse transcriptase is coded by jockey, a mobile Drosophila element related to mammalian LINEs. EMBO J. 10: 2489–2495. https://doi.org/ 10.1002/j.1460-2075.1991.tb07788.x
- Jarvis, E., S. Mirarab, A. Aberer, B. Li, P. Houde *et al.*, 2014 Whole-genome analyses resolve early branches in the tree of life of modern birds. Science 346: 1320–1331. https://doi.org/10.1126/science.1253451
- Jawor, J., S. Linville, S. Beall, and R. Breitwisch, 2003 Assortative mating by multiple ornaments in northern cardinals (*Cardinalis cardinalis*). Behav. Ecol. 14: 515–520. https://doi.org/10.1093/beheco/arg041
- Jawor, J., and S. MacDougall-Shackleton, 2008 Seasonal and sex-related variation in song control nuclei in a species with near-monomorphic song, the northern cardinal. Neurosci. Lett. 443: 169–173. https://doi.org/ 10.1016/j.neulet.2008.07.085
- Kearse, M., R. Moir, A. Wilson, S. Stones-Havas, M. Cheung et al., 2012 Geneious Basic: an integrated and extendable desktop software platform for the organization and analysis of sequence data. Bioinformatics 28: 1647–1649. https://doi.org/10.1093/bioinformatics/bts199
- Kim, K., B. Jackson, H. Zhang, D. Toews, S. Taylor *et al.*, 2019 Genetics and evidence for balancing selection of a sex-linked colour polymorphism in a songbird. Nat. Commun. 10: 1–11.

- Kimball, R., 2006 Hormonal control of coloration, pp. 431–468 in Bird coloration. I. Mechanisms and measurements, edited by Hill, G., and K. McGraw. Harvard University Press, Cambridge, MA.
- Kraaijeveld, K., 2019 Genetic architecture of novel ornamental traits and the establishment of sexual dimorphism: insights from domestic birds.
 J. Ornithol. 160: 861–868. https://doi.org/10.1007/s10336-019-01645-y
- Li, H., and R. Durbin, 2011 Inference of human population history from individual whole-genome sequences. Nature 475: 493–496. https://doi.org/ 10.1038/nature10231
- Li, H., B. Handsaker, A. Wysoker, T. Fennell, J. Ruan et al., 2009 The sequence alignment/map format and SAMtools. Bioinformatics 25: 2078–2079. https://doi.org/10.1093/bioinformatics/btp352
- Linville, S., and R. Breitwisch, 1997 Carotenoid availability and plumage coloration in a wild population of northern cardinals. Auk 114: 796–800. https://doi.org/10.2307/4089305
- Linville, S., R. Breitwisch, and A. Schilling, 1998 Plumage brightness as an indicator of parental care in northern cardinals. Anim. Behav. 55: 119–127. https://doi.org/10.1006/anbe.1997.0595
- Lopes, R. J., J. D. Johnson, M. B. Toomey, M. S. Ferreira, P. M. Araujo et al., 2016 Genetic basis for red coloration in birds. Curr. Biol. 26: 1427–1434. https://doi.org/10.1016/j.cub.2016.03.076
- Mank, J., 2009 Sex chromosomes and the evolution of sexual dimorphism: lessons from the genome. Am. Nat. 173: 141–150. https://doi.org/10.1086/595754
- Matsumine, H., M. A. Herbst, S. H. Ou, J. D. Wilson, and M. J. McPhaul, 1991 Aromatase mRNA in the extragonadal tissues of chickens with the henny-feathering trait is derived from a distinctive promoter structure that contains a segment of a retroviral long terminal repeat. Functional organization of the Sebright, Leghorn, and Campine aromatase genes. J. Biol. Chem. 266: 19900–19907.
- McGraw, K., G. Hill, and R. Parker, 2003 Carotenoid pigments in a mutant cardinal: implications for the genetic and enzymatic control mechanisms of carotenoid metabolism in birds. Condor 105: 587–592. https://doi.org/ 10.1093/condor/105.3.587
- Meiklejohn, C. D., J. D. Coolon, D. L. Hartl, and P. J. Wittkopp, 2014 The roles of cis-and trans-regulation in the evolution of regulatory incompatibilities and sexually dimorphic gene expression. Genome Res. 24: 84–95. https://doi.org/10.1101/gr.156414.113
- Mukhopadhyay, N., B. Cinar, L. Mukhopadhyay, M. Lutchman, A. Ferdinand et al., 2007 The zinc finger protein ras-responsive element binding protein-1 is a coregulator of the androgen receptor: implications for the role of the Ras pathway in enhancing androgenic signaling in prostate cancer. Mol. Endocrinol. 21: 2056–2070. https://doi.org/10.1210/me.2006-0503
- Mundy, N. I., J. Stapley, C. Bennison, R. Tucker, H. Twyman *et al.*, 2016 Red carotenoid coloration in the zebra finch is controlled by a cytochrome P450 gene cluster. Curr. Biol. 26: 1435–1440. https://doi.org/10.1016/ j.cub.2016.04.047
- Nadachowska-Brzyska, K., C. Li, L. Smeds, G. Zhang, and H. Ellegren, 2015 Temporal dynamics of avian populations during Pleistocene revealed by whole-genome sequences. Curr. Biol. 25: 1375–1380. https:// doi.org/10.1016/j.cub.2015.03.047
- Paynter Jr, R.A., and R.W. Storer, 1970 Subfamily Emberizinae. Check-list of birds of the world, 13: 3–214.
- Peer, B. D., and R. W. Motz, 2014 Observations of a bilateral gynandromorph Northern Cardinal (*Cardinalis cardinalis*). Wilson J. Ornithol. 126: 778–781. https://doi.org/10.1676/14-025.1
- Provost, K., W. M. Mauck III, and B. T. Smith, 2018 Genomic divergence in allopatric Northern Cardinals of the North American warm deserts is linked to behavioral differentiation. Ecol. Evol. 8: 12456–12478. https:// doi.org/10.1002/ece3.4596
- Rice, W. R., U. Friberg, and S. Gavrilets, 2016 Sexually antagonistic epigenetic marks that canalize sexually dimorphic development. Mol. Ecol. 25: 1812–1822. https://doi.org/10.1111/mec.13490

- Rinn, J., and M. Snyder, 2005 Sexual dimorphism in mammalian gene expression. Trends Genet. 21: 298–305. https://doi.org/10.1016/ j.tig.2005.03.005
- Sackton, T., P. Grayson, A. Cloutier, Z. Hu, J. Liu et al., 2019 Convergent regulatory evolution and loss of flight in paleognathous birds. Science 364: 74–78. https://doi.org/10.1126/science.aat7244
- Schultz, M., S. Hagan, A. Datta, Y. Zhang, M. Freeman et al., 2014 Nrf1 and Nrf2 transcription factors regulate androgen receptor transactivation in prostate cancer cells. PLoS One 9: e87204. https://doi.org/10.1371/ journal.pone.0087204
- Seki, R., C. Li, Q. Fang, S. Hayashi, S. Egawa et al., 2017 Functional roles of Aves class-specific cis-regulatory elements on macroevolution of birdspecific features. Nat. Commun. 8: 14229. https://doi.org/10.1038/ ncomms14229
- Simão, F. A., R. M. Waterhouse, P. Ioannidis, E. V. Kriventseva, and E. M. Zdobnov, 2015 BUSCO: assessing genome assembly and annotation completeness with single-copy orthologs. Bioinformatics 31: 3210–3212. https://doi.org/10.1093/bioinformatics/btv351
- Smith, B., P. Escalante, B. Baños, A. Navarro-Sigüenza, S. Rohwer et al., 2011 The role of historical and contemporary processes on phylogeographic structure and genetic diversity in the Northern Cardinal, *Cardinalis cardinalis*. BMC Evol. Biol. 11: 136. https://doi.org/10.1186/ 1471-2148-11-136
- Toomey, M., C. Marques, P. Andrade, P. Araújo, S. Sabatino et al., 2018 A non-coding region near Follistatin controls head colour polymorphism in the Gouldian finch. Proceedings of the Royal Society B 285: 20181788. https://doi.org/10.1098/rspb.2018.1788
- Twyman, H., S. Andersson, and N. Mundy, 2018a Evolution of CYP2J19, a gene involved in colour vision and red coloration in birds: positive selection in the face of conservation and pleiotropy. BMC Evol. Biol. 18: 22. https://doi.org/10.1186/s12862-018-1136-y
- Twyman, H., M. Prager, N. I. Mundy, and S. Andersson, 2018b Expression of a carotenoid-modifying gene and evolution of red coloration in weaverbirds (Ploceidae). Mol. Ecol. 27: 449–458. https://doi.org/10.1111/ mec.14451
- Twyman, H., N. Valenzuela, R. Literman, S. Andersson, and N. I. Mundy, 2016 Seeing red to being red: conserved genetic mechanism for red cone oil droplets and co-option for red coloration in birds and turtles. Proceedings of the Royal Society B: Biological Sciences 283: 20161208. https:// doi.org/10.1098/rspb.2016.1208
- Wijchers, P. J., and R. J. Festenstein, 2011 Epigenetic regulation of autosomal gene expression by sex chromosomes. Trends Genet. 27: 132–140. https:// doi.org/10.1016/j.tig.2011.01.004
- Williams, T., and S. Carroll, 2009 Genetic and molecular insights into the development and evolution of sexual dimorphism. Nat. Rev. Genet. 10: 797–804. https://doi.org/10.1038/nrg2687
- Wright, S., and H. Fokidis, 2016 Sources of variation in plasma corticosterone and dehydroepiandrosterone in the male northern cardinal (*Cardinalis cardinalis*): II. Effects of urbanization, food supplementation and social stress. Gen. Comp. Endocrinol. 235: 201–209. https://doi.org/ 10.1016/j.ygcen.2016.05.020
- Yamaguchi, A., 1998 A sexually dimorphic learned birdsong in the Northern Cardinal. Condor 100: 504–511. https://doi.org/10.2307/ 1369716
- Zhang, G., C. Li, Q. Li, B. Li, D. Larkin *et al.*, 2014 Comparative genomics reveals insights into avian genome evolution and adaptation. Science 346: 1311–1320. https://doi.org/10.1126/science.1251385
- Zhao, D., D. McBride, S. Nandi, H. A. McQueen, M. J. McGrew *et al.*, 2010 Somatic sex identity is cell autonomous in the chicken. Nature 464: 237–242. https://doi.org/10.1038/nature08852

Communicating editor: A. Sethuraman