Title Page

5

Title: Dietary potato intake and risks of type 2 diabetes and gestational diabetes mellitus

Authors: Fang Guo^{a, b, c}, Qiang Zhang^{b, c, d}, Hong Jiang^{b, c}, Yuan He^e, Ming Li^f, Jinjun Ran^a, Jing Lin^c, Linwei Tian^{a,**}, Le Ma^{c,g,*}

Author Affiliations:

^a School of Public Health, The University of Hong Kong, Pok Fu Lam, Hong Kong SAR, China;
^b Key Laboratory of Shaanxi Province for Craniofacial Precision Medicine Research, College

 of Stomatology, Xi'an Jiaotong University, Xi'an, China;
 ^c School of Public Health, Xi'an Jiaotong University Health Science Center, Xi'an, China;
 ^d Department of Biomedical Engineering, The Hong Kong Polytechnic University, Hung Hom, Hong Kong SAR, China;

^eNational Human Genetic Resources Center, National Research Institute for Health and Family

15 Planning, Beijing, China;

^fCentre for Population Health Research, University of South Australia, Adelaide, Australia; ^gKey Laboratory of Environment and Genes Related to Diseases (Xi'an Jiaotong University), Ministry of Education of China, Xi'an, China

20 * Corresponding Author. School of Public Health, Xi'an Jiaotong University Health Science Center, 76 Yanta West Road, Xi'an, Shaanxi, 710061, China.

** Corresponding Author. School of Public Health, The University of Hong Kong, Pok Fu Lam, Hong Kong SAR, China.

25 E-mail address: male@mail.xjtu.edu.cn (L. Ma), linweit@hku.hk (L. Tian).

Abstract:

30

Background & aims: Evidence regarding associations between potato consumption and type 2 diabetes (T2D) and gestational diabetes mellitus (GDM) risks is accumulating. This study aims to synthesize the evidence by conducting a meta-analysis of available studies.

- *Methods:* PubMed, Web of Science, EMBASE and Cochrane Library were searched (up to August 2020) to retrieve all eligible studies on the associations of interest. The risk estimates with 95% confidence intervals (CIs) were summarized using random- or fixed-effects model based on heterogeneity. Meta-analyses were performed for East and West regions separately.
- 35 Dose-response relationship was assessed using data from all intake categories in each study. *Results:* A total of 19 studies (13 for T2D; 6 for GDM) were identified, including 21,357 T2D cases among 323,475 participants and 1,516 GDM cases among 29,288 pregnancies. Meta-analysis detected a significantly positive association with T2D risk for total potato (RR: 1.19 [1.06, 1.34]), baked/boiled/mashed potato (RR: 1.08 [1.00, 1.16]), and French fries/fried potato
- 40 (RR: 1.33 [1.03, 1.70]) intakes among Western populations. Dose-response meta-analysis demonstrated a significantly increased T2D risk by 10% (95% CI: 1.07, 1.14; *P* for trend<0.001), 2% (95% CI: 1.00, 1.04; *P* for trend=0.02) and 34% (95% CI: 1.24, 1.46; *P* for trend<0.001) for each 80 g/day (serving) increment in total potato, unfried potato, and fried potato intakes, respectively. As for GDM, summarized estimates also suggested a higher
 45 though non-significant GDM risk for total potato (RR: 1.19 [0.89, 1.58]), and French fries/fried potato (RR: 1.03 [0.97, 1.09]) intakes in Western countries. In the dose-response meta-analysis, a significantly increased GDM risk was revealed for each daily serving (80g) intakes of total potato (RR: 1.22; 95% CI: 1.06, 1.42; *P* for trend=0.007) and unfried potato (RR: 1.26; 95% CI: 1.07, 1.48; *P* for trend=0.006).

50 *Conclusions:* This study suggests that higher potato intake is associated with higher T2D risk among Western populations. The positive relationship presents a significant dose-response manner. Wisely controlled potato consumption may confer potential glucometabolic benefits.

Keywords:

Potato intake, Type 2 diabetes, Gestational diabetes mellitus, Meta-analysis

55 Abbreviations:

T2D, type 2 diabetes; GDM, gestational diabetes mellitus; GI, glycemic index; GL, glycemic load; RR, relative risk; OR, odds ratio; HRs, hazard ratios; CIs, confidence intervals; BMI, body mass index; NOS, Newcastle-Ottawa Scale; FFQ, food frequency questionnaire; DAGS, direct acyclic graphs.

1. Introduction

The prevalence of type 2 diabetes (T2D) has reached the epidemic level globally [1]. It is projected that one-tenth of people will suffer from this condition by 2030 [2]. Meanwhile, gestational diabetes mellitus (GDM), a hyperglycemia clinical entity first diagnosed during

65 pregnancy [3], affects almost 17.0 million births (13.2%) worldwide in 2019 [2]. As T2D and 65 its numerous complications predispose individuals to cardiovascular diseases and premature 66 deaths [1], GDM *per se* could translate into inter-generational adverse health outcomes 67 including increased T2D risk for both mothers and offspring, forming a vicious cycle [4]. Given 68 the substantial relevance of GDM with T2D and their similar pathophysiologic process [5], it 70 would be intriguing and crucial to clarify possible common risk factor for both diseases. We 70 envisage that widespread prevention of T2D and GDM could consequentially decrease the 71 huge worldwide health/economic burden in total [6]. In both dysglycemia conditions, lifestyle 72 factors and dietary habits have been elucidated as important modifiable determinants of risk [7, 8]. Yet, more research is still needed to further examine relevant agents that bear public health

75 significance.

80

85

Potatoes, one of the most popular staple foods, provide a significant proportion of energy in many cultures' diet [9]. In the U.S. National Guideline of Healthy Eating (MyPlate) and Special Supplemental Nutrition Program for Women, Infants, and Children (WIC), potato is rather grouped as a vegetable [10, 11]. Potatoes can, admittedly, be a good source of key nutrients including potassium, vitamin C, and magnesium [12]. However, unlike other vegetables such as green leafy vegetables and legumes that offer overt health benefits, the role of potato consumption in human health still lacks consensus [13]. It is critical that potato primarily contains starches, the intake of which in general leads to a high glycemic index (GI) and glycemic load (GL) [13, 14]. And a high GI/GL diet is an established risk factor for both T2D and GDM [15, 16]. Evidence linking potato intake with risks of T2D and GDM has been

accumulating over the past decade; however, both the magnitude and direction of their reported estimates vary widely and greatly [17-20]. A recent meta-analysis of cohort studies concluded that higher total potato intake was associated with an increased risk of T2D; however, the likely divergent estimates for potato subtypes and the heterogeneity of association in different subgroups were not examined [21]. The distribution of potato intake levels differs substantially among different geographical regions. The highest potato intake levels in low potato intake countries are equal to low-moderate potato intake levels in high potato intake countries. It is, therefore, imperative that further and elaborate synthesis of the current evidence be performed, in an effort to dissect the ambiguous literature and also communicate the health message to healthcare practitioners, policymakers, and the general public (especially the high-risk population and women of childbearing age).

Herewith, we aimed to comprehensively summarize the results from studies examining the association of habitual potato consumption and the risks of T2D as well as GDM, using a dose-response meta-analysis approach. We also examined the possible variations in effect estimates by different potato types and other baseline variables.

2. Methods

100

2.1 Data sources and search

We conducted a systematic literature search for relevant studies examining the associations
between potato intake and the risks of T2D and GDM. The electronic databases MEDLINE
through PubMed (January 1950 - August 2020), ISI Web of Science (January 1956 - August 2020), EMBASE (January 1947 - August 2020), and Cochrane Library (January 1945 - August 2020) were searched based on the query syntax in the Supplemental Methods (Online Search Strategy). Publication language was not restricted. To identify additional studies, we further
manually screened the references cited by retrieved articles and relevant reviews. Experts in

the field were also contacted to identify any unpublished or ongoing studies.

2.2 Study selection

The following criteria were applied to select eligible studies: 1) the study was a cohort, casecontrol or cross-sectional design; 2) the outcome of interest was T2D or GDM; 3) main

- exposures were potato (unspecified), baked, boiled or mashed potato, or French fries or fried potato; 4) hazard ratios (HRs), relative risks (RRs), or odds ratios (ORs) with corresponding 95% confidence intervals (CIs) were available, or can be derived; and 5) multivariable adjustment was performed in statistical analyses. Studies did not clearly distinguish potatoes from other tubers were excluded. When multiple reports from the same study were identified,
- 120 we used the results with the most complete and/or recently updated data. Two authors (F.G. and Q.Z.) independently screened all studies by title or abstract and then by a full-text evaluation using a standardized approach. Any disagreements were resolved by group discussions with senior investigators (L.M.).

2.3 Data extraction and quality assessment

The following data were extracted from each eligible study: the first author, publication year, country of origin, study name, follow-up duration (for cohort studies), participant characteristics (age, gender, and body mass index [BMI]), number of participants and events/cases, dietary assessment tool, categories of potato consumption, outcome ascertainment method, diagnostic criteria, risk estimates with corresponding 95% CIs, and covariates adjusted. For studies that provided several effect estimates, we extracted the estimates from the full multivariable model. When a study only provided estimates for individual potato food with specified cooking methods, we pooled data for specific potato foods. And when calculating the study estimate for total potatoes, we combined the subtype-specific estimates with those for total potatoes in other studies. If studies reported potato intake in servings or times per day, week, or month, the value was converted into grams per day (g/d)

based on the portion size specified in the publications [18, 22]. Otherwise, we assumed that the serving size was 80 g for all potato foods [23]. Leading authors were contacted for information that was incomplete or not reported.

We also extracted the key indicators of study quality and assessed the risk of bias according
to the Newcastle-Ottawa Scale (NOS) [24]. This scale is composed of items of the quality of
studies based on the following 3 aspects: selection of study groups (4 items), comparability (1
item), and ascertainment of exposure or outcome (3 items). A "star system" (range: 0-9) is
utilized, with a higher score representing a higher quality. Studies with a score of 0-4, 5-7, or
8-9 points were considered as being of low, moderate, and high quality, respectively. All data
were independently extracted and evaluated by two authors (F.G. and Q.Z.) using an electronic form, with discrepancies resolved through discussion.

2.4 Data synthesis and analyses

We pooled risk estimates and 95% CIs from each contributing study. Heterogeneity between studies was determined with Cochran's Q test and quantified by I^2 statistic. In case a significant 150 heterogeneity existed (P < 0.10 or $I^2 > 50\%$), the pooled estimates were calculated using a random-effects model; otherwise, a fixed-effects model was appropriately chosen. Forest plots were utilized to visually assess the effect estimates and corresponding 95% CIs across studies. In view of the notable geographical difference in dietary cultures, we evaluated the regionspecific (West & East) association for T2D and GDM outcomes, respectively. In the present 155 study, we adopted the definition of culture that considers East Asia and the Middle East as Eastern countries; Russia, Europe, the Americas, Australia and New Zealand as Western countries [25]. We also examined specific associations for individual potato foods, including baked, boiled or mashed potatoes and French fries or fried potatoes), since cooking processes and ingredients added during cooking may play a role in the associations of interest [26]. In 160 addition, subgroup analyses by study design (cohort vs. case-control or cross-sectional), gender

(female *vs.* male *vs.* both), BMI status (<25 kg/m² *vs.* ≥25 kg/m²), number of cases (<1000 *vs.* ≥1000), dietary factor adjustment (yes *vs.* no), study quality (moderate *vs.* high), as well as duration of follow-up (for cohort study: <10 years *vs.* ≥10 years) were conducted for potato-T2D association. As for GDM outcome, potential moderators including maternal age (<30 years *vs.* ≥30 years), pre-pregnancy BMI status (<25 kg/m² *vs.* ≥25 kg/m²), incidence rate (<8% *vs.* ≥8%), timing of diet assessment (pre-pregnancy *vs.* peri- or during-pregnancy), and adjustment for parity (yes *vs.* no) were explored.

To evaluate the dose-response relationships between potato consumption and T2D as well as GDM, we first allocated the midpoint (median/mean level) of potato intake to each study arm (the term 'study arm' refers to the various intake categories shown in original articles). In the case of open-ended categories, the consumption was calculated by assuming the width of interval to be the same as the adjacent category. For binary intake variables, we assigned a score of 0.8*cutoff point to the lower category, and 1.2*cutoff point to the higher category, as suggested by Berlin et al [27]. Then, we calculated the covariance of risk estimates using the number of events and participants in each study arm and used the inverse of variance/covariance matrix as study weight in the parametric analysis [28]. If numbers of participants and cases were not provided, we used the average number of categories) [18, 29]. A 2stage hierarchical regression model was applied to conduct the dose-response meta-analysis

180 (Stata MKSPLINE and GLST commands) [30, 31].

165

Finally, sensitivity analyses were performed by sequentially removing one study at a time and recalculating the pooled estimates to evaluate whether the results were significantly influenced by a single study. If the removal of any study either changed the significance level of summary association or altered the nominal effect size by 10% or more, it was deemed as

185 being influential. Potential publication bias was evaluated with a visual inspection of funnel

plots and quantitative Egger's and Begg's regression tests (each significant at P < 0.10). If publication bias was detected, we applied trim and fill method to test the number of "missing" studies and adjust the summary estimates. A two-sided *p*-value of less than 0.05 was considered statistically significant. All statistical analyses were conducted by using STATA software (version 10.2; STATA Corp., College Station, TX, USA).

190

3. Results

Our search strategy resulted in 8,657 potentially relevant citations (3,130 from PubMed, 2,381 from ISI Web of Science, 2,109 from EMBASE, and 1,037 from Cochrane Library), of which

2,010 duplicates were initially excluded (Figure 1). After screening titles and abstracts, 6,524 195 records were further removed, leaving 123 articles retrieved for full-text review. Of note, the study of Villegas et al. (2007) who reported the T2D risk associated with potato intake quintiles, was excluded due to unavailability of 95% CIs of the point estimates [32]. Finally, 16 full-text articles that met the inclusion criteria, together with 1 additional record identified by manual 200 search, contributed to the quantitative synthesis in our meta-analysis (19 studies in total: 13 for

T2D and 6 for GDM).

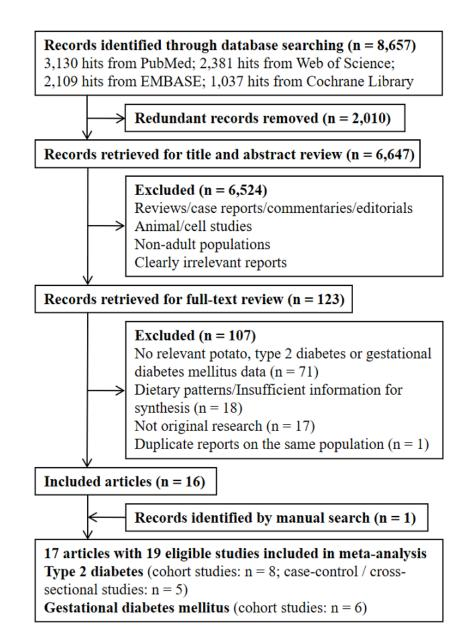


Figure 1. Flow diagram of literature search and screening

3.1 Study characteristics

- The 13 identified studies concerning T2D (8 prospective cohort [17, 18, 22, 29, 33, 34], 1 casecontrol [35], and 4 cross-sectional studies [36-39]) included a total of 323,475 participants and 21,357 T2D cases (**Table S1** and **Table S2** in the Supplement). Among these studies, eight populations were from Western countries (Finland, the United States, Australia, Germany, and United Kingdom), and three were from Eastern countries (China, Iran, and Saudi Arabia).
- 210 Besides one hospital-based case-control study and four volunteer-based (i.e., nurses and health

professionals) cohort studies, all other studies were population-based including general population from the study area. Nine studies enrolled both sexes, three consisted exclusively of women, and one included only men. The duration of follow-up in cohort studies ranged from 4 to 26 years. T2D was self-reported and then confirmed in six studies, whereas other studies

215 identified cases by either linking health-care department records or assessing blood samples. Food intake was measured through food frequency questionnaire (FFQ) in 11 studies and dietary history interview in 2 studies. Potato consumption varied substantially across study populations, with the highest categories of potato intake ranged from 55.5 g/d to 339.6 g/d. Established risk factors for T2D were adjusted in the multivariable models, including age
220 (n=13), BMI (n=11), family history of diabetes (n=11), energy intake (n=7), physical activity (n=9), smoking (n=7), alcohol drinking (n=7), other dietary factors (n=8), and gender (n=9). The quality assessment ratings for T2D studies were presented in Table S4 and Table S5. The study-specific quality scores ranged from 5 to 9, with eleven studies being rated as high quality.

The 6 studies pertaining to GDM were all cohort studies [19, 20, 40-43], among which two

papers have focused on the same population but examined different potato types [20, 40]. An overview of the study characteristics is shown in Supplementary Table S3. In total, 1,516 GDM cases and 29,288 pregnancies were involved. Of these studies, three populations were from Western countries (the United States and Iceland), and three were from Eastern countries (China and Iran). While one study included nurses as the population, other studies were hospital-based to recruit participants. All publications were written in English, except for the one in Chinese [43]. The average age of mothers ranged from 26.7 to 32.8 years old. The length of follow-up duration ranged from 1 to 12 years. GDM diagnosis was all confirmed in the maternal medical records. While five studies applied FFQ to measure food intake, one used 4-day weighed food records. Three studies assessed pre-pregnancy (previous year) habitual consumption of potatoes, but three other ones concerned peri-conception or during-pregnancy

dietary intakes. Their potato consumption levels showed a large variance, ranging from 25.7 g/d to 128.6 g/d in the highest intake group. Commonly adjusted covariates and potential confounders in each multivariable model included age (n=6), pre-pregnancy BMI or weight (n=5), family history of diabetes (n=5), energy intake (n=5), physical activity (n=4), other dietary factors (n=5), and parity (n=2). **Table S6** provided the quality assessment details for GDM studies and all 6 studies were rated as high quality (\geq 8 score).

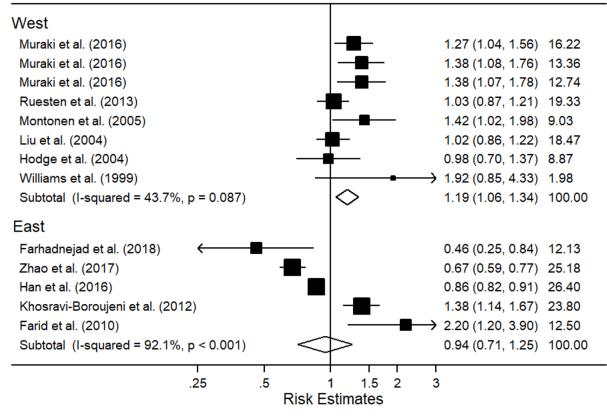
3.2 Association between total potato intake and T2D

240

245

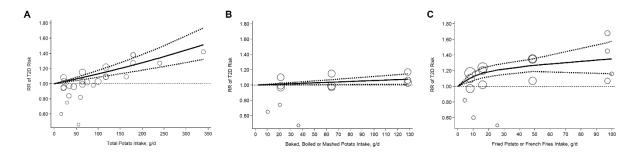
Of the 13 studies regarding the association between potato consumption and T2D risk, eight were from Western countries, among which 7 studies observed a positive association but only 4 of them reached statistical significance. Summary of the effect estimates for Western populations generated a significant 19% increase in T2D risk for higher total potato intakes (RR: 1.19 [1.06, 1.34]; **Figure 2**), with modest heterogeneity (I^2 =43.7%; P=0.09) detected. Five studies were conducted in Eastern countries. Of them, 3 studies reported a significantly inverse effect estimate, yet the other two were in the positive direction. In contrast with Western

populations, a non-significant overall estimate for T2D risk associated with potato consumption (RR: 0.94 [0.71, 1.25]; Figure 2) was observed among Eastern populations, with substantial between-study heterogeneity (*I*²=92.1%; *P*<0.001). Then, the linear dose-response analysis suggested a significant 10% increase in T2D risk for per 80 g/day (approximately one serving) increase in total potato intake (RR: 1.10 [1.07, 1.14]; *P* for trend<0.001; *P* for non-linearity=0.14; Figure 3).



260

Figure 2. Forest plot of type 2 diabetes risk associated with total potato intake for West & East geographical regions based on random-effects meta-analysis. Squares represent study-specific risk estimates (RR/ORs), with the size reflecting their statistical weight. The diamond represents the pooled effect size with 95% confidence interval (CI). The percentage of heterogeneity due to between-study variation is shown by I^2 value.



265

Figure 3. Dose-response analysis for associations of type 2 diabetes risk with total potato intake (**A**; *P* for trend<0.001; *P* for non-linearity=0.14), baked/boiled/mashed potato intake (**B**; *P* for trend=0.02; *P* for non-linearity=0.84), and fried potato/French fries intake (**C**; *P* for trend<0.001; *P* for non-linearity<0.001) in prospective cohort studies. Solid lines represent weighted relative risk on all data points; dashed lines are the corresponding 95% confidence interval. Size of circle is proportional to its statistical weight.

270 **3.3 Association between individual potato foods and T2D**

Five studies reported the association between consumption of baked, boiled or mashed potatoes and risk of T2D, and two of them was statistically positive [34]. When limiting the meta-analysis in Western countries, the synthesized effect size was marginally significantly positive (RR: 1.08 [1.00, 1.16], P = 0.06; **Figure 4**) with little between-study heterogeneity ($I^2=0.0\%$;

275 P=0.37). Rather, for Eastern countries, the association was non-significantly negative using a random-effects model (RR: 0.84 [0.29, 2.40]; Figure 4). Then, the analytical model based on all intake categories from each study showed a significantly positive linear dose-response relation between baked, boiled or mashed potato consumption and T2D risk (RR for per 80 g/d increment: 1.02 [1.00, 1.04]; *P* for trend=0.02; *P* for nonlinearity=0.84; Figure 3).

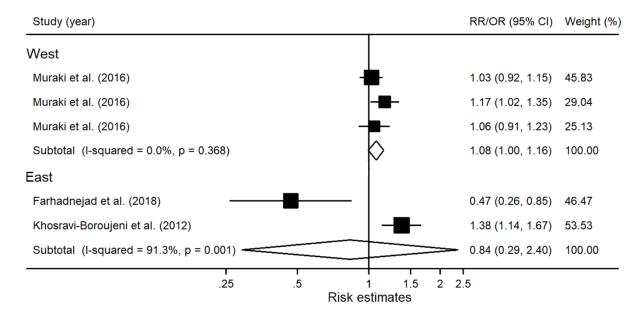


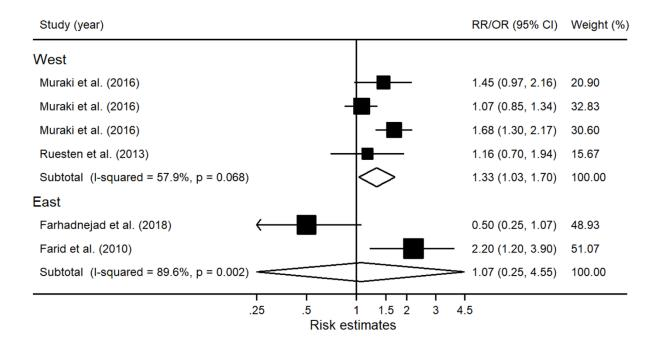
Figure 4. Forest plot of type 2 diabetes risk associated with baked, boiled or mashed potato intakes for West & East geographical regions based on random-effects meta-analysis. Squares represent study-specific risk estimates (RR/ORs), with the size reflecting their statistical weight. The diamond represents the pooled effect size with 95% confidence interval (CI). The percentage of heterogeneity due to between-study variation is shown by I^2 value.

285

280

Six studies examined the relationship between intake of fried potatoes or French fries and the risk of developing T2D [17, 34], of which two studies reported a significantly elevated risk [17]. The pooled RR for T2D comparing extreme intake categories among Western studies was

significantly positive (RR: 1.33 [1.03, 1.70]; Figure 5) with moderate heterogeneity detected
(*I*²=57.9%; *P*=0.07). By contrast, the summary risk estimate for Western countries lacked statistical significance (RR: 1.07 [0.25, 4.55]; Figure 5) and showed great heterogeneity (*I*²=89.6%; *P*=0.002). In the dose-response meta-analysis, significant nonlinearity was detected (*P* for non-linearity<0.001; Figure 3), with an also significant 34% increase in T2D risk for each 80 g/day increment in fried potato or French fries intake (RR: 1.34 [1.24, 1.46]; *P* for trend<0.001).



300

Figure 5. Forest plot of type 2 diabetes risk associated with French fries or fried potato intakes for West & East geographical regions based on random-effects meta-analysis. Squares represent study-specific risk estimates (RR/ORs), with the size reflecting their statistical weight. The diamond represents the pooled effect size with 95% confidence interval (CI). The percentage of heterogeneity due to between-study variation is shown by I^2 value.

3.4 Association between total potato intake and GDM

Among the cohort studies on the analysis of total potato (or its subtype) intake with risk of GDM, three were performed in Western countries. Summary of the studies conducted in
Western countries yielded a positive effect size (RR: 1.19 [0.89, 1.58]; Figure 6) despite lack of statistical significance. While, the overall association for Eastern populations was non-

significant with a quite wide CI (RR: 0.84 [0.41, 1.72]; Figure 6) given significant heterogeneity ($I^2=79.8\%$; P=0.03). By further fitting the restricted cubic spline model, we found a linear dose-response relation between total potato exposure and GDM incidence (P for nonlinearity=0.95): for each 80 g/day increase in total potato intake, the risk of GDM was heightened by 22% (RR: 1.22 [1.06, 1.42]; *P* for trend=0.007; Figure 7).

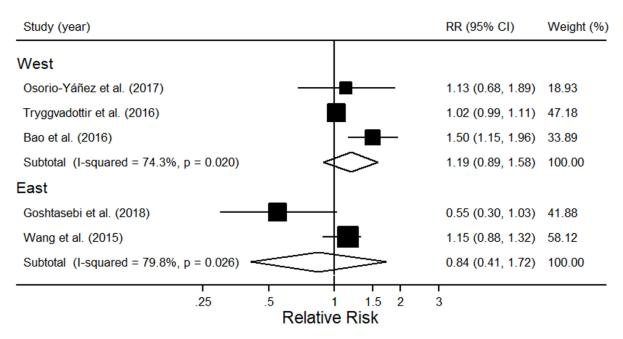


Figure 6. Forest plot of gestational diabetes risk associated with total potato intake for West & East



310

geographical regions based on random-effects meta-analysis. Squares represent study-specific relative risks (RRs), with the size reflecting their statistical weight. The diamond represents the pooled RR with 95% confidence interval (CI). The percentage of heterogeneity due to between-study variation is shown by I^2 value.

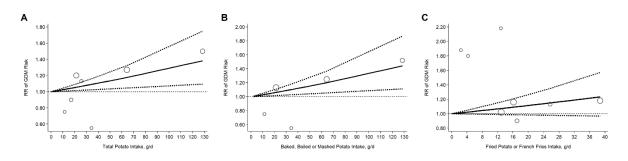


Figure 7. Dose-response analysis for associations of gestational diabetes risk with total potato intake (A; P for trend=0.007; P for non-linearity=0.95), baked/boiled/mashed potato intake (B; P for trend=0.006; P for nonlinearity=0.96), and fried potato/French fries intake (C; P for trend=0.09; P for non-linearity=0.69) in prospective cohort studies. Solid lines represent weighted relative risk on all data points; dashed lines are the corresponding 95% confidence interval. Size of circle is proportional to its

statistical weight.

325 **3.5** Association between individual potato foods and GDM

Of the six studies identified, only two studies specifically reported the association between baked, boiled or mashed potato intakes and the GDM risk. Of them, one estimate from the US was statistically positive [19], while the other from Iran was non-significantly negative [20]. The limited number of studies restrained us from generating specific summary estimates for

West/East areas. Then, the linear dose-response analysis did show a significant 26% increase in GDM risk for per 80 g/d increment in baked, boiled or mashed potato consumption (RR: 1.26 [1.07, 1.48]; *P* for trend=0.006; *P* for nonlinearity=0.96; Figure 7).

Four prospective studies evaluated the association between French fries or fried potato exposure and the maternal risk of GDM [19, 40-42]. Three of them were conducted among

- Western populations reporting a non-significantly positive relationship. Meta-analysis of these results also showed an increased yet non-significant risk of GDM for the West group (RR: 1.03 [0.97, 1.09]; $I^2=0.0\%$; *P* for heterogeneity=0.53). Further, testing for dose-response using all included studies showed a 54% (RR for per 80 g/d: 1.54 [0.93, 2.54]; *P* for trend=0.09), albeit lacking statistical significance, increase in the risk of GDM for every serving increment of fried
- 340 potato intake (*P* for nonlinearity=0.69; **Figure 7**).

3.6 Subgroup and sensitivity analyses

345

Subgroup analyses for potato-T2D association did not show significant effect modification by study deign, gender, BMI, number of cases, adjustment for dietary factors, or study quality (all *P* for meta-regression>0.05; **Table 1**). Nevertheless, the median length of follow-up was detected as a significant moderator, partly explaining the between-group heterogeneity among cohort studies (*P* for meta-regression=0.02). Compared with studies of shorter follow-up durations (RR: 0.95 [0.79, 1.15]), those with follow-up of \geq 10 years pooled a significantly positive association of potato intake with T2D risk (RR: 1.34 [1.19, 1.52]). Sensitivity analyses by removing each study from the synthesis did not alter the significance or direction of 350 association.

In the subgroup analyses regarding GDM, none of the proposed moderators including demographic and study-specific methodological variables seemed to modify the pooled effect estimate significantly (all *P* for meta-regression>0.05; **Table 2**). Of particular note, a positive association between potato intake and GDM risk was significantly shown in the subpopulation of an advanced maternal age (RR: 1.41 [1.12, 1.79]) or with a normal pre-pregnancy weight (RR: 1.25 [1.08, 1.46]), but not in their younger or overweight counterparts. Sensitivity analyses showed that excluding any single study would not qualitatively change the overall results.

3.7 Publication bias

355

For potato-T2D meta-analysis, visual inspection of potential publication bias using a funnel plot demonstrated evidence of slight asymmetry around the central measure of pooled effect (Figure S1). Although the *Begg's* test was non-significant (*P*=0.86), the *Egger's* tests stood marginally significant (*P*=0.04) showing the presence of publication bias. Then, the trim-and-fill procedure was performed to detect the probably missing studies and thereby counteract
such bias (Figure S2). By recalculating the overall estimate based on both the observed and the 2 imputed studies, we found that the corrected estimate (RR: 1.05 [0.90, 1.23]) did not alter the significance of association with only limited attenuation of the original effect size (RR: 1.10 [0.94, 1.30]). For potato-GDM meta-analysis, the funnel plot was visually symmetric, and neither the *Begg's* (*P*=0.81) nor *Egger's* tests (*P*=0.72) suggested the statistical evidence of publication bias (Figure S3).

4. Discussion

4.1 Summary of the findings

In this comprehensive meta-analysis, we included 19 observational studies providing quantitative estimates of the associations between habitual intake of potato foods and risks of T2D as well as GDM. The region-specific summary estimates consistently showed a more pronounced positive association of potato and its subtype intakes with T2D risk in Western countries. Then, the dose-response meta-analysis yielded a 10% and 22% increase in risks of T2D and GDM, respectively, for every 80g/day increment in total potato intake. For individual potato_types_stronger_positive_associations_were_found_for_consumption_of_fried

380 potato types, stronger positive associations were found for consumption of fried potatoes/French fries with T2D risk.

4.2 Relation to previous epidemiological evidence

This meta-analysis, so far as we know, is the first to review and pool the existing evidence for potato intake and the GDM risk. Moreover, we identified more eligible studies and conducted more detailed analyses than the previous meta-analysis work on the T2D outcome [21, 44]. Not surprisingly, there exist striking connections between GDM and T2D, with respect to etiopathogenesis (reduced insulin sensitivity alongside inadequate insulin secretion) and risk factors [5, 45]. Therefore, by examining the T2D and GDM outcomes simultaneously, our study could contribute to a more comprehensive overview of potato food consumption involved

in the development of hyperglycemia diseases.

The findings of this meta-analysis are mostly in line with previous literatures. In general, the studies conducted among Western populations and those focusing on Western dietary patterns (cooked potato included) have showed that intake of potatoes or French fries could relate positively to insulin resistance, T2D, and GDM risks [38, 46, 47]. On the contrary, a population-based prospective study of 64,227 Chinese women observed a moderately reduced T2D risk for higher potato intake quintiles [32]. These results are consistent with our findings of a potentially harmful impact of potato consumption on T2D and GDM outcomes; however, the strength of the association of potato intake with T2D appeared to be slightly stronger for

Western populations than that for Eastern populations. The difference between Eastern and

- Western populations could be due to potato intake, cooking methods or dietary patterns. In particular, daily potato intake among Chinese ethnic group in New York population was reported to be 2 to 3 times lower than that among other racial subgroups [48], which is also supported by our analysis that the average intake level of potatoes was 43.5 g/d in Eastern countries and 100.8 g/d in Western countries. These inconsistent associations may be explainable by the distinct ways in which the potatoes are typically prepared. In most Western
- countries, potatoes are consumed as staple, with nearly two-thirds of them deep-fried as French fries, potato chips, and/or other processed products [49]. In China and similar Eastern countries, stir-fry cooking is the common cooking methods for potatoes [50]. In addition, it is likely that numerous foods may have interactive or synergistic effects on glucose metabolism. As a staple
- 410 food consumed in Eastern countries, refined grain was associated with a higher risk of T2D; therefore, it is possible that the true adverse effects of potato were masked by dietary patterns with high intake of refined grain potentially [51]. Further research is warranted to clarify the associations across populations and to elucidate the underlying mechanism.

4.3 Potential mechanisms

- The overall unfavorable effect of potato consumption on a diabetic state in the dose-response manner is biologically plausible. As a starch-rich food, hot instant potatoes can have a high GI at the range of 70 to 100 [52]. In the Western diet, potatoes are primarily served or consumed hot as a staple food and are therefore a significant contributor to total GL [9]. A high-GI or GL diet has been accused as an important risk factor for T2D and GDM development [16, 53]. The
- 420 postprandial hyperglycemia induced by habitual consumption of high-GI food, could overstimulate insulin secretion, induce oxidative stress and inflammatory injury to pancreatic β cells, as well as cause glycosylation of key enzymes responsible for glucose homeostasis, thereby leading to β -cell dysfunction or exhaustion and, in the long run, occurrence of T2D [54,

55]. As for GDM, pregnancy in its own right is a stressor to the maternal blood glucose

- 425 metabolism, formulating a certain degree of insulin resistance and fasting hyperinsulinemia, so as to ensure adequate energy supply for the fetus development [56]. Hence, the gestation period should be a sensitive window when food with a high GI, compared to low GI, could tip the natural balance and contribute to a mother's propensity for developing GDM [16, 57]. Notably, our subgroup finding of a larger effect size among mothers of advanced maternal age indicates 430 that they may be more susceptible to the unfavorable impact of high potato consumption.
- Evidence from animal models of rats also showed that feeding a high glycemic diet can detrimentally affect parameters of glucose homeostasis [58].

Furthermore, high potato diets could cause T2D through a potential mechanism of lipotoxicity. About five hours after consuming high-GI potatoes, low metabolic fuel state in

- vivo can trigger a counter-regulatory hormone response to maintain euglycemia, via activating gluconeogenic pathways and increasing free fatty acid concentrations [55]. This would reduce insulin-stimulated glucose uptake in target tissue, exacerbate insulin resistance and thus lead to glucose intolerance [59]. Another mechanism that could contribute to an elevated risk of T2D and GDM is that potatoes, as a tuber plant, might contain more toxic metals such as cadmium (Cd) than other most-consumed vegetables [60]. These toxic metals might disrupt
- enzymes kinetics and glucose uptake, result in dysfunction of the pancreatic β -cell, and increase oxidative stress and inflammatory markers, which thereby propel an individual toward a dysglycemia and hyperglycemia health outcome (viz., developing T2D and GDM), especially among the genetically predisposed population [61, 62].
- In addition to those direct hypotheses regarding glucose metabolism, a likely candidate agent that mediates the unfavorable effects of potato consumption on T2D or GDM risk is weight gain. By following up a population of 120,877 American adults, Mozaffarian et al. demonstrated a modestly direct association between an increased daily serving of potatoes and

4-year weight gain (1.28lbs) [63]. It is possible that habitually excessive potato consumption could further undermine glucose metabolism, impair insulin sensitivity and subsequently, 450 increase the risk of T2D or GDM occurrence through promoting weight gain [64, 65]. What striking in our results is the magnitude of total potato impact from subgroup analyses: stronger significantly-positive estimates for T2D and GDM were consistently shown in the subpopulation with a baseline BMI or pre-pregnancy BMI <25kg/m²; in contrast, the 455 associations of interest were neutral among the overweight or obese strata. By referring to the direct acyclic graphs (DAGs) tool to guide our causation assuming a true mediator effect of higher BMI, weight stratification (adjustment) in this scenario might in part neutralize the total unadjusted risk estimate to the direct effect size or cause a collider-stratification bias (viz., selection bias arising as a result of conditioning on a shared effect) [66, 67]. Simply put, some 460 unmeasured exposure interactions with the intermediate variable may be introduced to override or cover the effects of potato consumption on diabetes in the overweight subgroup.

Our current study suggested that the associations were heterogeneous between intake of different potato foods in that the positive association was largely stronger for fried potatoes/French fries. It has been demonstrated that frying with oil can significantly increase the energy density of potatoes even though they have a relatively lower GI and higher resistant starch/fiber content than other cooked variants [26]. For example, large baked potatoes could contain approximately 300 calories, whereas energy intake from fried potatoes with a similar portion size may double [68]. In addition, in Western countries partially-hydrogenated oils that contain a substantial amount of *trans* fat were widely used to fry foods, including potatoes, before the use of *trans* fat was phased out in the past decade. *Trans* fat intake was clearly associated with an increased risk of T2D in humans [69]. As for the non-significant dose-response relationship between fried potato and GDM risk, a premature explanation goes that

sophisticated cooking methods (e.g., vacuum frying or using enriched oils) may be specially

applied to minimize the side effects of French fries and potato chips for the sake of a healthy

475 pregnancy [70]. Further studies are warranted to establish the underlying discrepant mechanisms.

4.4 Strengths and limitations

In the current study, we conducted a comprehensive and detailed meta-analysis of the associations by a wide variety of potential moderators. Of particular importance is the divergent

- 480 findings for West and East regions, which could provide insights for researchers to further examine such intriguing differences and convey more straightforward message to readers. Moreover, the dose-response analysis enabled us to examine the shape of this relationship and the linear association between potato consumption and outcome risk lent further support to the causal interpretation.
- On the other hand, this meta-analysis has some limitations that are worth discussing. First, certain synergistic or antagonistic effect may exist among different dietary components (i.e., accompanying or substituting food items). Although we considered effect estimates from the full multivariable model, we could not rule out the influence of potential synergistic effects of potato and food items on T2D and GDM risks. Second, most studies relied on FFQs to assess the intake of potatoes, which could have introduced measurement error and misclassification. However, most included studies are of a prospective design, where measurement errors in dietary assessments are more likely to be non-differential and therefore attenuate true associations toward the null. Third, only a limited number of eligible studies were identified for both disease outcomes, and even fewer studies had particularly distinguished specific potato 495 cooking methods (i.e., fried *vs.* unfried potatoes); this subsistent issue to some degree restricted
- our power when interpreting the summary results. Hence, our meta-analysis should be a call for more well-designed studies from different populations who may prepare or consume potatoes differently across the globe, which not surprisingly, will contribute to a better and

profound knowledge of the relationship between potato intake and incidence risk of T2D and

500 GDM. Lastly, although we detected low amount of publication bias in the potato-T2D metaanalysis, possibly due to the exclusion of study without variance estimates, the trim and fill technique evidenced that the impact of such bias on the overall results was rather limited.

4.5 Implications and recommendations

Evidence from the current meta-analysis, though still limited, suggests that habitual high intake 505 of potato foods may predispose individuals to a higher risk of developing T2D and GDM. Nevertheless, caution should be exercised when interpreting our findings. Considering potato has been an affordable and the most popular staple food for many hundreds of years, it is impractical and inexpedient to kick out the potato, otherwise nutritious food (e.g., a good source of minerals and vitamins), from the daily diet. As the previous research discussed, the

- 510 GI and nutrient content (e.g. phenolic compounds) of potatoes are substantially associated with the cooking techniques [26] and potato cultivars [71]. Specifically, deep-frying the potatoes may compromise the diet quality by introducing excess calories and unhealthy trans fatty acids, acrylamide, lipid oxidation and degradation compounds [72, 73]. In addition, the consumption strategy also plays a role. Chilled potatoes compared to boiled potato, and co-consumption of
- food such as broccoli compared to potato served alone, would positively impact glycemic 515 response and improve glucose homeostasis [74, 75]. By contrast, high-fat toppings such as butter, cheese, and bacon bits, can substantially add excess calories to potato diets, resulting in increased chance of weight gain and diabetes onset.

520

From the perspective of public health practitioners, we suggest that instead of simply restricting the intake servings of potatoes, health policymakers should take steps to synthesize the lines of evidence and consensus from multiple disciplines (including nutrition epidemiology and food science), and make elaborate as well as targeted recommendations on the wise consumption of potato foods for the general public and those at high risk, so as to

optimize the nutritional status of the whole populations and abate the burden of hyperglycemiaand other metabolic diseases.

5. Conclusion

In summary, the present meta-analysis of observational studies shows that higher intake of potato foods (especially fried potatoes/French fries) in the West is associated with a higher risk

- of T2D and GDM in a dose-response manner. Our findings indicate that potatoes, despite their plant origin, may not confer the same health benefits as other vegetables or healthful sources of carbohydrates, such as whole grains [17]. More well-designed prospective studies with long follow-up duration are needed to further elucidate this association in other populations, as well as the role of different cooking or preparing methods in the health effects of potato intake on glucometabolic health.
 - **Author Contributions**: LM and FG participated in project conception and development of research methods; LM obtained funding and provided oversight; FG and QZ did literature review and data extraction; FG and HJ performed the analyses; FG and LWT interpreted the
- 540 results; FG and QZ drafted the manuscript; all authors contributed to critical revision of the manuscript.

Conflict of interest: The authors declare no conflicts of interest.

545 **Funding:** This work was supported by the National Natural Science Foundation of China (NSFC-81473059); New-star Plan of Science and Technology of Shaanxi Province (2015LJXX-07); the China Postdoctoral Science Special Foundation (2015T81036); the Fundamental Research Funds for the Central Universities (qngz2016004); and the Nutrition research Foundation fund of Chinese nutrition society-DSM Special Research Foundation 550 (CNS-DSM 2016-041).

Appendix A. Supplementary data: Supplementary data related to this article can be found at XX.

555 **References**

560

580

1. WHO. World Health Organization (WHO) Global Report on Diabetes [Internet], 2016. Available from https://www.who.int/diabetes/global-report/en/. Accessed 20 March 2020.

2. International Diabetes Federation. IDF Diabetes Atlas, 9th edn. Brussels, Belgium: International Diabetes Federation, 2019. Available from https://www.diabetesatlas.org. Accessed 20 March 2020.

3. Association AD. 2. Classification and diagnosis of diabetes: standards of medical care in diabetes-2019. Diabetes Care 2019;42:S13-S28.

4. McIntyre HD, Catalano P, Zhang C, Desoye G, Mathiesen ER, Damm P. Gestational diabetes mellitus. Nat Rev Dis Primers 2019;5:1-19.

565 5. Robitaille J, Grant AM. The genetics of gestational diabetes mellitus: evidence for relationship with type 2 diabetes mellitus. Genet Med 2008;10:240-250.

6. Dall TM, Yang W, Halder P, et al. The economic burden of elevated blood glucose levels in 2012: diagnosed and undiagnosed diabetes, gestational diabetes mellitus, and prediabetes. Diabetes Care 2014;37:3172-3179.

570 7. Ley SH, Hamdy O, Mohan V, Hu FB. Prevention and management of type 2 diabetes: dietary components and nutritional strategies. Lancet 2014;383:1999-2007.

8. Mijatovic-Vukas J, Capling L, Cheng S, et al. Associations of diet and physical activity with risk for gestational diabetes mellitus: a systematic review and meta-analysis. Nutrients 2018;10:698.

575 9. Food and Agriculture Organization of the United Nations. The potato-international year of the potato, 2008. Available from www.fao.org/potato-2008/en/potato/index.html. Accessed 20 March 2020

10. US Department of Health and Human Services, US Department of Agriculture. 2015-2020 Dietary Guidelines for Americans. 8th edition. 2015. Available from https://health.gov/our-work/food-nutrition/2015-2020-dietary-guidelines/guidelines/. Accessed 20 March 2020.

11. Mcguire S. Institute of Medicine. Review of WIC food packages: An evaluation of white potatoes in the cash value voucher: letter report. Washington (DC): The National Academies Press, 2015. Adv Nutr 2015;6: 863-864.

12. King JC, Slavin JL. White potatoes, human health, and dietary guidance. Adv Nutr 2013,4:393S-401S.

13. McGill CR, Kurilich AC, Davignon J. The role of potatoes and potato components in cardiometabolic health: a review. Ann Med 2013; 45:467-473.

14. Atkinson FS, Foster-Powell K, Brand-Miller JC. International tables of glycemic index and glycemic load values: 2008. Diabetes Care 2008;31:2281-2283.

590 15. Livesey G, Taylor R, Livesey H, Liu S: Is there a dose-response relation of dietary glycemic load to risk of type 2 diabetes? Meta-analysis of prospective cohort studies. Am J Clin Nutr 2013;97:584-596. 16. Zhang C, Liu S, Solomon CG, Hu FB. Dietary fiber intake, dietary glycemic load, and the risk for gestational diabetes mellitus. Diabetes Care 2006;29:2223-2230.

595 17.Muraki I, Rimm EB, Willett WC, Manson JE, Hu FB, Sun Q. Potato consumption and risk of type 2 diabetes: results from three prospective cohort studies. Diabetes Care 2016;39:376-384.

18. Hodge AM, English DR, O'Dea K, Giles GG. Glycemic index and dietary fiber and the risk of type 2 diabetes. Diabetes Care 2004;27:2701-2706.

600 19. Bao W, Tobias DK, Hu FB, Chavarro JE, Zhang C. Pre-pregnancy potato consumption and risk of gestational diabetes mellitus: prospective cohort study. BMJ 2016;352:h6898.

20. Goshtasebi A, Hosseinpour-Niazi S, Mirmiran P, Lamyian M, Banaem LM, Azizi F. Prepregnancy consumption of starchy vegetables and legumes and risk of gestational diabetes mellitus among Tehranian women. Diabetes Res Clin Pract 2018;139:131-138.

605 21. Bidel Z, Teymoori F, Davari SJ, Nazarzadeh M. Potato consumption and risk of type 2 diabetes: A dose-response meta-analysis of cohort studies. Clin Nutr ESPEN 2018; 27:86-91.

22. Montonen J, Järvinen R, Heliövaara M, Reunanen A, Aromaa A, Knekt P. Food consumption and the incidence of type II diabetes mellitus. Eur J Clin Nutr 2005;59:441-448.

23. Schwingshackl L, Hoffmann G, Lampousi A-M, et al. Food groups and risk of type 2
diabetes mellitus: a systematic review and meta-analysis of prospective studies. Eur J
Epidemiol 2017;32:363-375.

24. Wells GA, Tugwell P, O'Connell D, et al. The Newcastle-Ottawa Scale (NOS) for assessing the quality of nonrandomized studies in meta-analyses. Available from http://www.ohri.ca/programs/clinical_epidemiology/oxford.asp. Accessed 20 March 2020.

615 25. Goody J, Goody JR. Food and Love: A cultural history of East and West. Verso; 1998.

26. Furrer AN, Chegeni M, Ferruzzi MG. Impact of potato processing on nutrients, phytochemicals, and human health. Crit Rev Food Sci Nutr 2018;58:146-168.

27. Berlin JA, Longnecker MP, Greenland S. Meta-analysis of epidemiologic dose-response data. Epidemiology 1993:218-228.

620 28. Orsini N, Li R, Wolk A, Khudyakov P, Spiegelman D. Meta-analysis for linear and nonlinear dose-response relations: examples, an evaluation of approximations, and software. Am J Epidemiol 2012;175:66-73.

29. Von Ruesten A, Feller S, Bergmann M, Boeing H. Diet and risk of chronic diseases: results from the first 8 years of follow-up in the EPIC-Potsdam study. Eur J Clin Nutr 2013;67:412-419.

625

30. Liu Q, Cook NR, Bergström A, Hsieh C-C. A two-stage hierarchical regression model for meta-analysis of epidemiologic nonlinear dose-response data. Comput Stat Data An 2009;53:4157-4167.

31. Desquilbet L, Mariotti F. Dose-response analyses using restricted cubic spline functions
in public health research. Stat Med 2010;29:1037-1057.

32. Villegas R, Liu S, Gao YT, Yang G, Li H, Zheng W, Shu XO. Prospective study of dietary carbohydrates, glycemic index, glycemic load, and incidence of type 2 diabetes mellitus in middle-aged Chinese women. Ann Intern Med 2007;167:2310-2316.

33. Liu S, Serdula M, Janket SJ, Cook NR, Sesso HD, Willett WC, Manson JE, Buring JE. A
prospective study of fruit and vegetable intake and the risk of type 2 diabetes in women.
Diabetes Care 2004;27:2993-2996.

34. Farhadnejad H, Teymoori F, Asghari G, Mirmiran P, Azizi F. The association of potato intake with risk for incident type 2 diabetes in adults. Can J Diabetes 2018;42:613-618.

35. Midhet FM, Al-Mohaimeed AA, Sharaf FK. Lifestyle related risk factors of type 2
diabetes mellitus in Saudi Arabia. Saudi Med J 2010;31:768-774.

36. Zhao Y, Song C, Ma X, Ma X, Wang Q, Ji H, Guo F, Qin G. Synergistic effect of family history of diabetes and dietary habits on the risk of type 2 diabetes in Central China. Int J Endocrinol 2017;2017:9707284.

37. Han T, Tian S, Wang L, Liang X, Cui H, Du S, Na G, Na L, Sun C. Dietary information
improves model performance and predictive ability of a noninvasive type 2 diabetes risk
model. PLoS One 2016;11:e0166206.

38. Khosravi-Boroujeni H, Mohammadifard N, Sarrafzadegan N, Sajjadi F, Maghroun M, Khosravi A, Alikhasi H, Rafieian M, Azadbakht L. Potato consumption and cardiovascular disease risk factors among Iranian population. Int J Food Sci Nutr 2012;63:913-920.

650 39. Williams DE, Wareham NJ, Cox BD, Byrne CD, Hales CN, Day NE. Frequent salad vegetable consumption is associated with a reduction in the risk of diabetes mellitus. J Clin Epidemiol 1999;52:329-335.

655

40. Lamyian M, Hosseinpour-Niazi S, Mirmiran P, Moghaddam Banaem L, Goshtasebi A, Azizi F. Pre-pregnancy fast food consumption is associated with gestational diabetes mellitus among Tehranian women. Nutrients 2017;9:216.

41. Tryggvadottir E, Medek H, Birgisdottir B, Geirsson R, Gunnarsdottir I. Association between healthy maternal dietary pattern and risk for gestational diabetes mellitus. Eur J Clin Nutr 2016;70:237-242.

42. Osorio-Yáñez C, Gelaye B, Qiu C, Bao W, Cardenas A, Enquobahrie DA, Williams MA.
Maternal intake of fried foods and risk of gestational diabetes mellitus. Ann Epidemiol 2017;27:384-390.

43. Wang L, Wang X, Xia YX, Hui LI. Study on the risk of gestational diabetes mellitus and consumption fruits and vegetables during mid-pregnancy. Acta Nutrimenta Sin 2015;37(6): 540-543.

665 44. Zhang Y, Dingyun Y, Nanjia L, et al. Potatoes consumption and risk of type 2 diabetes: A meta-analysis. Iran J Public Health 2018;47:1627-1635.

45. Plows JF, Stanley JL, Baker PN, Reynolds CM, Vickers MH. The pathophysiology of gestational diabetes mellitus. Int J Mol Sci 2018;19:3342.

46. Donazar-Ezcurra M, Lopez-del Burgo C, Martinez-Gonzalez MA, Basterra-Gortari FJ, de Irala J, Bes-Rastrollo M. Pre-pregnancy adherences to empirically derived dietary patterns and gestational diabetes risk in a Mediterranean cohort: The Seguimiento Universidad de Navarra (SUN) project. Br J Nutr 2017;118:715-721.

47. Sedaghat F, Akhoondan M, Ehteshami M, et al. Maternal dietary patterns and gestational diabetes risk: a case-control study. J Diabetes Res 2017;2017:5173926.

48. Kwon SC, Wyatt LC, Kranick JA, Islam NS, Devia C, Horowitz C, Trinh-Shevrin C. Physical activity, fruit and vegetable intake, and health-related quality of life among older Chinese, Hispanics, and Blacks in New York City. Am J Public Health 2015;105:S544-S552.

49. U.S. Department of Agriculture, Economic Research Service (USDA, ERS), Vegetables and Pulses Yearbook Tables, 2020. Available from https://www.ers.usda.gov/topics/crops/vegetables-pulses/market-outlook/. Accessed 20 September 2020.

50. Ma G. Food, eating behavior, and culture in Chinese society. J Ethn Foods 2015;2:195-199.

51. Johnston E, Petersen K, Kris-Etherton P. Daily intake of non-fried potato does not affect markers of glycaemia and is associated with better diet quality compared with refined grains:
a randomised, crossover study in healthy adults. Br J Nutr 2020;123:1032-1042.

52. Tian J, Chen J, Ye X, Chen S: Health benefits of the potato affected by domestic cooking: A review. Food Chem 2016;202:165-175.

53. Bhupathiraju SN, Tobias DK, Malik VS, et al. Glycemic index, glycemic load, and risk of type 2 diabetes: results from 3 large US cohorts and an updated meta-analysis. Am J Clin Nutr 2014;100:218-232.

54. Riccardi G, Rivellese AA, Giacco R. Role of glycemic index and glycemic load in the healthy state, in prediabetes, and in diabetes. Am J Clin Nutr 2008;87:269S-274S.

55. Ludwig DS. The glycemic index: physiological mechanisms relating to obesity, diabetes, and cardiovascular disease. JAMA 2002;287:2414-2423.

695 56. Baz B, Riveline J-P, Gautier J-F. Gestational diabetes mellitus: definition, aetiological and clinical aspects. Eur J Endocrinol 2016; 174:R43-51.

57. Filardi T, Panimolle F, Crescioli C, Lenzi A, Morano S. Gestational diabetes mellitus: the impact of carbohydrate quality in diet. Nutrients 2019;11:1549.

58. Hodgson K, Govan B, Ketheesan N, Morris J. Dietary composition of carbohydrates contributes to the development of experimental type 2 diabetes. Endocrine 2013;43:447-451.

705

59. Cusi K. The role of adipose tissue and lipotoxicity in the pathogenesis of type 2 diabetes. Curr Diab Rep 2010;10:306-315.

60. Hadayat N, De Oliveira LM, Da Silva E, Han L, Hussain M, Liu X, Ma LQ. Assessment of trace metals in five most-consumed vegetables in the US: Conventional vs. organic. Environmental Pollution 2018;243:292-300.

61. Khan AR, Awan FR. Metals in the pathogenesis of type 2 diabetes. J Diabetes & Metab Disord 2014;13:16.

62. Soomro MH, Baiz N, Huel G, et al. Exposure to heavy metals during pregnancy related to gestational diabetes mellitus in diabetes-free mothers. Sci Total Environ 2019;656:870-876.

710 63. Mozaffarian D, Hao T, Rimm EB, Willett WC, Hu FB. Changes in diet and lifestyle and long-term weight gain in women and men. N Engl J Med 2011;364:2392-2404.

64. Wang J, Luben R, Khaw K-T, Bingham S, Wareham NJ, Forouhi NG. Dietary energy density predicts the risk of incident type 2 diabetes: the European Prospective Investigation of Cancer (EPIC)-Norfolk Study. Diabetes Care 2008;31:2120-2125.

715 65. Gibson KS, Waters TP, Catalano PM. Maternal weight gain in women who develop gestational diabetes mellitus. Obstet Gynecol 2012;119:560-565.

66. Richiardi L, Bellocco R, Zugna D. Mediation analysis in epidemiology: methods, interpretation and bias. Int J Epidemiol 2013;42:1511-1519.

67. Hernández-Díaz S, Schisterman EF, Hernán MA. The birth weight "paradox" uncovered?
720 Am J Epidemiol 2006;164:1115-1120.

68. US Department of Agriculture, Agricultural Research Service. 2016. Nutrient Data Laboratory. USDA National Nutrient Database for Standard Reference, Release 28 (Slightly revised). Version Current: May 2016. Available from http://www.ars.usda.gov/nea/bhnrc/mafcl. Accessed 20 March 2020.

69. Wang Q, Imamura F, Ma W, et al. Circulating and dietary trans fatty acids and incident type 2 diabetes in older adults: the Cardiovascular Health Study. Diabetes Care 2015;38:1099-1107.

730

70. Chiou A, Kalogeropoulos N, Salta FN, Efstathiou P, Andrikopoulos NK.Pan-frying of French fries in three different edible oils enriched with olive leaf extract: Oxidative stability and fate of microconstituents. LWT 2009;42:1090-1097.

71. Visvanathan R, Jayathilake C, Chaminda Jayawardana B, Liyanage R. Health-beneficial properties of potato and compounds of interest. J Sci Food Agric 2016;96:4850-4860.

72. Thürer A, Granvogl M. Generation of desired aroma-active as well as undesired toxicologically relevant compounds during deep-frying of potatoes with different edible vegetable fats and oils. J Agric Food Chem 2016;64:9107-9115.

73. Naruszewicz M, Zapolska-Downar D, Kośmider A, Nowicka G, Kozłowska-Wojciechowska M, Vikström AS, Törnqvist M. Chronic intake of potato chips in humans increases the production of reactive oxygen radicals by leukocytes and increases plasma C-reactive protein: a pilot study. Am J Clin Nutr 2009;89:773-777.

740 74. Patterson MA, Fong JN, Maiya M, Kung S, Sarkissian A, Nashef N, Wang W. Chilled potatoes decrease postprandial glucose, insulin, and glucose-dependent insulinotropic peptide compared to boiled potatoes in females with elevated fasting glucose and insulin. Nutrients 2019;11:2066.

75. Ballance S, Knutsen SH, Fosvold ØW, Wickham M, Trenado CDT, Monro J. Glyceamic
 and insulinaemic response to mashed potato alone, or with broccoli, broccoli fibre or cellulose
 in healthy adults. Eur J Nutr 2018;57:199-207.

Subgroup	No. study	Risk estimate	<i>P</i> -value	
	populations	(95% CI)	Heterogeneity	Meta-regression
Overall	13	1.10 (0.94, 1.30)	< 0.001	NA
Study design				
Cohort	8	1.14 (0.98, 1.32)	0.01	0.98
Case-control/cross-sectional	5	1.10 (0.82, 1.47)	< 0.001	
Region ^a				
West	9	1.19 (1.06, 1.34)	0.09	0.22
East	5	0.94 (0.71, 1.25)	< 0.001	
Gender				
Female	3	1.20 (1.00, 1.44)	0.09	
Male	1	1.38 (1.07, 1.78)	NA	0.49
Female & Male	9	1.03 (0.85, 1.26)	< 0.001	
BMI on average				
$<25 kg/m^2$	4	1.34 (1.18, 1.53)	0.77	0.15
$\geq 25 \text{kg/m}^2$	6	0.97 (0.71, 1.34)	< 0.001	
No. of cases				
<1,000	6	1.15 (0.84, 1.56)	0.003	0.70
≥1,000	6	1.04 (0.85, 1.28)	< 0.001	
Adjusted for dietary factors				
Yes	8	1.16 (0.94, 1.44)	< 0.001	0.59
No	5	1.04 (0.75, 1.42)	< 0.001	
Study quality ^b				
Moderate	2	1.42 (0.67, 2.99)	0.01	0.47
High	11	1.08 (0.90, 1.28)	< 0.001	
Follow-up duration ^c				
<10 years	4	0.95 (0.79, 1.15)	0.09	0.02
≥10 years	4	1.34 (1.19, 1.52)	0.92	

Table 1 Association between potato intake and risk of T2D by subgroups

BMI, body mass index; CI, confidence interval; NA, not applicable; T2D, type 2 diabetes.

^a West region included countries such as Finland, the United States, Australia, Germany, and United Kingdom; East region included countries such as China, Iran, and Saudi Arabia.

^b Study quality was assessed based on Newcastle-Ottawa Scale.

750

^c Stratified analysis by follow-up duration was conducted for cohort studies only.

Subgroup	No. study populations	Relative risk (95% CI)	<i>P</i> -value	
			Heterogeneity	Meta-regression
Overall ^a	5	1.10 (0.90, 1.34)	0.01	NA
Region ^b				
West	3	1.19 (0.89, 1.58)	0.02	0.82
East	2	0.84 (0.41, 1.72)	0.03	
Maternal age				
<30 years	3	1.01 (0.83, 1.23)	0.08	0.17
≥30 years	2	1.41 (1.12, 1.79)	0.34	
Pre-pregnancy BMI on average				
$<25 kg/m^2$	3	1.25 (1.08, 1.46)	0.27	0.20
$\geq 25 kg/m^2$	2	0.81 (0.45, 1.46)	0.05	
Incidence rate				
<8%	3	1.03 (0.60, 1.79)	0.01	0.98
≥8%	2	1.03 (0.97 1.09)	0.26	
Timing of diet assessment				
Pre-pregnancy	2	0.95 (0.36, 2.52)	0.003	0.91
Peri- or during-pregnancy	3	1.03 (0.98, 1.09)	0.50	
Adjusted for parity				
Yes	2	1.21 (0.83, 1.76)	0.006	0.50
No	3	0.96 (0.65, 1.43)	0.08	

Table 2 Association between potato intake and risk of GDM by subgroups

755 BMI, body mass index; CI, confidence interval; NA, not applicable; GDM, gestational diabetes mellitus.

^a As the study of Goshtasebi et al. (2018) analyzed the same population with that of Lamyian et al. (2017) but focused on differently prepared potato foods, we selected the former one to be pooled in the overall analysis.
 ^b West region included countries such as the United States and Iceland; East region included countries such as China and Iran.